

Test Results Report

URL: <https://www.revy.ai/> • Test ID: test-8670778721 • Duration: 101.5s

FAILED

Test Summary

Total Steps: 5

Passed: 3

Failed: 2

Success Rate: 60%

60%

Visual Verification Results:

Visually Verified: 4
Visually Passed: 2
Visually Failed: 2
Visual Success Rate: 50%



Test Steps

Total: 4 | Passed: 3 | Failed: 1 | Success Rate: 75%

1. Click on the "Book a Demo" button - Success

LLM Decision Details:

- Action: verify
- Confidence: 100%
- Reasoning:

The action to click on the 'Book a Demo' button was successfully executed, and the current page state reflects a new page titled 'Book a Demo | Landseer Enga | Cal.com' with a URL indicating a booking page. This suggests that the click action led to the intended page, completing the step. Therefore, I am confident that the step is complete.

• Target Element:

Tag: button

ID: radix-«r2l»

Classes: focus:ring-brand-default, data-[state=checked]:bg-brand-default, dark:data-[state=checked]:bg-brand-emphasis, data-[state=unchecked]:bg-emphasis, peer, inline-flex, shrink-0, cursor-pointer, items-center, rounded-full, border-2, border-transparent, shadow-inner, transition-colors, focus-visible:outline-none, focus-visible:ring-2, focus-visible:ring-offset-2, disabled:cursor-not-allowed, disabled:opacity-50, h-6, w-11

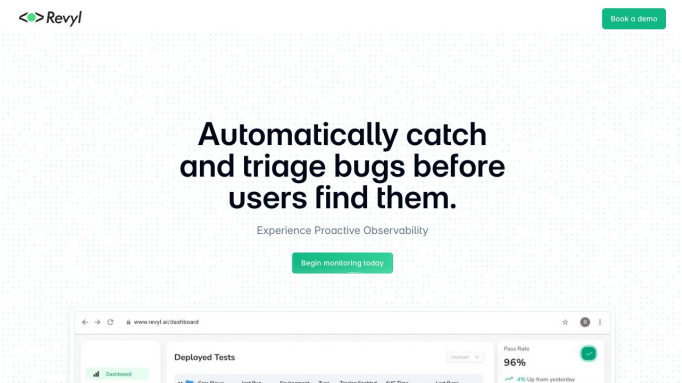
Vision API Analysis:

- Result: PASSED
- Confidence: 95%
- Visual Analysis:

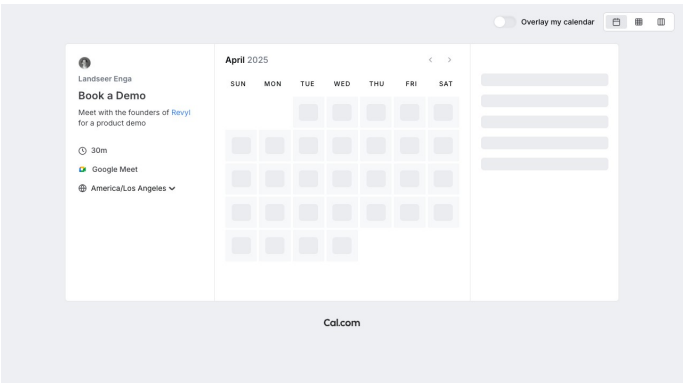
The before screenshot shows a webpage with a 'Book a Demo' button. In the after screenshot, the page has changed to a scheduling interface with options to book a demo, including a calendar and meeting details. This indicates that clicking the 'Book a Demo' button successfully navigated to the demo booking page. There are no error messages visible, and the presence of the scheduling interface suggests the action was completed successfully.

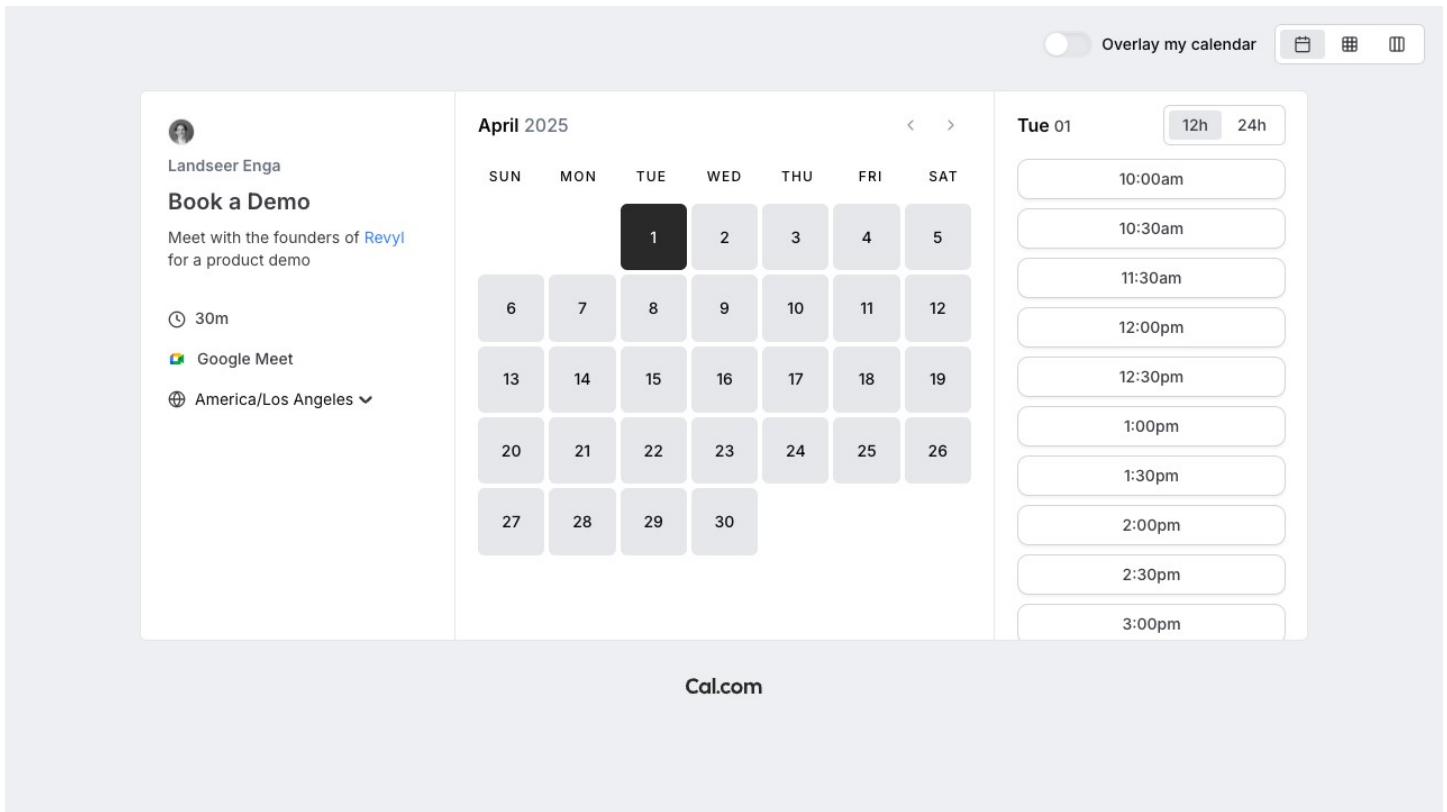
• Before & After Screenshots:

Before



After





2. Select a date from the calendar - Success



LLM Decision Details:

- Action: verify
- Confidence: 100%
- Reasoning:

The current test step 'Select a date from the calendar' has been completed by clicking on the button with text '1', which corresponds to selecting the date April 1, 2025. The URL also reflects this date selection with '?date=2025-04-01'. Therefore, I am confident that the step is complete.
- Target Element:

Tag: button
ID: radix-«r2|»
Classes: focus:ring-brand-default, data-[state=checked]:bg-brand-default, dark:data-[state=checked]:bg-brand-emphasis, data-[state=unchecked]:bg-emphasis, peer, inline-flex, shrink-0, cursor-pointer, items-center, rounded-full, border-2, border-transparent, shadow-inner, transition-colors, focus-visible:outline-none, focus-visible:ring-2, focus-visible:ring-offset-2, disabled:cursor-not-allowed, disabled:opacity-50, h-6, w-11

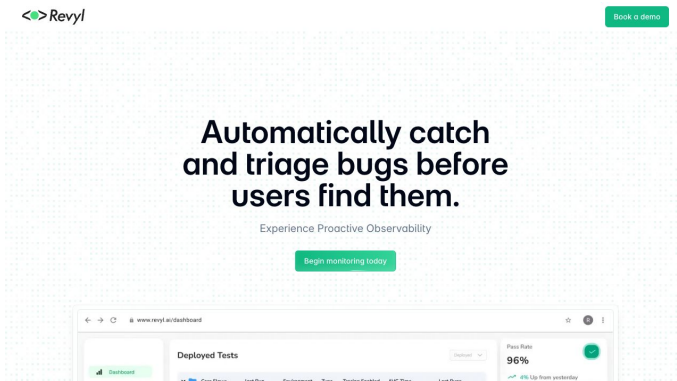
Vision API Analysis:

- Result: FAILED
- Confidence: 90%
- Visual Analysis:

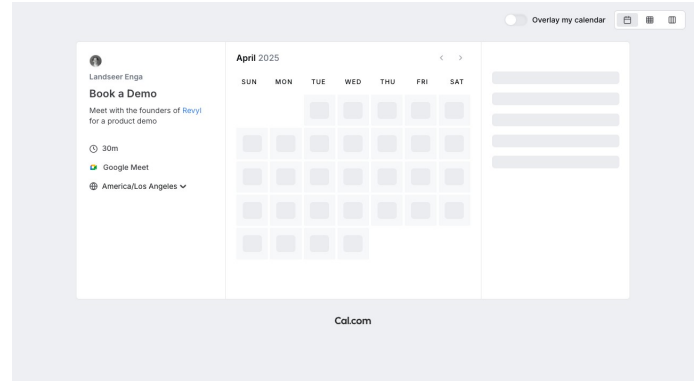
Upon analyzing the before and after screenshots, there are no visible changes indicating that a date selection was successfully completed. The date '1' is highlighted in both images, suggesting it was already selected before the action was attempted. There are no changes in the time slots or any new indicators of a successful selection, such as a confirmation message or a change in the highlighted date. Additionally, there are no error messages or progress indicators present. Therefore, it appears that the action to select a date was not successfully executed.

• Before & After Screenshots:

Before

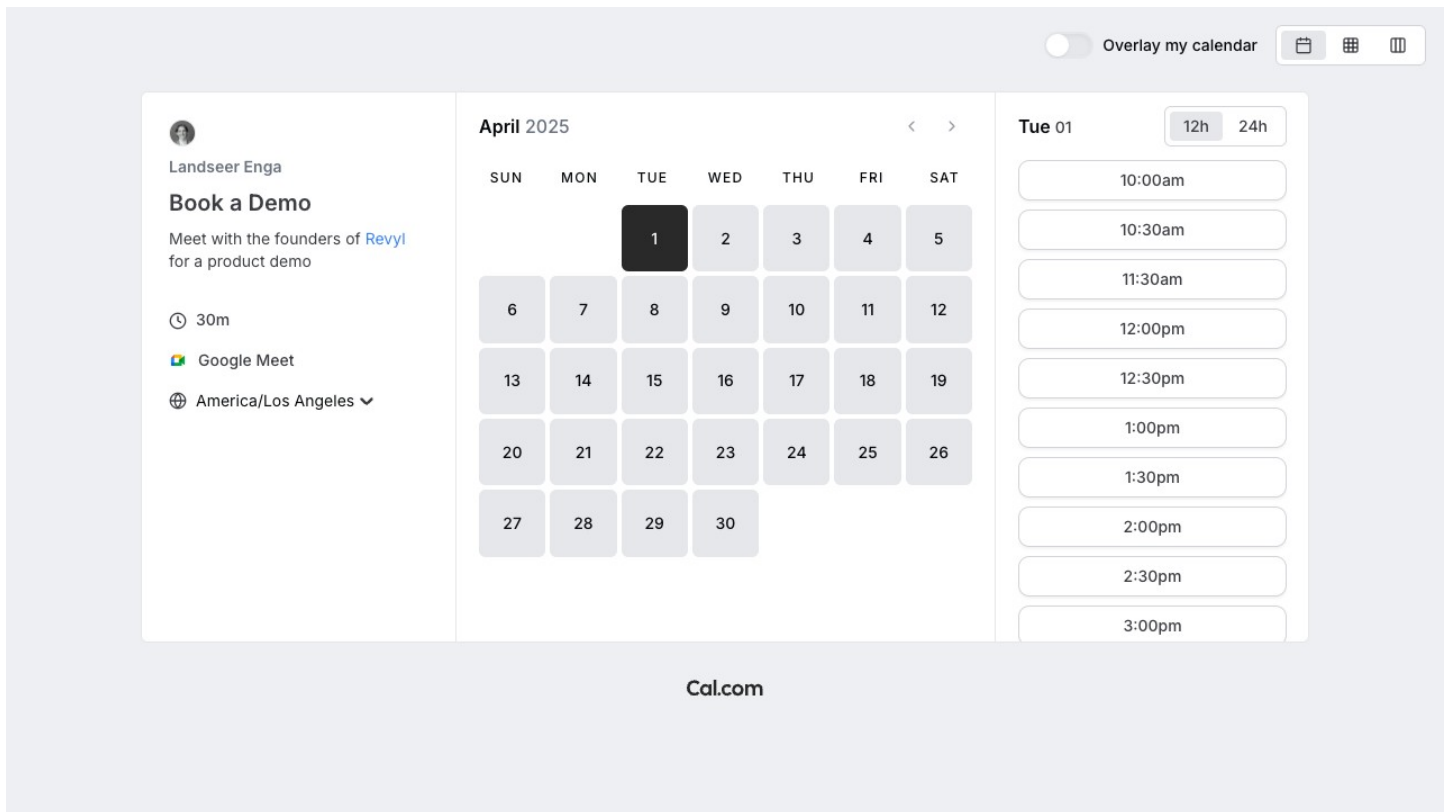


After



Error:

Upon analyzing the before and after screenshots, there are no visible changes indicating that a date selection was successfully completed. The date '1' is highlighted in both images, suggesting it was already selected before the action was attempted. There are no changes in the time slots or any new indicators of a successful selection, such as a confirmation message or a change in the highlighted date. Additionally, there are no error messages or progress indicators present. Therefore, it appears that the action to select a date was not successfully executed.



3. Select a time from the calendar - Success

LLM Decision Details:

- Action: verify
- Confidence: 100%
- Reasoning:

The action to select a time from the calendar was successfully completed by clicking on the button with text '10:00am'. The current page state indicates that the time selection has been made, as there are no further time selection elements or actions required. Therefore, I am confident that the step 'Select a time from the calendar' is complete.

Classes: focus:ring-brand-default, data-[state=checked]:bg-brand-default, dark:data-[state=checked]:bg-brand-emphasis, data-[state=unchecked]:bg-emphasis, peer, inline-flex, shrink-0, cursor-pointer, items-center, rounded-full, border-2, border-transparent, shadow-inner, transition-colors, focus-visible:outline-none, focus-visible:ring-2, focus-visible:ring-offset-2, disabled:cursor-not-allowed, disabled:opacity-50, h-6, w-11

The image shows a screenshot of the Cal.com web application. On the left, a sidebar displays the user's profile 'Landsmeer Enga' and a 'Book a Demo' event. Below this, there are links for '30m' and 'Google Meet', and a location 'America/Los Angeles'. The main area shows a calendar for April 2025. The calendar grid has columns for the days of the week (SUN to SAT) and rows for the weeks. A 'Book a Demo' event is visible on April 1st. The right sidebar contains a list of events, each represented by a horizontal bar. At the bottom center, the text 'Cal.com' is displayed.

4. Fill out the contact form with random information(name: Sanchit Monga, email: sanchitmonga22@gmail.com)

LLM Decision Details:

- Action: type
- Confidence: 90%
- Value: 5858314795
- Reasoning:

The next step in completing the contact form is to fill in the phone number field. Element 8 is likely the input field for the phone number based on its position and characteristics. After entering the phone number, I will proceed to fill in the company field.

- Target Element:

Tag: input

ID: «r3t»

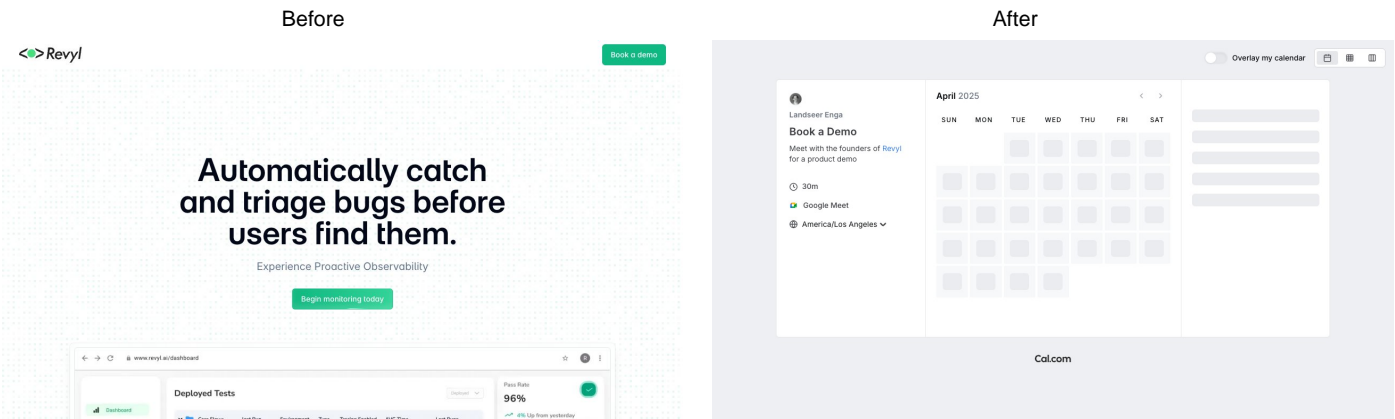
Classes: rounded-[10px], border, font-normal, bg-default, border-default, text-default, placeholder:text-muted, hover:border-emphasis, focus:ring-0, focus:shadow-outline-gray-focused, shadow-outline-gray-rested, transition, h-8, px-3, py-2, text-sm, w-full, disabled:bg-subtle, disabled:hover:border-subtle, disabled:cursor-not-allowed

Vision API Analysis:

- Result: FAILED
- Confidence: 90%
- Visual Analysis:

The before and after screenshots show that the 'Your name' field changed from 'Sanchit Monga' to '5858314795', which is the phone number. This indicates that the form was not filled out correctly according to the specified action. Additionally, there is no visible confirmation message or change in page content indicating successful submission. The 'Confirm' button remains visible, suggesting the form has not been submitted. Therefore, the action was not successfully completed.

- Before & After Screenshots:



Error:

The before and after screenshots show that the 'Your name' field changed from 'Sanchit Monga' to '5858314795', which is the phone number. This indicates that the form was not filled out correctly according to the specified action. Additionally, there is no visible confirmation message or change in page content indicating successful submission. The 'Confirm' button remains visible, suggesting the form has not been submitted. Therefore, the action was not successfully completed.



Landseer Enga

Book a Demo

Meet with the founders of [Revyi](#) for a product demo

 Tuesday, April 1, 2025
10:00 – 10:30 am

 30m

 Google Meet

 America/Los_Angeles

Your name *

5858314795

Work email address *

sanchitmonga22@gmail.com

Additional notes

Please share anything that will help prepare for our meeting.

 Add guests

By proceeding, you agree to our [Terms](#) and [Privacy Policy](#).

[Back](#)

[Confirm](#)

Cal.com

Standard Test Steps

1. page_navigation - Success



[Book a demo](#)

**Automatically catch
and triage bugs before
users find them.**

Experience Proactive Observability

[Begin monitoring today](#)