

# Credit Card Transaction Detail

Week\_Start\_Date

All

Q1

Q2

Q3

Q4

Revenue

55M

Total Intrest

45M

Amount

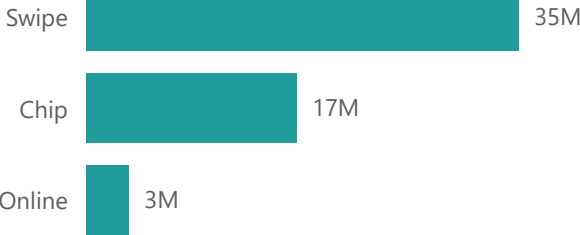
7.84M

Count

656K

Card_Category	Sum of Revenue	Sum of Interest_Earned	Sum of Total_Trans_Amt
Blue	4,61,39,397.74	64,95,887.74	36957875
Gold	24,54,072.16	3,73,784.16	2024078
Platinum	11,35,608.05	1,61,629.05	953314
Silver	55,86,332.28	8,12,081.28	4586746
Total	5,53,15,410.23	78,43,382.23	44522013

Sum of Revenue by Use\_Chip



Sum of Revenue

Platinum

Gold

Silver

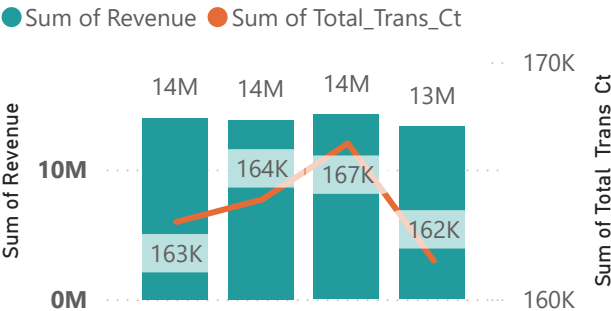
Blue

high

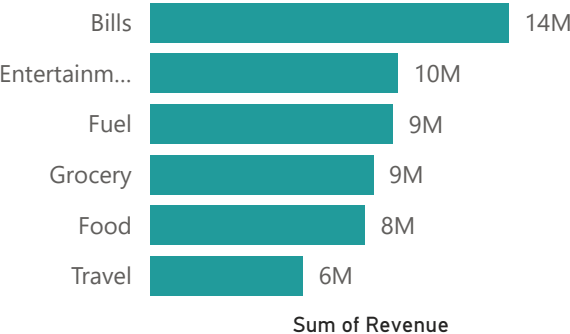
low

med

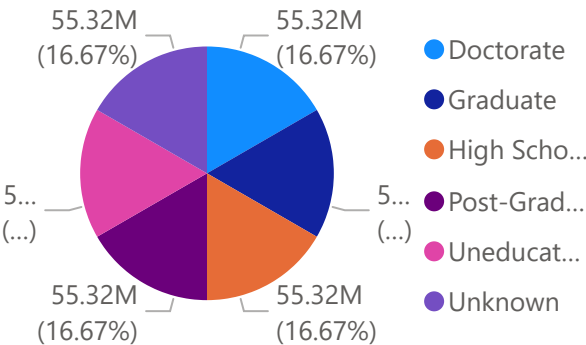
Sum of Revenue and Sum of Total\_Trans\_Ct by Qtr



Sum of Revenue by Exp\_Type



Sum of Revenue by Education\_Level



Sum of Revenue by Card\_Category

