



Address Lorong Cempa
(Off Jalan Telaga Air)
12200 Butterworth, Malaysia

Phone +604 332 2000

Fax +604 331 2000

Email info@degardenhotel.com.my

Web www.degardenhotel.com.my

Distance From Airport 30km

	Qty.
Total Rooms	123
Rooms for Disabled	1
Non-smoking rooms	-
	Qty.
Restaurant / Cafe	1
Lounge / Bar	

DE'GARDEN HOTEL

Welcome to a world of refined corporate luxury, De'Garden Hotel is a star rated hotel strategically located in the heartland area of Butterworth surrounded by lush greenery situated at Lorong Cempa off Jalan Telaga Air, Butterworth near a commercial center, Raja Uda famous local food stalls, Sunway Carnival Shopping Mall and tourist attractions such as Tow Boo Kong Temple, Penang Bird Park, St. Anne's Church and also River Cruise.

It is 5-10 minutes driving distance from Mak Mandin Industrial Area and Butterworth Bus & Ferry Terminal.

The hotel is easily accessible to the Prai Industrial Estate, Kulim Hi-Tech Park, several international class golf course as well as major interchanges of North-South Highway. Getting to Georgetown is only a 15 minutes' ride by Ferry with the scenic view of Penang and 45 minutes' drive to the airport via the scenic Penang Bridge.

MOTAC Star Rating












Unrated

LIST OF FACILITIES

Hot & Cold water dispenser machine
24 hours CCTV & Security Control System
Luggage room
Bell Service

Tour & travel desk, limousine and taxi service
Concierge Service
Wheel Chair (Upon Request)
Guest Internet Corner

Venue Dimension & Seating Capacity

FUNCTION ROOM / HALL	          										
	Dimension (m)	Area (sq m)	Height (m)	Booth 3m x 3m	Banquet	Boardroom	Classroom	Theatre	U-Shape	Hollow Square	Cocktail
Garden View 1 & 2	14.5 x 7.9	111	2.8	-	70	24	50	100	20	26	120
Garden View 3	10.8 x 8.1	88	2.8	-	50	24	50	70	20	22	80
Garden View 5	8.9 x 5.9	52	2.8	-	30	22	35	60	18	16	40
Garden View 6	8.9 x 5.4	48	2.8	-	20	22	35	60	18	16	30
Garden View 1, 2 & 3	25.1 x 7.9	195	2.8	-	150	48	100	230	48	50	200