

Company Attrition

Department

All

Attrition Gender

Male	Female
414	255

Total Employee

4410

Attrtrion

711

Attrtrion Rate

16.1%

Avg. Age of Emp

37

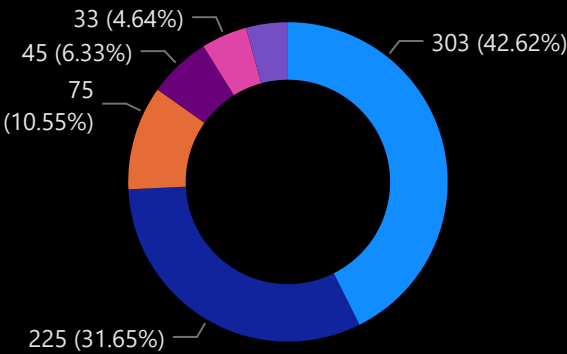
Avg. Salary

65K

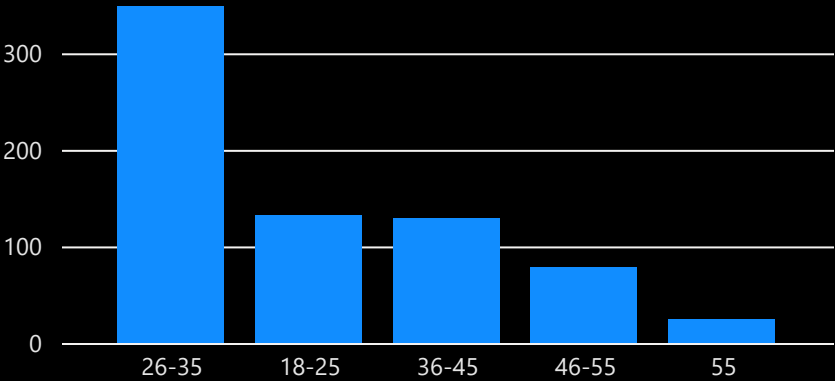
Avg. Year

7

Attrition by Education

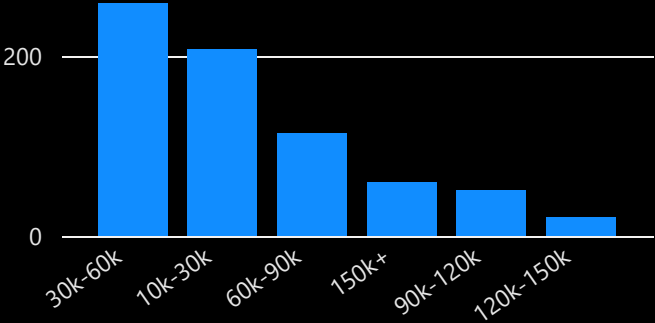


Attrition by Age

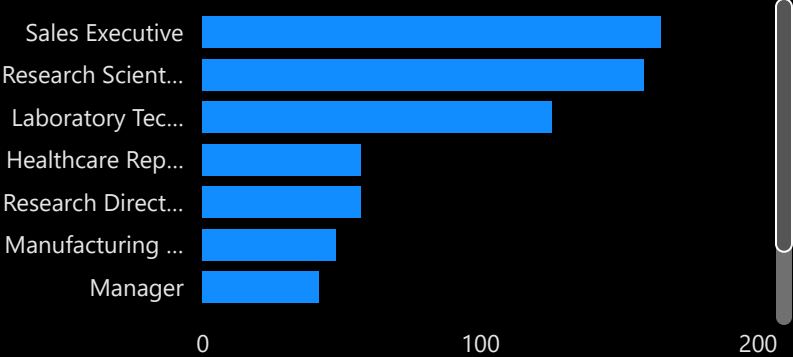


JobRole	1	2	3	4	NA	Total
Healthcare Representative	18	9	18	12	0	57
Human Resources	6	3	6	6	0	21
Laboratory Technician	36	36	36	18	0	126
Manager	11	3	15	12	1	42
Manufacturing Director	21	9	3	15	0	48
Research Director	18	3	27	9	0	57
Research Scientist	48	48	33	30	0	159
Sales Executive	27	24	72	42	0	165
Sales Representative	12	3	9	12	0	36
Total	197	138	219	156	1	711

Attrition by Salary



Attrition by JobRole



Attrition by Year

