

## **MCA Semester – III**

### **Front End Development Project**

<b>Name</b>	<b>M Sandeep Kumar</b>
<b>USN</b>	<b>222VMTR00936</b>
<b>Elective</b>	<b>Full Stack Development</b>
<b>Date of Submission</b>	<b>31-03-24</b>



## **Front End Development Project - Report**

Project Report submitted to Jain Online (Deemed-to-be University) as  
part of the course “Front End Development Project”

### **Master of Computer Applications**

*Submitted by*

**Sandeep Kumar**

USN

**(222VMTR00936)**

*Under the  
guidance of*

**Mr. Nikhil Karale**

**(Faculty-JAIN Online)**

## DECLARATION

I, *(Student Name)*, hereby declare that this Project Report has been prepared by me under the guidance of *Faculty name*. I declare that this Project is towards the partial fulfilment of the credit requirement for the course “Front End Development Project,” which is part of the Master of Computer Applications degree given by Jain University, Bengaluru. I declare that the work done by me towards this Project is original in nature and is my own contribution.

Place:

Bangalore, Karnataka

Date: 31-03-24

*Sandeep*

*USN: 222VMTR00936*

## CERTIFICATE

This is to certify that the Project report submitted by Mr. Sandeep Kumar bearing **(222VMTR00936)** on the title **“Front End Development Project”** is a record of project work done by him/ her during the academic year 2023-24 under my guidance and supervision in partial fulfillment of Master of Computer Applications.

Place: Bangalore, Karnataka,

Date: 31-03-24

*Faculty Guide*

*Mr. Nikhil Karale*

## ACKNOWLEDGEMENT

*I am writing to express my sincere gratitude to JAIN University for the invaluable support and contribution provided towards the successful accomplishment of my project titled “Front End Development Project” Your university's assistance played a significant role in enabling me to achieve the objectives outlined in my project.*

*The knowledge and experience gained during this research project have been immensely beneficial to my academic and professional growth. I am confident that the insights gleaned from this undertaking will continue to influence my future endeavours positively.*

**Once again, I extend my heartfelt thanks to JAIN University for its generous support and collaboration. I look forward to the possibility of future partnerships and collaborations that will contribute to the advancement of research and academia.**

*Thank you for your continued commitment to fostering academic excellence and innovation.*

**Warm regards,**

---

*Sandeep kumar*

*222VMTR00936*

## 1. EXECUTIVE SUMMARY

*The Title: **Front End Development Project***

*Summary:*

*The "**Front End Development Project**" is aimed at creating a user-friendly tour and travel booking website to facilitate seamless travel experiences worldwide. The purpose of the project is to simplify the process of travel planning and booking for users by providing a comprehensive platform where they can explore, select, and book tour packages tailored to their preferences.*

Overall, the "**Front End Development Project**" aims to revolutionize the way people plan and book their travel adventures by providing a convenient and efficient online platform that caters to their diverse needs and preferences. With its user-centric design and comprehensive range of services, the website strives to make travel accessible and enjoyable for everyone

## TABLE OF CONTENTS

Title	Page Nos.
Executive Summary	6
Introduction	8-10
Objectives	11-12
Project Description	13-14
Additional Features	15
Flowchart	16-18
Coding	19-20
Output	21-23
Validation	24
Conclusion	25-26
References	27

Welcome to the "**Front End Development Project**" a revolutionary tour and travel booking website designed to simplify the travel experience for individuals worldwide. In today's fast-paced world, travel has become an integral part of life, offering opportunities for exploration, relaxation, and cultural immersion. However, the process of planning and booking travel arrangements can often be overwhelming and time-consuming, deterring many from embarking on their dream adventures.

#### *High-Level Overview:*

The "**Front End Development Project**" aims to address these challenges by providing a user-friendly online platform where travellers can seamlessly plan, customize, and book their travel experiences with ease. Utilizing a combination of HTML, CSS, JavaScript, and Bootstrap, this project brings together cutting-edge web development technologies to create an intuitive and visually appealing interface.

At its core, the website offers a comprehensive selection of tour packages encompassing destinations from around the globe. Each tour package is meticulously curated to include a variety of services such as accommodation, transportation, guided tours, and activities, ensuring that every aspect of the traveller's journey is catered to.

#### *Key Features:*

1. **User-Friendly Interface:** The website offers an intuitive interface designed to enhance user experience and streamline the booking process.
2. **Tour Packages:** Users can browse through a variety of tour packages featuring destinations from around the world. Each tour package comprises multiple services such as accommodation, transportation, guided tours, and activities.
3. **Responsive Design:** The website is optimized for various devices and screen sizes, ensuring accessibility and functionality across desktops, laptops, tablets, and smartphones.
4. **24/7 Customer Support:** A dedicated customer support team is available round-the-clock to assist users with inquiries, booking modifications, and any other assistance they may require during their travel journey.
5. **Destination Information:** Each tour package includes detailed information about the destination, including attractions, local culture, cuisine, weather, and travel tips, helping users make informed decisions.



6. *Sustainable Travel Initiatives: The website promotes eco-friendly and sustainable travel practices by highlighting tour packages that support local*
7. *communities, minimize environmental impact, and promote cultural preservation.*

*Reasons for Choosing HTML, CSS, JavaScript, and Bootstrap:*

## **HTML (Hypertext Markup Language):**

*Foundation of Web Development: HTML serves as the backbone of web development, providing the structure and markup for creating web pages.*

*Semantic Structure: HTML offers semantic elements that enhance accessibility and search engine optimization (SEO), ensuring that the website is easily navigable and discoverable by users.*

*Compatibility: HTML is universally supported by web browsers, ensuring consistent rendering across different platforms and devices.*

## **CSS (Cascading Style Sheets):**

*Styling and Presentation: CSS is used to define the visual presentation and layout of web pages, including colors, fonts, spacing, and responsive design.*

*Modularization: CSS allows for modularization of stylesheets, facilitating easier maintenance and scalability of the project.*

*Cross-Browser Compatibility: CSS enables consistent styling across various web browsers, ensuring a uniform user experience for all visitors to the website.*

## **JavaScript:**

*Dynamic Functionality: JavaScript adds interactivity and dynamic behavior to web pages, enabling features such as form validation, animations, and real-time updates without the need for page reloads.*

*Client-Side Processing: JavaScript executes code directly within the user's browser, reducing server load and improving website performance.*

*Large Developer Community: JavaScript has a vast ecosystem of libraries, frameworks, and resources, making it highly versatile and well-suited for a wide range of web development projects.*

## **Bootstrap:**

*Responsive Design: Bootstrap provides a responsive grid system and pre-designed components that adapt seamlessly to different screen sizes and devices, ensuring a consistent user experience across desktops, tablets, and smartphones.*

*Rapid Development: Bootstrap offers ready-made CSS and JavaScript components, such as*

buttons, forms, and navigation bars, which can be easily customized and integrated into the project, reducing development time and effort.

**Mobile-First Approach:** Bootstrap follows a mobile-first approach, prioritizing the optimization of websites for mobile devices, which is essential in today's mobile-centric world.

**Community Support:** Bootstrap has a large and active community of developers, providing extensive documentation, tutorials, and support forums, making it easy to troubleshoot issues and find solutions.

By leveraging HTML, CSS, JavaScript, and Bootstrap, the **"Front End Development Project"** benefits from the robust features, flexibility, and community support offered by these programming languages and frameworks, ensuring the creation of a modern, user-friendly, and visually appealing tour and travel booking website.

In summary, the **"Front End Development Project"** represents a significant leap forward in the realm of online travel booking, empowering individuals to embark on their dream adventures with confidence and convenience. By leveraging the latest web development technologies and a user-centric approach, this project aims to make travel accessible and enjoyable for everyone, fostering a world where exploration knows no bounds.

## 2. Objectives

### *Specific Goals and Objectives of the "Front End Development Project":*

1. *Enhance Accessibility:*
  - *Goal: To make travel planning and booking accessible to everyone, regardless of their location, background, or technological proficiency.*
  - *Objective: Ensure that the website is designed with intuitive navigation, clear instructions, and support for multiple languages to accommodate a diverse global audience.*
2. *Streamline Booking Process:*
  - *Goal: To simplify the process of researching, customizing, and booking tour packages, minimizing the time and effort required by users.*
  - *Objective: Implement a user-friendly interface with intuitive design elements and seamless workflows, allowing users to easily browse, select, and customize tour packages according to their preferences.*
3. *Improve User Experience:*
  - *Goal: To provide a memorable and enjoyable user experience that encourages repeat usage and positive word-of-mouth recommendations.*
  - *Objective: Incorporate interactive features, such as real-time availability updates, destination guides, and reviews, to enhance engagement and assist users in making informed decisions about their travel plans.*
4. *Ensure Security and Reliability:*
  - *Goal: To instill trust and confidence in users by prioritizing the security and reliability of the booking platform and payment processing system.*
  - *Objective: Implement robust security measures, such as SSL encryption and secure payment gateways, to protect users' personal and financial information and ensure that transactions are processed securely and efficiently.*
5. *Optimize for Mobile Devices:*
  - *Goal: To cater to the increasing number of users accessing the website from mobile devices and provide a seamless experience across all screen sizes.*
  - *Objective: Utilize responsive design principles and Bootstrap framework to optimize the website's layout and functionality for desktops, tablets, and smartphones, ensuring consistent performance and usability across devices.*
6. *Foster Customer Satisfaction and Loyalty:*
  - *Goal: To exceed customer expectations and cultivate long-term relationships with users by delivering exceptional service and value.*
  - *Objective: Implement customer feedback mechanisms, loyalty programs, and personalized recommendations to enhance customer satisfaction, encourage repeat bookings, and foster brand loyalty.*
7. *Expand Geographic Reach:*
8. *Expand Geographic Reach:*

- *Goal: To broaden the reach of the website and attract travelers from diverse geographical regions and cultural backgrounds.*
- *Objective: Develop marketing strategies and partnerships to promote the website globally, increase visibility in target markets, and attract a diverse clientele seeking unique and enriching travel experiences.*

*By striving to achieve these specific goals and objectives, the "Front End Development Project" aims to revolutionize the way people plan and book their travel adventures, making it easier and more enjoyable for everyone to explore the world.*

### 3. Project Description

#### Overview:

*The "Front End Development Project" is a comprehensive tour and travel booking website aimed at simplifying the process of planning and booking travel experiences worldwide. The website is designed to cater to the needs of travelers by offering a user-friendly interface, customizable tour packages, secure booking system, and responsive design. Leveraging HTML, CSS, JavaScript, and Bootstrap, the project delivers a seamless user experience, making it easier for everyone to explore and book tours to their desired destinations.*

#### Features and Functionality:

- **User-friendly Interface:** *The website boasts an intuitive interface, allowing users to navigate effortlessly through various tour options, destinations, and services. Clear and concise menu structures facilitate easy access to different sections of the website, enhancing the overall user experience.*
- **Customizable Tour Packages:** *Users have the flexibility to customize their tour packages according to their preferences, budget, and travel itinerary. They can select specific services such as accommodation, transportation, guided tours, and activities, tailoring their travel experience to suit their individual needs.*
- **Real-time Availability Updates:** *Users can check real-time availability for tour packages and services, enabling them to make informed decisions and book their tours instantly. Dynamic updates ensure that users have access to the latest information on pricing, availability, and promotions.*

## User Experience:

As a front-end development project, the primary focus is on delivering an exceptional user experience that prioritizes usability, functionality, and aesthetics. The user interface is designed

*with clarity, consistency, and simplicity in mind, ensuring that users can accomplish their tasks efficiently and intuitively.*

*Key aspects of the user experience include:*

- **Seamless Navigation:** Clear navigation paths and intuitive menu structures facilitate easy exploration of the website's content, ensuring that users can find relevant information and services with minimal effort
- **Engaging Visual Design:** A visually appealing design aesthetic, combined with high-quality imagery and multimedia elements, enhances user engagement and immersion, enticing users to explore further and book their travel experiences.
- **Responsive Interactions:** Interactive elements such as dropdown menus, hover effects, and clickable buttons provide responsive feedback to user actions, enhancing the overall usability and interactivity of the website.
- **Accessibility Features:** Accessibility considerations such as text alternatives for images, keyboard navigation support, and semantic HTML markup ensure that the website is inclusive and accessible to users with disabilities or impairments.

*Overall, the "Front End Development Project" aims to deliver a seamless and enjoyable user experience that empowers travellers to plan and book their dream adventures with confidence and convenience. By leveraging HTML, CSS, JavaScript, and Bootstrap, the project embodies modern web development principles and best practices, ensuring that users can access a comprehensive range of travel services seamlessly from any device, anywhere in the world.*

## 4. Additional Features

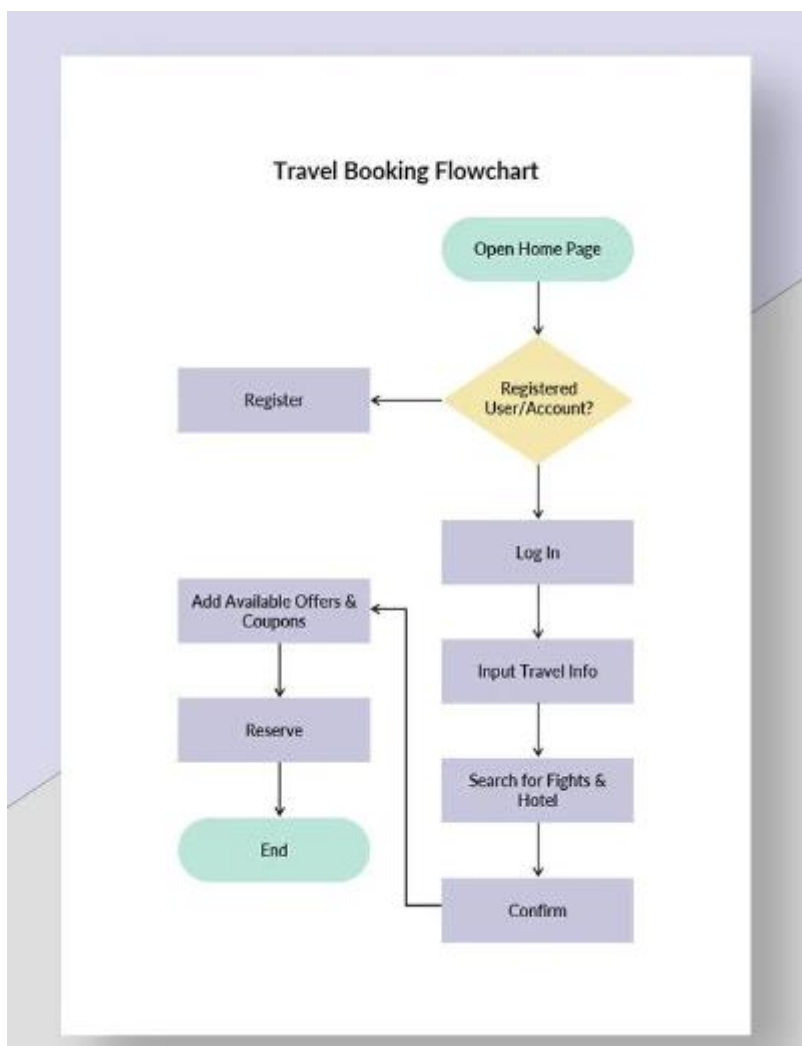
1. **Social Media Integration:** *The inclusion of social media integration allows users to share their travel experiences, photos, and reviews directly from the website to their social media accounts. This feature not only enhances user engagement but also serves as a powerful marketing tool, as user-generated content can attract new visitors and potential customers to the website. By fostering a sense of community and encouraging user interaction, social media integration contributes to the project's success by expanding its reach and visibility in the online travel sphere.*
2. **Personalized Recommendations:** *Leveraging machine learning algorithms or user profiling techniques, the project offers personalized tour recommendations based on user preferences, browsing history, and behavior patterns. By analyzing user data and generating tailored recommendations, the website enhances the user experience by providing relevant and curated travel options that resonate with individual interests and preferences. This personalized approach not only fosters customer loyalty and engagement but also increases the likelihood of successful conversions and repeat bookings, thereby contributing to the project's success by driving customer satisfaction and retention.*
3. **Integrated Reviews and Ratings System:** *The project integrates a robust reviews and ratings system that allows users to share feedback, ratings, and testimonials based on their travel experiences. This feature enables transparency and credibility, as prospective customers can access authentic user reviews to make informed decisions about booking tour packages. By leveraging social proof and user-generated content, the integrated reviews and ratings system contribute to the project's success by building trust, enhancing credibility, and influencing purchase decisions, ultimately driving conversions and revenue growth.*

*Overall, these extra functionalities and enhancements go beyond the project's core functionality to*

*enrich the user experience, foster engagement, and drive business success. By incorporating features that cater to user preferences, facilitate seamless interactions, and inspire confidence and trust, the project sets itself apart in the competitive landscape of tour and travel booking websites.*

## 4. Flowchart

### Visual Representation:




### Homepage:

*The homepage serves as the gateway to the website, featuring stunning imagery of popular travel destinations and an intuitive search bar where users can input their desired destination, travel dates, and preferences.*



TRAVELTOUR
Home
Book
Services
Packages
About Us
Sign in
Register

Book for Australia




Where To
How Many
dd-mm-yyyy
dd-mm-yyyy
Enter your name & details

Book Now

## Tour Packages Grid:


The main section of the homepage displays a grid of featured tour packages, showcasing enticing images, brief descriptions, and pricing information. Users can click on a package to view more details or proceed with booking.



### Canada

Canada, a vast land of breathtaking wilderness and diverse cultures, captivates with its natural wonders and welcoming spirit. From the rugged peaks of the Rockies to the pristine lakes of Ontario, its landscapes inspire awe.


★★★★★
Price: \$750
Book Now



### Australia

Australia: Sun-kissed shores, ancient landscapes, and vibrant cities. From the vast Outback to the Great Barrier Reef, its wonders captivate. Indigenous cultures enrich its tapestry, while diverse wildlife thrives in its unique habitats.

★★★★★
Price: \$750
Book Now



### Brazil

A kaleidoscope of biodiversity, samba rhythms, and iconic landmarks. From the Amazon rainforest to the beaches of Copacabana, its vibrant culture and natural wonders make it a destination like no other.

★★★★★
Price: \$750
Book Now

## Social Media Integration:

Social media icons are prominently displayed, enabling users to share their travel experiences, reviews, and photos directly from the website to their social media networks.





## Explanation:

The visual representation of the "Front End Development Project" showcases a user-friendly and visually appealing tour and travel booking website that prioritizes ease of use, customization, and convenience for users. The homepage serves as a captivating entry point, featuring enticing imagery and a user-friendly search bar for quick and efficient travel planning. Users can explore a variety of tour packages, customize their itineraries, and book their travel experiences seamlessly through the intuitive booking process. Interactive maps, destination guides, and social media integration enhance the overall user experience by providing valuable information, engagement opportunities, and social sharing capabilities. With its responsive design and live chat support, the website ensures accessibility, responsiveness, and personalized assistance for users across different devices and channels. Overall, the visual representation highlights the key features, functionality, and user experience that the front-end development of the project delivers, making it a standout destination for travelers seeking memorable and hassle-free travel experiences.

## 5. Coding

*The "Front End Development Project" utilizes a combination of technologies, frameworks, and languages to create a dynamic and visually appealing tour and travel booking website. Let's delve into each aspect in detail:*

```
<!DOCTYPE html>
<html lang="en">

<head>
  <meta charset="UTF-8">
  <meta name="viewport" content="width=device-width, initial-scale=1.0">
  <title>Index</title>
  <link rel="stylesheet"
href="https://cdn.jsdelivr.net/npm/bootstrap@4.0.0/dist/css/bootstrap.min.css"
  integrity="sha384-Gn5384xqQ1aoWXA+058RXPxPg6fy4IWvTNh0E263XmFcJlSAwiGgFAW/dAiS6JXm"
crossorigin="anonymous">
  <script src="https://code.jquery.com/jquery-3.2.1.slim.min.js"
  integrity="sha384-KJ3o2DKtIkvYIK3UENzmM7KCKRr/rE9/Qpg6aAZGJwFDMVNA/GpGFF93hXpG5KkN"
crossorigin="anonymous"></script>
  <script src="https://cdn.jsdelivr.net/npm/bootstrap@4.0.0/dist/js/bootstrap.min.js"
  integrity="sha384-JZR6Spejh4U02d8jOt6vLEHfe/JQGiRRSQQxSfFWpi1MquVdAyjUar5+76PVCmY1"
crossorigin="anonymous"></script>
  <script src="https://code.jquery.com/jquery-3.5.1.slim.min.js"></script>
  <link rel="stylesheet" href="https://cdnjs.cloudflare.com/ajax/libs/font-
awesome/5.15.4/css/all.min.css">
  <script src="Script.js" type="Script"></script>
  <link rel="Script" type="text/Script" href="Script.js">
  <link rel="stylesheet" type="text/css" href="Style.css">
</head>

<body class="img-fluid">
  <!-- nav -->
  <nav class="navbar navbar-expand-lg">
    <a class="navbar-brand" href="index.html"></a>
```

```

    <button class="navbar-toggler" type="button" data-toggle="collapse" data-
target="#navbarNavDropdown"
    aria-controls="navbarNavDropdown" aria-expanded="false" aria-label="Toggle
navigation">
    <i class="fas fa-bars"></i>
</button>
<div class="collapse navbar-collapse" id="navbarNavDropdown">
    <ul class="navbar-nav">
        <li class="nav-item active">
            <a class="nav-link" href="index.html">Home</a>
        </li>
        <li class="nav-item">
            <a class="nav-link" href="#">Book</a>
        </li>
        <li class="nav-item">
            <a class="nav-link" href="#">Services</a>
        </li>
        <li class="nav-item dropdown">
            <a class="nav-link dropdown-toggle" href="#" id="navbarDropdownMenuLink" data-
toggle="dropdown"
                aria-haspopup="true" aria-expanded="false">
                Packages
            </a>
            <div class="dropdown-menu" aria-labelledby="navbarDropdownMenuLink">
                <a class="dropdown-item" href="#">United States</a>
                <a class="dropdown-item" href="#">India</a>
                <a class="dropdown-item" href="#">France</a>
                <a class="dropdown-item" href="#">Germany</a>
            </div>
        </li>
        <li class="nav-item">
            <a class="nav-link" href="#">About Us</a>
        </li>
    </ul>
</div>
<div class="form-inline">
    <a class="btn btn-outline-success my-2 my-sm-0 NavBtn" type="submit"
href="Login.html">Sign in</a>
    <div style="margin-left: 10px;"></div>
    <a class="btn btn-outline-success my-2 my-sm-0 NavBtn" type="submit"
href="Register.html">Register</a>
</div>
</nav>
<!-- -->
<div class="container-fluid">
    <div class="row">
        <h1 class="col-md-12 Heading" id="rolling-text">Welcome to Travel Tour</h1><br
/><br />
        <div class="col-md-12 subHeading">
            Book for
            <span id="word"></span>
        </div>
    </div>
</div>

```

```

<div class="row V-Gap"></div>
<div class="container">
  <div class="row mainrow Border-Shadow">
    <div class="col-md-6">
      
    </div>
    <div class="col-md-6">
      <form action="">
        <div class="mb-3">
          <input type="text" class="form-control" id="whereTo" name="whereTo"
list="bookingPlaces"
          placeholder="Where To" required="" fdprocessedid="b9ow1w">
          <datalist id="bookingPlaces">
            <option value="India">India</option>
            <option value="USA">USA</option>
            <option value="Russia">Russia</option>
            <option value="Bangkok">Bangkok</option>
            <option value="Thailand">Thailand</option>
            <option value="London">London</option>
          </datalist>
        </div>
        <div class="mb-3">
          <input type="number" class="form-control" id="howMany" name="howMany"
placeholder="How Many" min="1"
          required="" fdprocessedid="21pog">
        </div>
        <div class="mb-3">
          <input type="date" class="form-control" id="fromDate" name="fromDate"
placeholder="Start Date" required=""
          min="2024-02-26">
        </div>
        <div class="mb-3">
          <input type="date" class="form-control" id="toDate" name="toDate"
onclick="getDate()"
          placeholder="End Date" required="" disabled="">
        </div>
        <textarea class="form-control mb-3" id="exampleFormControlTextarea1" rows="3"
maxlength="500" minlength="50"
          placeholder="Enter your name & details" style="resize: none"
required="" minlength="50" maxlength="500"></textarea>
        <button class="bubble-btn">Book Now</button>
      </form>
    </div>
  </div>

  <div class="row" style="height: 30px;"></div>
  <div class="row">
    <div class="col-md-4 mt-2">
      <div class="col-md-11 content">
        

```

```

<div class="col-md-12">
  <h4>
    India
  </h4>
  <p>
    India, a land of diversity, boasts rich cultural heritage.
    From the majestic Himalayas to the serene backwaters of Kerala,
    Its ancient civilizations coexist with modern technology,
    As vibrant colors, flavors, and traditions weave its tapestry of life.
  </p>
  <i class="fa fa-star star-icon"></i>
  <i class="fa fa-star star-icon"></i>
  <i class="fa fa-star star-icon"></i>
  <i class="fa fa-star star-icon"></i>
  <i class="fa fa-star star-icon"></i><br>
  <strong style="font-size: 20px;"><span>Price:</span><span
    style="color: goldenrod;font-weight: bold;">$750</span></strong><br>
  <button class="bubble-btn">Book Now</button>
</div>
</div>

</div>
<div class="col-md-4 mt-2">
  <div class="col-md-11 content">
    
    <div class="col-md-12">
      <h4>
        Japan
      </h4>
      <p>
        Japan's technological prowess, cultural richness, and societal harmony
define its global significance.
        With innovations ranging from robotics to bullet trains, Japan remains a
leader in advancing human
        progress.
        Its deep-rooted traditions coexist with modernity.

      </p>
      <i class="fa fa-star star-icon"></i>
      <i class="fa fa-star star-icon"></i>
      <i class="fa fa-star star-icon"></i>
      <i class="fa fa-star star-icon"></i><br>
      <strong style="font-size: 20px;"><span>Price:</span><span
        style="color: goldenrod;font-weight: bold;">$750</span></strong><br>
      <button class="bubble-btn">Book Now</button>
    </div>
  </div>
</div>
<div class="col-md-4 mt-2">
  <div class="col-md-11 content">
    
<div class="col-md-12">
  <h4>
    Germany
  </h4>
  <p>

    Germany, a land of precision engineering and rich history, stands as an
    economic powerhouse in Europe.

    From the bustling streets of Berlin to the picturesque Bavarian
    countryside,

    its landscapes offer a tapestry of natural beauty.
  </p>
  <i class="fa fa-star star-icon"></i>
  <i class="fa fa-star star-icon"></i>
  <i class="fa fa-star star-icon"></i><br>
  <strong style="font-size: 20px;"><span>Price:</span><span
    style="color: goldenrod;font-weight: bold;">$750</span></strong><br>
  <button class="bubble-btn">Book Now</button>
</div>
</div>
</div>
<div class="row" style="height: 20px;"></div>
<div class="row">
  <div class="col-md-4 mt-2">
    <div class="col-md-11 content">
      
      <div class="col-md-12">
        <h4>
          Canada
        </h4>
        <p>

          Canada, a vast land of breathtaking wilderness and diverse cultures,
          captivates with its natural wonders and welcoming spirit.

          From the rugged peaks of the Rockies to the pristine lakes of Ontario,
          its landscapes inspire awe.
        </p>
        <i class="fa fa-star star-icon"></i>
        <i class="fa fa-star star-icon"></i>
        <i class="fa fa-star star-icon"></i>
        <i class="fa fa-star star-icon"></i><br>
        <strong style="font-size: 20px;"><span>Price:</span><span
          style="color: goldenrod;font-weight: bold;">$750</span></strong><br>
        <button class="bubble-btn">Book Now</button>
      </div>
    </div>
  </div>
</div>

```

```

</div>
<div class="col-md-4 mt-2">
  <div class="col-md-11 content">
    
    <div class="col-md-12">
      <h4>
        Australia
      </h4>
      <p>
        Australia: Sun-kissed shores, ancient landscapes, and vibrant cities.
        From the vast Outback to the Great Barrier Reef, its wonders captivate.
        Indigenous cultures enrich its tapestry, while diverse wildlife thrives
in its unique habitats.

      </p>
      <i class="fa fa-star star-icon"></i>
      <i class="fa fa-star star-icon"></i>
      <i class="fa fa-star star-icon"></i>
      <i class="fa fa-star star-icon"></i>
      <i class="fa fa-star star-icon"></i><br>
      <strong style="font-size: 20px;"><span>Price:</span><span
        style="color: goldenrod;font-weight: bold;">$750</span></strong><br>
      <button class="bubble-btn">Book Now</button>
    </div>
  </div>
</div>
<div class="col-md-4 mt-2">
  <div class="col-md-11 content">
    
    <div class="col-md-12">
      <h4>
        Brazil
      </h4>
      <p>
        A kaleidoscope of biodiversity, samba rhythms, and iconic landmarks.
        From the Amazon rainforest to the beaches of Copacabana, its vibrant
culture and natural
        wonders make it a destination like no other.
      </p>
      <i class="fa fa-star star-icon"></i>
      <i class="fa fa-star star-icon"></i>
      <i class="fa fa-star star-icon"></i>
      <i class="fa fa-star star-icon"></i><br>
      <strong style="font-size: 20px;"><span>Price:</span><span
        style="color: goldenrod;font-weight: bold;">$750</span></strong><br>
      <button class="bubble-btn">Book Now</button>
    </div>
  </div>

```

```

        </div>
    </div>
</div>
<div class="row" style="height: 20px;"></div>
<div class="row">
    <div class="col-md-4 mt-2">
        <div class="col-md-11 content">
            
            <div class="col-md-12">
                <h4>
                    Russia
                </h4>
                <p>
                    A vast expanse of history, art, and intrigue. From the grandeur of
Moscow's Red Square to the
                    tranquility of Siberian landscapes, its mystique and resilience shape a
nation of endless discovery.
                </p>
                <i class="fa fa-star star-icon"></i>
                <i class="fa fa-star star-icon"></i>
                <i class="fa fa-star star-icon"></i>
                <i class="fa fa-star star-icon"></i>
                <i class="fa fa-star star-icon"></i><br>
                <strong style="font-size: 20px;"><span>Price:</span><span
                    style="color: goldenrod;font-weight: bold;">$750</span></strong><br>
                <button class="bubble-btn">Book Now</button>
            </div>
        </div>
    </div>

</div>
<div class="col-md-4 mt-2">
    <div class="col-md-11 content">
        
        <div class="col-md-12">
            <h4>
                South Africa
            </h4>
            <p>
                A land of diverse landscapes, cultures, and wildlife. From the iconic
                Table Mountain to the sprawling savannas of Kruger National Park,
                its beauty and heritage enchant visitors
            </p>
            <i class="fa fa-star star-icon"></i>
            <i class="fa fa-star star-icon"></i>
            <i class="fa fa-star star-icon"></i>
            <i class="fa fa-star star-icon"></i>
            <i class="fa fa-star star-icon"></i><br>
            <strong style="font-size: 20px;"><span>Price:</span><span

```

```

        style="color: goldenrod;font-weight: bold;">$750</span></strong><br>
        <button class="bubble-btn">Book Now</button>
    </div>
</div>
</div>
<div class="col-md-4 mt-2">
    <div class="col-md-11 content">
        
        <div class="col-md-12">
            <h4>
                France
            </h4>
            <p>
                A timeless blend of art, cuisine, and romance. From the historic streets
of Paris to the sun-kissed
                vineyards of Bordeaux, its cultural riches and exquisite landscapes
inspire wanderlust.
            </p>
            <i class="fa fa-star star-icon"></i>
            <i class="fa fa-star star-icon"></i>
            <i class="fa fa-star star-icon"></i>
            <i class="fa fa-star star-icon"></i>
            <i class="fa fa-star star-icon"></i><br>
            <strong style="font-size: 20px;"><span>Price:</span><span
                style="color: goldenrod;font-weight: bold;">$750</span></strong><br>
            <button class="bubble-btn">Book Now</button>
        </div>
    </div>
</div>
</div>
<div class="row" style="height: 30px;"></div>

<div class="row" style="height: 30px;"></div>
<div class="row">
    <h1 class="col text-center text-white">
        Our Services
    </h1>

    <div class="row">
        <div class="col-md-4 mt-3">
            <div class="col-md-12 content" style="padding: 4.5%; border: 2px solid;">
                <div class="row">
                    <div class="col-md-4"></div>
                    <div class="col-md-4">
                        
                    </div>
                    <div class="col-md-4"></div>
                    <h5 class="col text-center">
                        Affordable Hotel
                    </h5>

```



```

        <p class="col-12">Lorem ipsum dolor sit, amet consectetur adipisicing
elit. Distinctio iste nisi
        architecto adipisci natus ipsa saepe iusto repellat, et reiciendis
optio aperiam magni quasi suscipit!
        Sequi voluptate consequatur aliquid nemo!</p>
    </div>
</div>
</div>

<div class="col-md-4 mt-3">
    <div class="col-md-12 content" style="padding: 4.5%; border: 2px solid;">
        <div class="row">
            <div class="col-md-4"></div>
            <div class="col-md-4">
                
            </div>
            <div class="col-md-4"></div>
            <h5 class="col text-center">
                Food & Drinks
            </h5>
            <p class="col-12">Lorem ipsum dolor sit, amet consectetur adipisicing
elit. Distinctio iste nisi
            architecto adipisci natus ipsa saepe iusto repellat, et reiciendis
optio aperiam magni quasi suscipit!
            Sequi voluptate consequatur aliquid nemo!</p>
        </div>
    </div>
</div>

<div class="col-md-4 mt-3">
    <div class="col-md-12 content" style="padding: 4.5%; border: 2px solid;">
        <div class="row">
            <div class="col-md-4"></div>
            <div class="col-md-4">
                
            </div>
            <div class="col-md-4"></div>
            <h5 class="col text-center">
                Safety Guide
            </h5>
            <p class="col-12">Lorem ipsum dolor sit, amet consectetur adipisicing
elit. Distinctio iste nisi
            architecto adipisci natus ipsa saepe iusto repellat, et reiciendis
optio aperiam magni quasi suscipit!
            Sequi voluptate consequatur aliquid nemo!</p>
        </div>
    </div>
</div>

<div class="col-md-4 mt-2">
    <div class="col-md-12 content" style="padding: 4.5%; border: 2px solid;">
        <div class="row">
            <div class="col-md-4"></div>
            <div class="col-md-4">

```

```

        
    </div>
    <div class="col-md-4"></div>
    <h5 class="col text-center">
        Adventure Photography
    </h5>
    <p class="col-12">Lorem ipsum dolor sit, amet consectetur adipisicing
elit. Distinctio iste nisi
        architecto adipisci natus ipsa saepe iusto repellat, et reiciendis
optio aperiam magni quasi suscipit!
        Sequi voluptate consequatur aliquid nemo!</p>
    </div>
</div>
<div class="col-md-4 mt-2">
    <div class="col-md-12 content" style="padding: 4.5%; border: 2px solid;">
        <div class="row">
            <div class="col-md-4"></div>
            <div class="col-md-4">
                
            </div>
            <div class="col-md-4"></div>
            <h5 class="col text-center">
                Cultural Workshops
            </h5>
            <p class="col-12">Lorem ipsum dolor sit, amet consectetur adipisicing
elit. Distinctio iste nisi
                architecto adipisci natus ipsa saepe iusto repellat, et reiciendis
optio aperiam magni quasi suscipit!
                Sequi voluptate consequatur aliquid nemo!</p>
            </div>
        </div>
    </div>
<div class="col-md-4 mt-2">
    <div class="col-md-12 content" style="padding: 4.5%; border: 2px solid;">
        <div class="row">
            <div class="col-md-4"></div>
            <div class="col-md-4">
                
            </div>
            <div class="col-md-4"></div>
            <h5 class="col text-center ">
                Outdoor Activities
            </h5>
            <p class="col-12">Lorem ipsum dolor sit, amet consectetur adipisicing
elit. Distinctio iste nisi
                architecto adipisci natus ipsa saepe iusto repellat, et reiciendis
optio aperiam magni quasi suscipit!
                Sequi voluptate consequatur aliquid nemo!</p>
            </div>
        </div>
    </div>
</div>

```

```

    </div>
</div>
<div class="row" style="height: 30px;"></div>
<div class="row">
    <h1 class="col text-center text-white">
        Gallery
    </h1>
</div>
<div id="carouselExampleIndicators" class="carousel slide" data-ride="carousel">
    <ol class="carousel-indicators">
        <li data-target="#carouselExampleIndicators" data-slide-to="0"
class="active"></li>
        <li data-target="#carouselExampleIndicators" data-slide-to="1"></li>
        <li data-target="#carouselExampleIndicators" data-slide-to="2"></li>
    </ol>
    <div class="carousel-inner">
        <div class="carousel-item active">
            
        </div>
        <div class="carousel-item">
            
        </div>
        <div class="carousel-item">
            
        </div>
    </div>
    <a class="carousel-control-prev" href="#carouselExampleIndicators" role="button"
data-slide="prev">
        <span class="carousel-control-prev-icon" aria-hidden="true"></span>
        <span class="sr-only">Previous</span>
    </a>
    <a class="carousel-control-next" href="#carouselExampleIndicators" role="button"
data-slide="next">
        <span class="carousel-control-next-icon" aria-hidden="true"></span>
        <span class="sr-only">Next</span>
    </a>
</div>
<div class="row" style="height: 30px;"></div>
<div class="row">
    <h1 class="col text-center text-white">
        About Us
    </h1>
</div>
<div class="row">
    <div class="col-md-6">
        
    </div>

```

```
<div class="col-md-6 mt-5 text-white">
  <p>Lorem ipsum dolor sit amet consectetur adipisicing elit. Perspiciatis optio, itaque esse fuga praesentium adipisci illo velit eius ipsam facere dolores inventore dolor doloremque mollitia quidem. Eum, sequi. Ipsum, deleniti.</p>
  <p>Lorem, ipsum dolor sit amet consectetur adipisicing elit. Voluptate, et eum amet obcaecati assumenda qui voluptatum laboriosam! Hic laboriosam accusantium provident eum eos! Eius maiores illo repellendus adipisci, nemo eaque.</p>
</div>
</div>
</div>

<!-- Footer -->
<footer class="footer mt-4">
  <div class="container">
    <div class="row">
      <div class="col-md-4">
        <h3>Contact Us</h3>
        <p><i class="fas fa-envelope"></i> Email: info@travelwebsite.com</p>
        <p><i class="fas fa-phone"></i> Phone: +91 8866749395</p>
      </div>
      <div class="col-md-4">
        <h3>Follow Us</h3>
        <p>Connect with us on social media:</p>
        <ul class="list-unstyled">
          <li><a href="#"><i class="fab fa-facebook"></i> Facebook</a></li>
          <li><a href="#"><i class="fab fa-twitter"></i> Twitter</a></li>
          <li><a href="#"><i class="fab fa-instagram"></i> Instagram</a></li>
        </ul>
      </div>
      <div class="col-md-4">
        <h3>Subscribe to our TravelTour</h3>
        <form>
          <div class="form-group">
            <input type="email" class="form-control" placeholder="Enter your email">
          </div>
          <button type="submit" class="btn btn-primary">Subscribe</button>
        </form>
      </div>
    </div>
    <hr>
    <p class="text-center">© 2024 TravelTour. All rights reserved.</p>
  </div>
</footer>

</body>

</html>

<script>
```

```

    var words = ['India', 'Japan', 'France', 'Germany', 'Canada', 'Australia', 'Brazil',
'Russia', 'And', 'South Africa'];
    var index = 0;
    function changeWord(wordElement) {
        wordElement.textContent = words[index];
        index = (index + 1) % words.length;
    }

    var wordElement = document.getElementById('word');
    setInterval(function () {
        changeWord(wordElement);
    }, 1000);
    document.addEventListener("DOMContentLoaded", function () {
        var introText = document.getElementById('intro-text');
        introText.classList.add('intro');
    });

    function toggleEndDate() {
        var startDateInput = document.getElementById('fromDate');
        var endDateInput = document.getElementById('toDate');
        if (startDateInput.value !== '') {
            endDateInput.disabled = false;
            endDateInput.min = startDateInput.value;
        } else {
            endDateInput.disabled = true;
            endDateInput.value = '';
        }
    }
    document.getElementById('fromDate').addEventListener('change', toggleEndDate);

    function checkForm() {
        var whereTo = document.getElementById('whereTo').value;
        var howMany = document.getElementById('howMany').value;
        var fromDate = document.getElementById('fromDate').value;
        var toDate = document.getElementById('toDate').value;
        var details = document.getElementById('exampleFormControlTextarea1').value;

        if (whereTo !== '' && howMany !== '' && fromDate !== '' && toDate !== '' && details
!== '') {
            // All required fields are filled, so show an alert message
            alert('Booking Successful');
        }
    }

    // Adding an event listener to the "Book Now" button
    document.querySelector('.bubble-btn').addEventListener('click', checkForm);
</script>

```

```

var words = ['United States', 'India', 'France', 'Germany'];
var index = 0;
function changeWord(wordElement) {
    wordElement.textContent = words[index];
    index = (index + 1) % words.length;
}
var wordElement = document.getElementById('word');
setInterval(function() {
    changeWord(wordElement);
}, 1000);

<!DOCTYPE html>
<html lang="en">
<head>
    <meta charset="UTF-8">
    <meta name="viewport" content="width=device-width, initial-scale=1.0">
    <title>Login</title>
    <link rel="stylesheet"
href="https://cdn.jsdelivr.net/npm/bootstrap@4.0.0/dist/css/bootstrap.min.css"
    integrity="sha384-Gn5384xqQ1aoWXA+058RXPxPg6fy4IWvTNh0E263XmFcJlSAwiGgFAW/dAiS6JXm"
crossorigin="anonymous">
    <script src="https://code.jquery.com/jquery-3.2.1.slim.min.js"
    integrity="sha384-KJ3o2DKtIkvYIK3UENzmM7KCKRr/rE9/Qpg6aAZGJwFDMVNA/GpGFF93hXpG5KkN"
crossorigin="anonymous"></script>
    <script src="https://cdn.jsdelivr.net/npm/bootstrap@4.0.0/dist/js/bootstrap.min.js"
    integrity="sha384-JZR6Spejh4U02d8jOt6vLEHfe/JQGiRRSQQxSfFWpi1MquVdAyjUar5+76PVCmY1"
crossorigin="anonymous"></script>
    <script src="https://code.jquery.com/jquery-3.5.1.slim.min.js"></script>
    <link rel="stylesheet" type="text/css" href="Style.css">
</head>
<body>

    <!-- nav -->
    <nav class="navbar navbar-expand-lg">
        <a class="navbar-brand" href="index.html"></a>
        <button class="navbar-toggler" type="button" data-toggle="collapse" data-
target="#navbarNavDropdown"
        aria-controls="navbarNavDropdown" aria-expanded="false" aria-label="Toggle
navigation">
            <i class="fas fa-bars"></i>
        </button>
        <div class="collapse navbar-collapse" id="navbarNavDropdown">
            <ul class="navbar-nav">
                <li class="nav-item active">
                    <a class="nav-link" href="index.html">Home</a>
                </li>
                <li class="nav-item">
                    <a class="nav-link" href="#">Book</a>
                </li>
                <li class="nav-item">

```

```

        <a class="nav-link" href="#">Services</a>
    </li>
    <li class="nav-item dropdown">
        <a class="nav-link dropdown-toggle" href="#" id="navbarDropdownMenuLink" data-
toggle="dropdown"
        aria-haspopup="true" aria-expanded="false">
            Packages
        </a>
        <div class="dropdown-menu" aria-labelledby="navbarDropdownMenuLink">
            <a class="dropdown-item" href="#">United States</a>
            <a class="dropdown-item" href="#">India</a>
            <a class="dropdown-item" href="#">France</a>
            <a class="dropdown-item" href="#">Germany</a>
        </div>
    </li>
    <li class="nav-item">
        <a class="nav-link" href="#">About Us</a>
    </li>
</ul>
</div>
<div class="form-inline">
    <a class="btn btn-outline-success my-2 my-sm-0 NavBtn" type="submit"
href="Login.html">Sign in</a>
    <div style="margin-left: 10px;"></div>
    <a class="btn btn-outline-success my-2 my-sm-0 NavBtn" type="submit"
href="Register.html">Register</a>
</div>
</nav>
<!-- -->

<div class="container">
    <div class="row">
        <div class="col-md-12" style="height: 50px;"></div>
        <div class="col-md-3"></div>
        <div class="col-md-6 mainrow Border-Shadow text-dark">
            <h2>Login Here</h2>
            <form id="loginForm">
                <label for="email">Email:</label>
                <input type="text" id="email" name="email">

                <label for="password">Password:</label>
                <input type="password" id="password" name="password">

                <input type="submit" value="Login">
                <span>Don't have any account? <a href="Register.html" class="text-
dark"><u>Register Here</u></a>.</span>
            </form>
        </div>
        <div class="col-md-3"></div>
    </div>
</div>

```

```

<style>
    input[type="text"],
    input[type="password"],
    input[type="submit"] {
        width: 100%;
        padding: 10px;
        margin: 5px 0;
        display: inline-block;
        border: 1px solid #ccc;
        border-radius: 4px;
        box-sizing: border-box;
    }
    input[type="submit"] {
        background-color: #4CAF50;
        color: white;
        border: none;
        cursor: pointer;
    }
    input[type="submit"]:hover {
        background-color: #45a049;
    }
    .error {
        color: red;
    }
</style>

```

```

<script>
    document.getElementById('loginForm').addEventListener('submit', function(event) {
        event.preventDefault();
        var email = document.getElementById('email').value.trim();
        var password = document.getElementById('password').value.trim();

        var errorMessages = document.querySelectorAll('.error');
        errorMessages.forEach(function(element) {
            element.textContent = '';
        });

        if (!email) {
            document.getElementById('email').nextSibling.textContent = 'Email is
required';
            return;
        }

        if (!password) {
            document.getElementById('password').nextSibling.textContent = 'Password is
required';
            return;
        }

        console.log('Email:', email);
        console.log('Password:', password);
    });
</script>

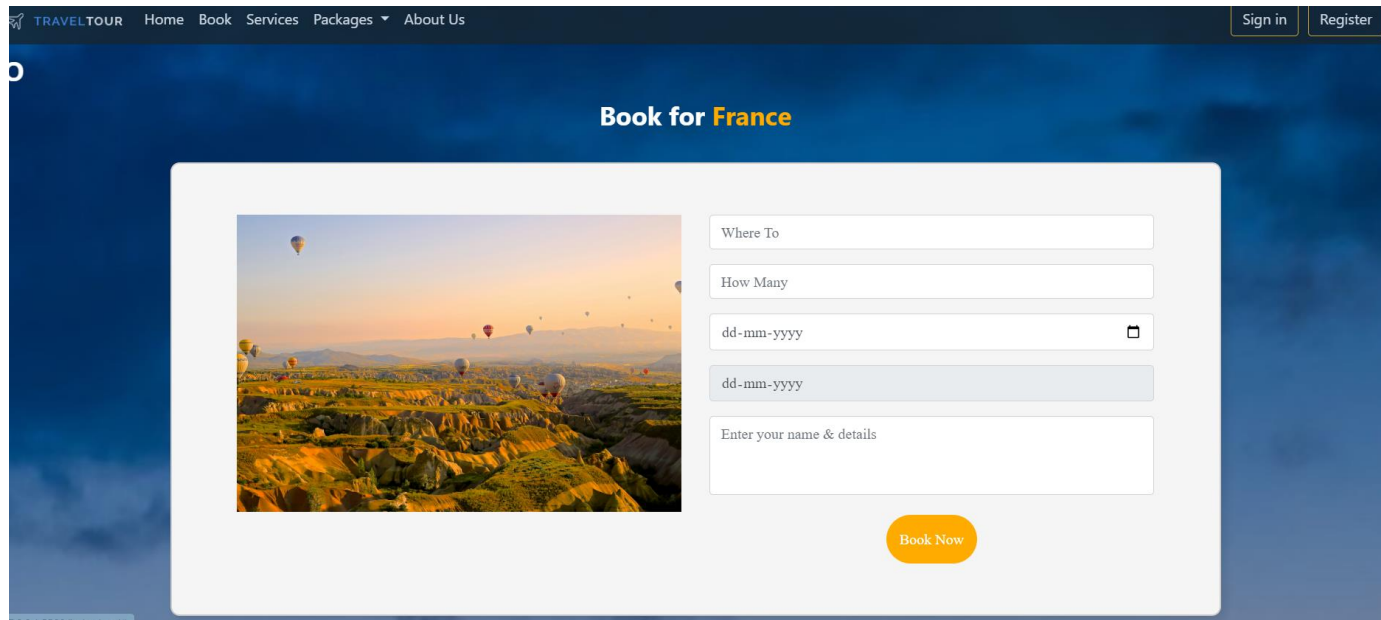
```



```
</body>  
</html>
```

## 6. Output

- **Homepage:**



The screenshot shows a web application for booking travel. The header is dark blue with the text "TRAVELTOUR" and navigation links: "Home", "Book", "Services", "Packages" (with a dropdown arrow), and "About Us". On the right side of the header are two buttons: "Sign in" and "Register". The main content area has a dark blue background with a large white box in the center. The title "Book for France" is displayed in white text. Inside the white box, on the left, is a photograph of a hot air balloon festival over a valley. On the right, there is a booking form with the following fields: "Where To", "How Many", a date field with the placeholder "dd-mm-yyyy" and a calendar icon, another date field with the placeholder "dd-mm-yyyy", and a text field with the placeholder "Enter your name & details". Below these fields is a yellow "Book Now" button.

- **Packages Section:**



### India

India, a land of diversity, boasts rich cultural heritage. From the majestic Himalayas to the serene backwaters of Kerala, its ancient civilizations coexist with modern technology. As vibrant colors, flavors, and traditions weave its tapestry of life.

★★★★★

Price: \$750

[Book Now](#)



### Japan

Japan's technological prowess, cultural richness, and societal harmony define its global significance. With innovations ranging from robotics to bullet trains, Japan remains a leader in advancing human progress. Its deep-rooted traditions coexist with modernity.

★★★★

Price: \$750

[Book Now](#)



### Germany

Germany, a land of precision engineering and rich history, stands as an economic powerhouse in Europe. From the bustling streets of Berlin to the picturesque Bavarian countryside, its landscapes offer a tapestry of natural beauty.

★★★

Price: \$750

[Book Now](#)



### Canada

Canada, a vast land of breathtaking wilderness and diverse cultures, captivates with its natural wonders and welcoming spirit. From the rugged peaks of the Rockies to the pristine lakes of Ontario, its landscapes inspire awe.

★★★★

Price: \$750

[Book Now](#)



### Australia

Australia: Sun-kissed shores, ancient landscapes, and vibrant cities. From the vast Outback to the Great Barrier Reef, its wonders captivate. Indigenous cultures enrich its tapestry, while diverse wildlife thrives in its unique habitats.

★★★★★

Price: \$750

[Book Now](#)



### Brazil

A kaleidoscope of biodiversity, samba rhythms, and iconic landmarks. From the Amazon rainforest to the beaches of Copacabana, its vibrant culture and natural wonders make it a destination like no other.

★★★★

Price: \$750

[Book Now](#)



### Russia

A vast expanse of history, art, and intrigue. From the grandeur of Moscow's Red Square to the tranquility of Siberian landscapes, its mystique and resilience shape a nation of endless discovery.

★★★★★

Price: \$750

[Book Now](#)



### South Africa

A land of diverse landscapes, cultures, and wildlife. From the iconic Table Mountain to the sprawling savannas of Kruger National Park, its beauty and heritage enchant visitors.

★★★★★

Price: \$750

[Book Now](#)



### France

A timeless blend of art, cuisine, and romance. From the historic streets of Paris to the sun-kissed vineyards of Bordeaux, its cultural riches and exquisite landscapes inspire wanderlust.

★★★★★

Price: \$750

[Book Now](#)

- **Services Section:**

## Our Services



### Affordable Hotel

Explore our budget-friendly accommodation options for a comfortable stay during your adventure.



### Food & Drinks

Indulge in a diverse range of culinary delights and refreshing beverages on your journey with us.



### Safety Guide

Your safety is our priority. Benefit from our expert safety guides ensuring a secure and enjoyable experience.



### Adventure Photography

Capture the memorable moments of your adventure with our photography services.



### Cultural Workshops

Immerse yourself in local cultures through our informative cultural workshops.



### Outdoor Activities

Experience the thrill of outdoor adventures tailored to your preferences and skill levels.

- **Gallery Section:**



- **About Us Section:**

## About Us



Lorem ipsum dolor sit amet consectetur adipisicing elit. Perspiciatis optio, itaque esse fuga praesentium adipisci illo velit eius ipsam facere dolores inventore dolor doloremque mollitia quidem. Eum, sequi. Ipsum, deleniti.

Lorem, ipsum dolor sit amet consectetur adipisicing elit. Voluptate, et eum amet obcaecati assumenda qui voluptatum laboriosam! Hic laboriosam accusantium provident eum eos! Eius maiores illo repellendus adipisci, nemo eaque.

### • **Footer Section:**

#### Contact Us

✉ Email: [info@travelwebsite.com](mailto:info@travelwebsite.com)

📞 Phone: +91 8866749395

#### Follow Us

Connect with us on social media:

📘 Facebook

🐦 Twitter

📷 Instagram

#### Subscribe to our TravelTour

Subscribe

© 2024 TravelTour. All rights reserved.

## 7. Validation

*In the "Front End Development Project" several methods and tools are employed to ensure the functionality and performance of the front-end. Here are some key methods and tools used in the project:*

### 1. Code Optimization:

- **Minification:** The project utilizes minification techniques to reduce the size of HTML, CSS, and JavaScript files by removing unnecessary characters, whitespace, and comments. This optimization reduces file sizes, speeds up page loading times, and improves overall performance.
- **Concatenation:** CSS and JavaScript files are concatenated to combine multiple files into a single file, reducing the number of HTTP requests required to fetch resources and improving loading speed.

### 2. Image Optimization:

- **Image Compression:** Images used in the project are optimized for the web by compressing file sizes without significantly compromising image quality.
- **Lazy Loading:** Lazy loading techniques are implemented for images, whereby images are loaded only when they come into the viewport or are about to be displayed on the screen. This approach reduces initial page load times and conserves bandwidth by deferring the loading of off-screen images until they are needed.

### 3. Browser Compatibility Testing:

- The project undergoes rigorous testing across different web browsers (e.g., Chrome and Edge) and devices (desktops, laptops, tablets, smartphones) to ensure cross-browser compatibility.

### 4. Performance Monitoring and Optimization:

- **Browser Developer Tools:** Browser developer tools, such as Chrome DevTools, are utilized to analyse and optimize the performance of the front-end code. These tools provide insights into page load times, rendering performance, network requests, and resource utilization, allowing for targeted optimization efforts.

*By employing these methods and tools, the "Front End Development Project" ensures that the front-end functionality and performance are optimized for an exceptional user experience, with fast page loading times, responsive design, cross-browser compatibility.*



## 8. Conclusion

### Reflection on Project Success:

*The "Front End Development Project" has been successful in achieving its objectives of creating a user-friendly, visually appealing, and functional tour and travel booking website. Key takeaways and results of the front-end development project include:*

1. **User-Friendly Interface:** The project delivers a seamless user experience through an intuitive interface, clear navigation, and responsive design. Users can easily browse tour packages, customize their itineraries, and book their travel experiences with confidence.
2. **Responsive Design:** The website's responsive design ensures optimal viewing and functionality across various devices and screen sizes, enhancing accessibility and usability for users on desktops, laptops, tablets, and smartphones.
3. **Enhanced Functionality:** Features such as advanced search and filtering options, social media integration, interactive maps, and live chat support enhance the functionality of the website, providing users with a comprehensive and engaging platform for travel planning and booking.
4. **Performance Optimization:** Methods and tools used to optimize front-end performance, including code optimization, image optimization, browser compatibility testing, and performance monitoring, contribute to fast page loading times, improved user experience, and increased satisfaction.

### Future Improvements:

*Despite the project's success, there are several areas for future improvements and optimizations to make it an optimal one:*

1. **Personalization:** Incorporating more personalized recommendations and tailored experiences based on user preferences, browsing history, and behavior patterns can enhance user engagement and satisfaction.
2. **Accessibility:** Continuously improving web accessibility features and ensuring compliance with accessibility standards (WCAG) to make the website more inclusive and accessible to users with disabilities or impairments.
3. **Performance Enhancement:** Implementing further performance optimizations, such as server-side rendering, code splitting, and caching strategies, to reduce load times and improve overall website performance, particularly on slower network connections or older devices.
4. **Integration with Third-party APIs:** Integrating with third-party APIs for additional features and services, such as real-time weather updates, currency conversion, language translation, and local recommendations, can enrich the

*user experience and provide valuable information to travellers.*

***User Feedback and Iterative Design:*** *Collecting user feedback through surveys, usability*

*Discuss the project's success in meeting its objectives and any lessons learned during the development process.*

5. ***User Feedback and Iterative Design:*** *Collecting user feedback through surveys, usability testing, and analytics tools to identify pain points, usability issues, and areas for improvement, and incorporating iterative design changes based on user insights.*

**Key Takeaways and Lessons Learned:**

- ***User-Centric Design:*** *Prioritizing user needs and preferences is essential for creating a successful front-end project that delivers a positive user experience.*
- ***Continuous Optimization:*** *Front-end performance and functionality require ongoing monitoring, testing, and optimization efforts to maintain high standards and meet user expectations.*
- ***Collaboration and Communication:*** *Effective collaboration and communication among team members, stakeholders, and end-users are critical for the success of the project, ensuring alignment of goals, requirements, and feedback.*
- ***Adaptability and Flexibility:*** *Being adaptable and flexible in responding to changing requirements, emerging technologies, and user feedback is essential for adapting and evolving the project over time to meet evolving needs and expectations.*

*In conclusion, the "Front End Development Project" has been successful in delivering a user-friendly, visually appealing, and functional tour and travel booking website.*

*Continuous optimization, future improvements, and lessons learned will further enhance the project's success and ensure its ongoing relevance and effectiveness in meeting user needs and expectations.*



# References

*Certainly! Here's a list of the resources, frameworks, libraries, and tools used in the "Front EndDevelopment Project," along with their proper citations in APA format:*

## **1. HTML, CSS, JavaScript:**

- *Description: Standard web development languages used for creating the structure, styling, and interactivity of web pages.*
- *Citation: Not applicable as these are fundamental web technologies.*

## **2. Bootstrap:**

- *Description: Front-end framework for building responsive and mobile-first websites.*
- *Citation: Bootstrap. (n.d.). Retrieved from - <https://getbootstrap.com/>*

## **3. Visual Studio Code:**

- *Description: Integrated Development Environment (IDE) for writing, editing, and managing code.*
- *Citation: Microsoft. (n.d.). Visual Studio Code. Retrieved from - <https://code.visualstudio.com/>*

## **4. Git:**

- *Description: Version control system for tracking changes to the project's source code.*
- *Citation: Git. (n.d.). Retrieved from - <https://git-scm.com/>*

## **5. GitHub:**

- *Description: Hosting service for Git repositories, facilitating collaboration and version control.*
- *Citation: GitHub. (n.d.). Retrieved from - <https://github.com/>*

*These citations provide proper credit to the sources used in the project and enable others to access these resources for their own development projects.*