

blinkit

India's Last Minutes App

FILTER PANNEL

Outlet Location Type

All

Outlet Size

All

Item Type

All

\$1.20M

TOTAL SALES



\$141

AVG SALES



9K

NO OF ITEM



4

AVG RATING



TOTAL SALES

AVG RATING

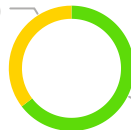
AVG SALES

NO OF ITEM

TOTAL SALES by Item Fat Content

Low Fat Regular

\$425.... (35....)



\$776... (64...)

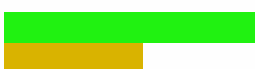
Fat By Outlet

Low Fat Regular

Tier 3



Tier 2



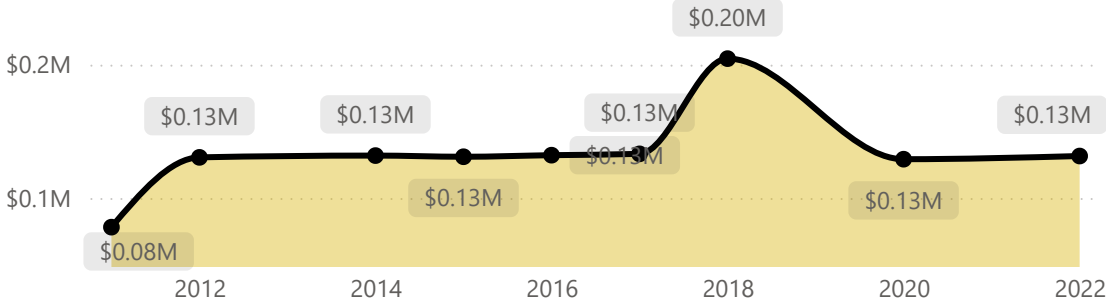
Tier 1



ITEM TYPE

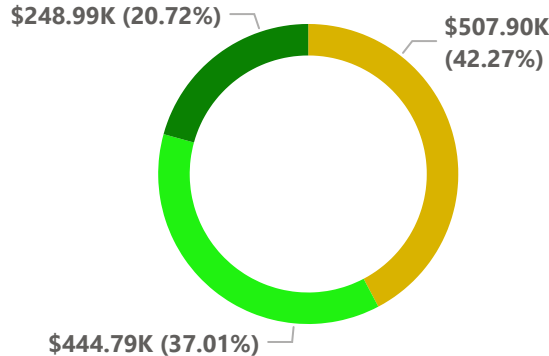


OUTLET ESTABLISHMENT

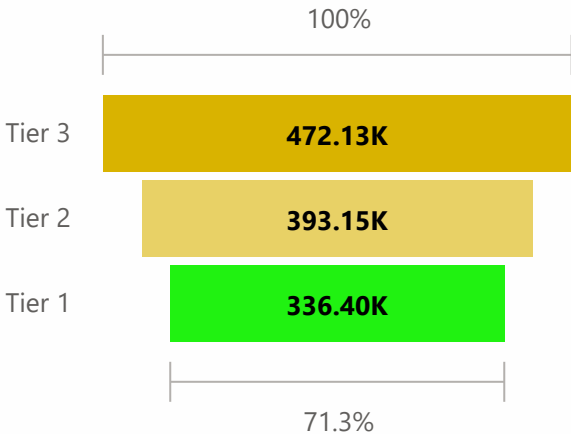


TOTAL SALES by Outlet Size

Medium Small High



Outlet Location



Outlet Type	TOTAL SALES	AVG RATING	AVG SALES	NO OF ITEM	ITEM VISIBILITY
Supermarket Type3	\$130,714.67	4	\$140	935	54.80
Supermarket Type2	\$131,477.78	4	\$142	928	56.62
Supermarket Type1	\$787,549.89	4	\$141	5577	338.65
Grocery Store	\$151,939.15	4	\$140	1083	113.57