

Finance Dashboard

2018

2019

2020

2021

Dec
20

Nov
20

Oct
20

Sep
20

Aug
20

Jul
20

Jun
20



₹ 593K

Income

83%

Expenses %

17%

Saving %

₹ 99K

Net worth

All
Time :

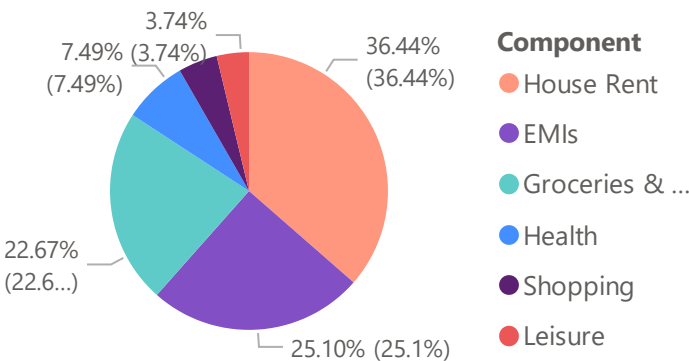
₹ 1.51M

78%

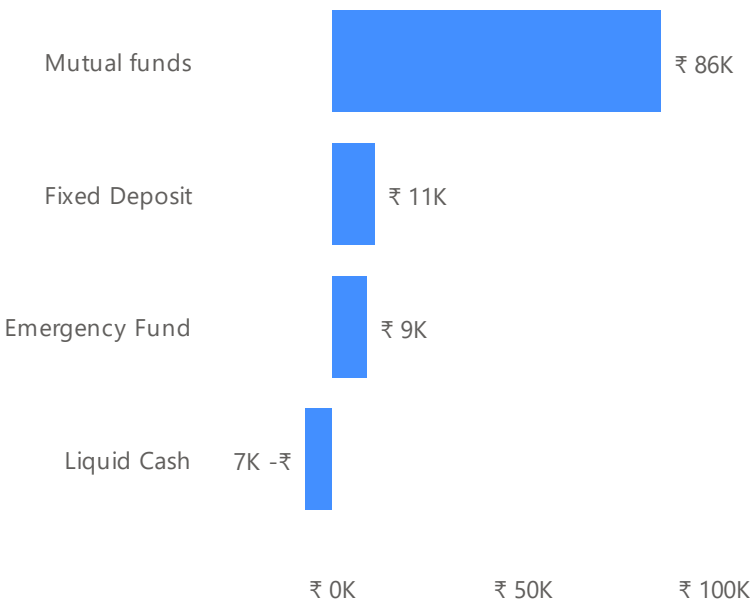
22%

₹ 325.5K

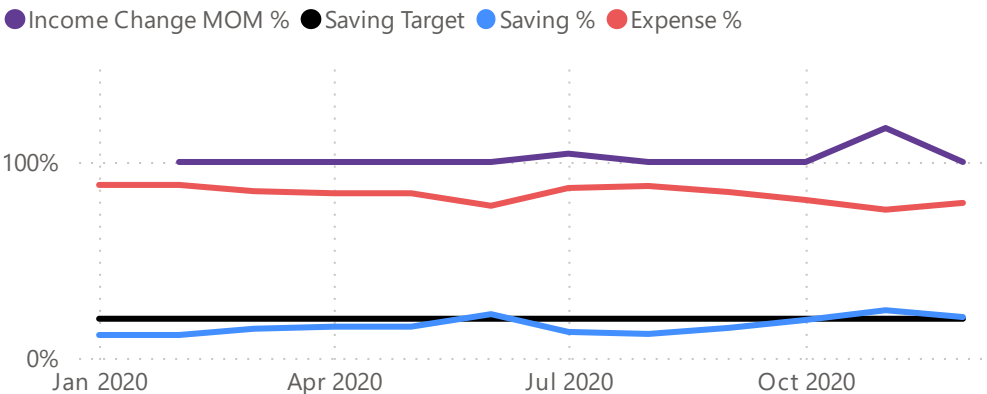
Where/How do I spend Money?



Where/How Do I Save?



Do I Spend/Save according to what I earn?



Detail Statement

Type	2020	Total
Income	₹ 5,93,000.00	₹ 5,93,000.00
Salary	₹ 5,33,000.00	₹ 5,33,000.00
Source 2	₹ 60,000.00	₹ 60,000.00
Expense	₹ 4,94,000.00	₹ 4,94,000.00
House Rent	₹ 1,80,000.00	₹ 1,80,000.00
EMIs	₹ 1,24,000.00	₹ 1,24,000.00
Groceries & Food	₹ 1,12,000.00	₹ 1,12,000.00
Health	₹ 37,000.00	₹ 37,000.00
Shopping	₹ 22,500.00	₹ 22,500.00
Leisure	₹ 18,500.00	₹ 18,500.00
Savings	₹ 99,000.00	₹ 99,000.00
Mutual funds	₹ 86,000.00	₹ 86,000.00
Fixed Deposit	₹ 11,000.00	₹ 11,000.00
Emergency Fund	₹ 9,000.00	₹ 9,000.00
Liquid Cash	₹ 7,000.00	₹ 7,000.00
Total	₹ 11,86,000.00	₹ 11,86,000.00



Total Expense by Date and Component

Component EMI's Groceries & Food Health House Rent Leisure Shopping





Total Saving by Date and Component

Component ● Emergency Fund ● Fixed Deposit ● Liquid Cash ● Mutual funds

