


To Create RHN ID or Red Hat Account:

Go to :

https://www.redhat.com/wapps/ugc/register.html?_flowId=register-flow&_flowExecutionKey=e1s1

Step 1: Fill the registration form -



Create a Red Hat Login

A Red Hat account gives you access to product evaluations, purchasing capabilities and knowledge management content. Red Hat will use the personal data collected below, such as your contact information and account information, to create and administer your Red Hat account. We use the personal data to identify and authenticate you, fulfill your requests and to provide you with information, support and customer service. For more information, please see [Red Hat's Privacy Statement](#).

* Indicates Required Field

* Account Type

- ☐ **Corporate** A corporate Red Hat account allows a set of users to centrally purchase or administer systems within a corporate organization (system administrators, purchasing agents, IT management, etc.)
- ☒ **Personal** A personal Red Hat account is for purchasing or administering your own personal systems.

Need access to an account?

If your company has an existing Red Hat account, your organization administrator can [grant you access](#). If you have questions, [contact customer service](#).

Login Information

* Indicates Required Field

* Account Type

1

☐ Corporate

A corporate Red Hat account allows a set of users to centrally purchase or administer systems within a corporate organization (system administrators, purchasing agents, IT management, etc.)

☒ Personal

A personal Red Hat account is for purchasing or administering your own personal systems.

Need access to an account?

If your company has an existing Red Hat account, your organization administrator can [grant you access](#). If you have questions, [contact customer service](#).

Login Information

2

* Create a Red Hat

Login:

Your login is a user ID for accessing your account across all Red Hat sites. It must be at least five characters and cannot be changed once created.

* Email Address:

* Password:

Show

give
unique username
Registered mail id
give pass

* Confirm Password:

Show

1 Reenter Pass

Company Information

* Title:

2 Put student if student else job profile

Contact Information

* First name:

* Last name:

* Country or Region:

Choose your country

fill 3

* Address line 1:

Address line 2:

Address line 3:

* Postal code:

Fill the rest of the details then click submit.

* Postal code:

* City:

State:

* Phone number:

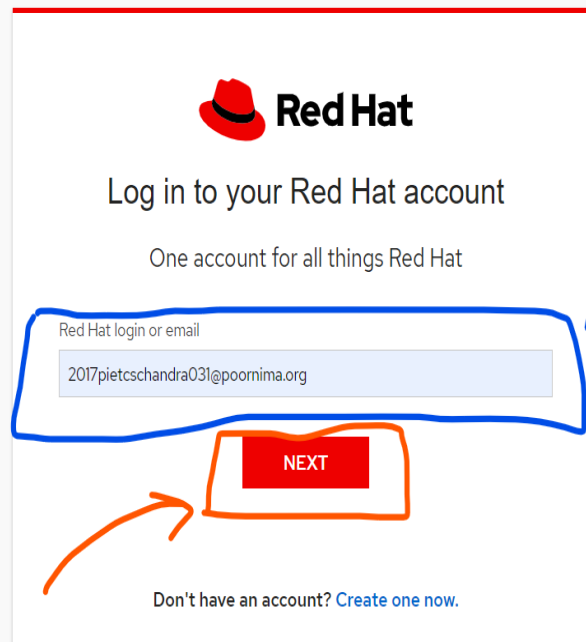
Fax number:



Step 2: Check your mail and verify your account.

Step 3: Go to

<https://sso.redhat.com/auth/realms/redhat-external/protocol/saml/clients/legacy-idp-servlets>



Red Hat

Log in to your Red Hat account

One account for all things Red Hat

Red Hat login or email

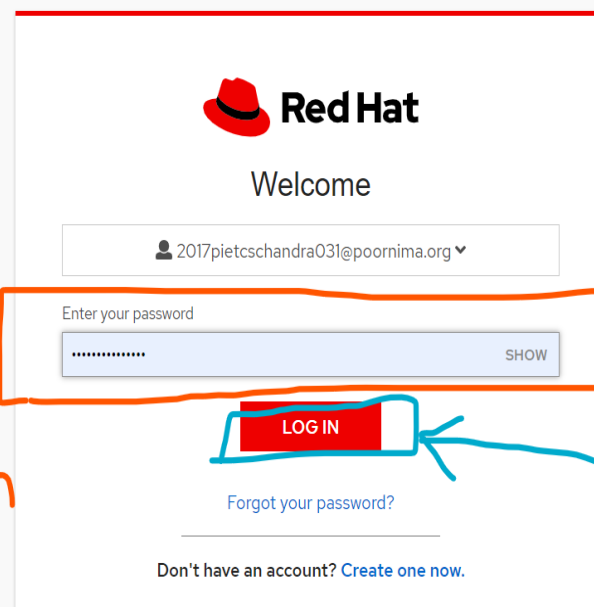
2017pietcschandra031@poornima.org

NEXT

Don't have an account? [Create one now.](#)

1
Registered Mail

2 Click Next



Red Hat

Welcome

2017pietcschandra031@poornima.org ▼

Enter your password

SHOW

LOG IN

[Forgot your password?](#)

Don't have an account? [Create one now.](#)

1
Password you give in registration

2
click



Red Hat
Customer Portal

Products & Services

Tools

Security

Community

Red Hat Accelerators

Have what it takes to join our community of passionate tech experts? Want to share your voice and influence product teams?

APPLY TODAY

Hello, Chandra Shekhar Sharma
Red Hat Account Number: 6658442

[Getting Started with Red Hat](#)
[My Profile](#)
[User Management](#)

Search the Customer Portal

Enter your search term



Chandra Shekhar Sharma

Customer Portal

Chandra Shekhar Sharma

Red Hat Account Number: 6658442

Red Hat Account

[Account Details](#)

[User Management](#)

[Account Maintenance](#)

[Account Team](#)

Customer Portal

[My Profile](#)

[Notifications](#)

[Help](#)

For your security, if you're on a public computer and have finished using your Red Hat services, please be sure to log out.

LOG OUT

Hello, Chandra Shekhar Sharma
Red Hat Account Number: 6658442

[Getting Started with Red Hat](#)
[My Profile](#)
[User Management](#)

Search the Customer Portal

Enter your search term





User List

Edit - Chandra_Shekhar_Sharma123

[Add New User](#)

[Upload New Users](#)

[Invite New Users](#)

[Download User List](#)

ACTIVE INACTIVE ALL

Displaying 10 users per page

0 users selected from table

Filter

<input type="checkbox"/>	Username	First Name	Last Name	Position	Department	Created	Updated
No user entries were found.							
No user entries were found.							

Edit User

[Return to user list](#)

Chandra Shekhar Sharma (Chandra_Shekhar_Sharma123)

[Deactivate user](#)

GENERAL

USER PREFERENCES

ACCESS PERMISSIONS

Name:

Red Hat login: Chandra_Shekhar_Sharma123

Your login cannot be changed once it's created. Please contact customer service for more information.

Greeting: Mr.

* First name: Chandra Shekhar

* Last name: Sharma

→ YOUR RHN ID