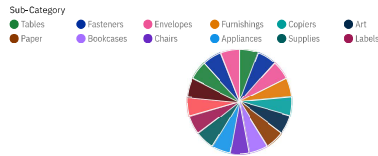


Tab 1
Discount

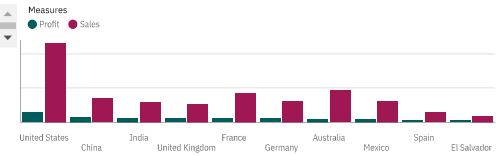
7329.728

Discount

Market by Sub-Category



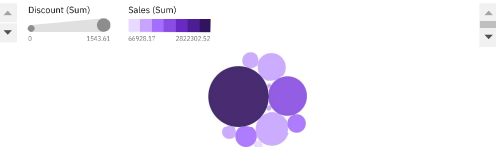
Sales and Profit by Country



Region colored by Country sized by Discount



Region colored by Sales sized by Discount



Filter(s) applied to the visualization(s):

Widget 1

Country Top 10 by Profit