









































## Filters

market	All
division	All
region	All

## Customer

## Net sales Performance

customers	2019	2020	2021	21 vs 20	
Acclaimed Stores	1.4 M	2.9 M	10.9 M		378.08%
All-Out		0.2 M	0.8 M		495.70%
Amazon	12.2 M	37.5 M	82.1 M		218.87%
Argos (Sainsbury's)	0.4 M	0.7 M	2.3 M		305.98%
Atlas Stores	0.2 M	0.7 M	3.2 M		470.34%
Atliq e Store	7.2 M	23.7 M	53.0 M		223.83%
AtliQ Exclusive	9.6 M	17.7 M	61.1 M		345.77%
BestBuy	0.9 M	1.8 M	6.3 M		356.08%
Boulanger	0.2 M	0.8 M	4.1 M		492.93%
Chip 7	0.6 M	1.3 M	5.5 M		416.07%
Chiptec		0.4 M	3.0 M		722.03%
Control	0.9 M	2.2 M	7.7 M		349.23%
Coolblue	0.5 M	1.2 M	4.2 M		360.00%
Costco	1.1 M	2.8 M	9.3 M		337.37%
Croma	1.7 M	2.5 M	7.5 M		305.11%
Currys (Dixons Carphone)	0.3 M	0.8 M	1.9 M		246.94%
Digimarket	0.8 M	1.7 M	4.1 M		241.05%
Ebay	2.6 M	6.3 M	15.2 M		242.16%
Electricalsara Stores	0.1 M	0.6 M	1.9 M		285.96%
Electricalsbea Stores		0.1 M	0.7 M		504.64%
Electricalslance Stores	0.1 M	0.7 M	2.3 M		313.34%
Electricalslytical	1.8 M	2.6 M	11.9 M		457.50%
Electricalsocity	2.3 M	3.5 M	12.4 M		358.75%
Electricalsquipo Stores	0.2 M	0.7 M	3.6 M		535.32%
Elite	0.4 M	0.8 M	4.1 M		495.52%
Elkj�p	0.5 M	1.3 M	5.2 M		391.90%
Epic Stores	0.4 M	0.9 M	4.2 M		446.06%
Euronics	0.4 M	0.9 M	3.9 M		444.67%
Expert	0.8 M	1.8 M	6.4 M		363.98%
Expression	1.7 M	3.0 M	9.8 M		328.24%
Ezone	1.5 M	2.0 M	7.9 M		391.62%
Flawless Stores	0.1 M	0.5 M	1.8 M		396.28%
Flipkart	2.9 M	8.3 M	19.3 M		231.03%
Fnac-Darty	0.5 M	0.8 M	2.9 M		349.77%
Forward Stores	0.6 M	1.5 M	4.1 M		271.97%
Girias	1.5 M	2.1 M	8.7 M		419.29%
Info Stores	0.1 M	0.5 M	1.8 M		384.09%
Insight	0.4 M	1.0 M	2.8 M		271.84%
Integration Stores		0.2 M	1.4 M		887.19%
Leader	4.7 M	6.0 M	18.8 M		314.81%

# AtliQ Hardwares



Logic Stores	0.2 M	0.9 M	4.8 M	<div></div>	515.17%
Lotus	1.5 M	2.1 M	8.1 M	<div></div>	382.61%
Neptune	1.0 M	3.4 M	16.1 M	<div></div>	471.50%
Nomad Stores	0.5 M	1.6 M	4.0 M	<div></div>	246.89%
Notebillig	0.2 M	0.4 M	1.1 M	<div></div>	287.39%
Nova		0.0 M	0.4 M	<div></div>	2664.92%
Novus	1.9 M	3.7 M	9.9 M	<div></div>	264.20%
Otto	0.3 M	0.4 M	1.2 M	<div></div>	298.58%
Premium Stores	0.5 M	1.1 M	3.9 M	<div></div>	353.09%
Propel	1.6 M	2.5 M	10.8 M	<div></div>	440.64%
Radio Popular	0.5 M	1.5 M	5.3 M	<div></div>	362.56%
Radio Shack	0.8 M	1.7 M	5.4 M	<div></div>	311.51%
Reliance Digital	1.6 M	2.6 M	9.7 M	<div></div>	377.90%
Relief	0.4 M	1.0 M	4.1 M	<div></div>	403.57%
Sage	4.8 M	6.4 M	20.7 M	<div></div>	321.52%
Saturn	0.2 M	0.4 M	1.2 M	<div></div>	310.46%
Sorefoz	0.6 M	1.1 M	4.7 M	<div></div>	433.63%
Sound	0.6 M	1.7 M	4.4 M	<div></div>	260.26%
Staples	1.2 M	2.9 M	8.8 M	<div></div>	306.95%
Surface Stores	0.1 M	0.5 M	2.1 M	<div></div>	398.80%
Synthetic	1.9 M	4.4 M	12.2 M	<div></div>	275.98%
Taobao	0.2 M	1.3 M	3.3 M	<div></div>	248.66%
UniEuro	0.6 M	1.6 M	7.3 M	<div></div>	457.03%
Vijay Sales	1.7 M	2.1 M	8.5 M	<div></div>	397.78%
Viveks	1.6 M	2.2 M	7.8 M	<div></div>	348.10%
walmart	1.3 M	2.6 M	9.7 M	<div></div>	370.45%
Zone	0.3 M	1.6 M	5.3 M	<div></div>	336.20%
<b>Grand Total</b>	<b>87.5 M</b>	<b>196.7 M</b>	<b>598.9 M</b>		<b>304.48%</b>