

Cucumber Report

Feb 2, 2023 6:24:35 AM

Start : Feb 02, 6:22:40.754 AM

End : Feb 02, 6:24:34.496 AM

Duration : 1 m 53.742 s

Features

Scenarios

Steps

PASSED - 1

FAILED - 0

SKIPPED - 0

PASSED - 6

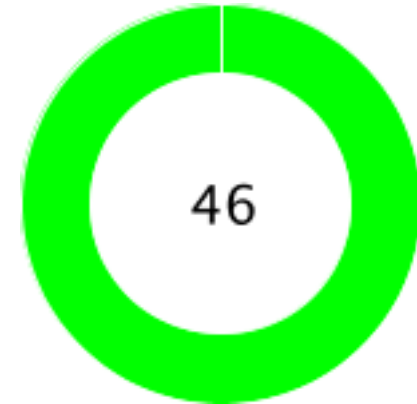
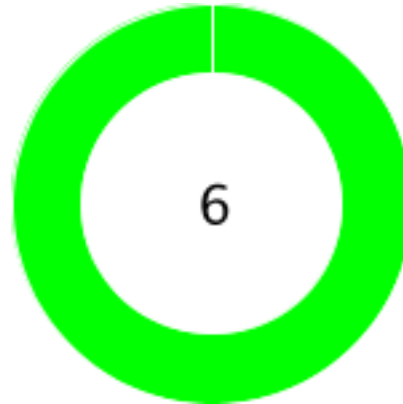
FAILED - 0

SKIPPED - 0

PASSED - 46

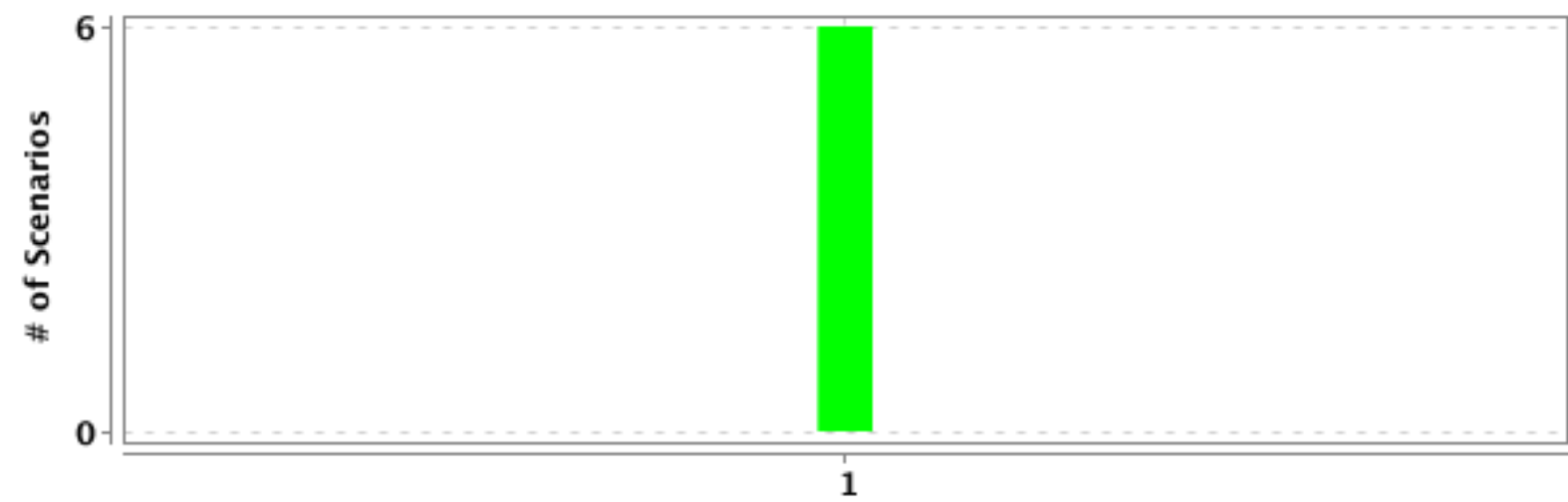
FAILED - 0

SKIPPED - 0

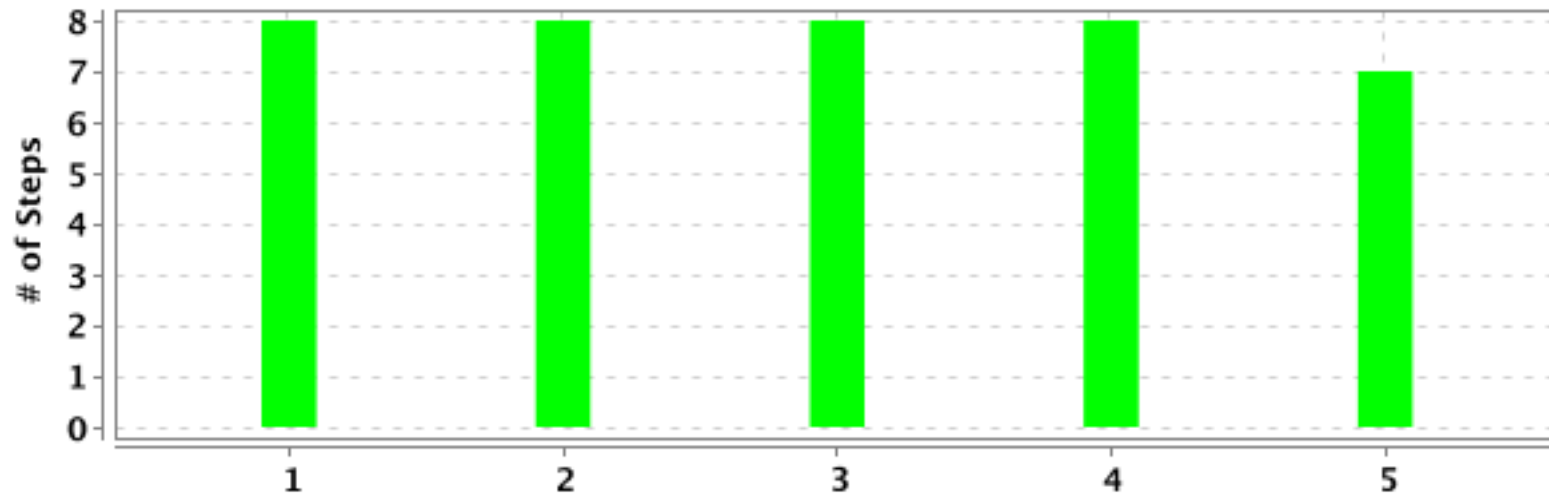


Feature		Scenario				Step			
Name	Duration	T	P	F	S	T	P	F	S
<u>Functional Dashboard Testing</u>	1 m 53.742 s	6	6	0	0	46	46	0	0

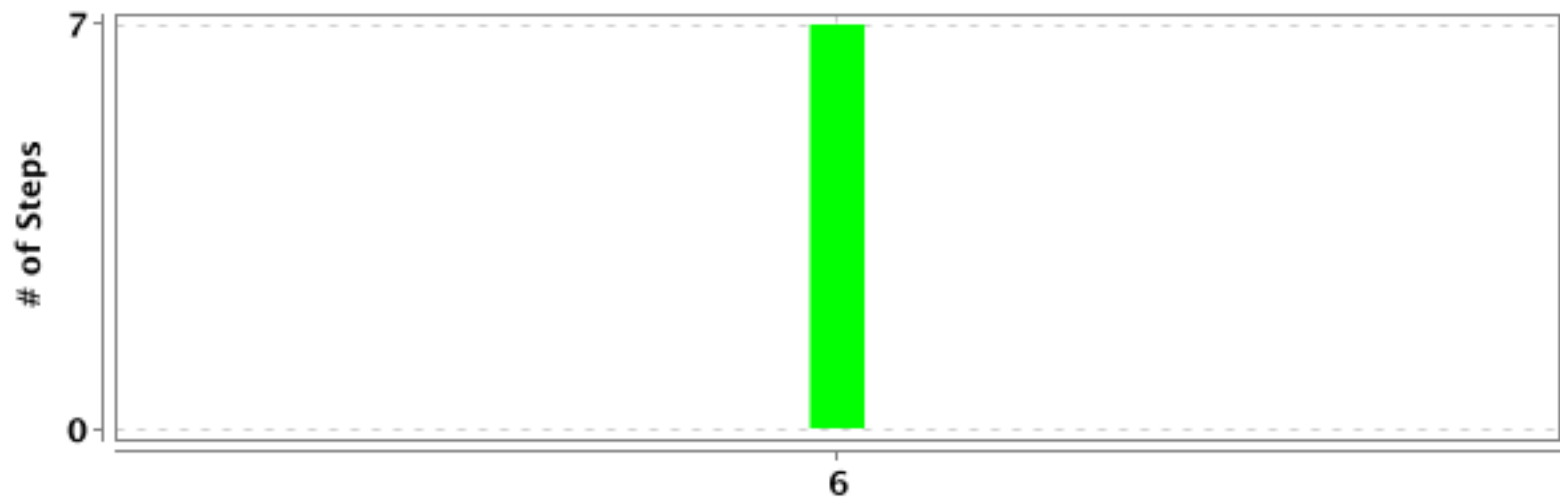
Tag	Scenario				Feature			
Name	T	P	F	S	T	P	F	S
@Dashboard-Feature	6	6	0	0	1	1	0	0
@TC_001(Positive)	1	1	0	0	1	1	0	0
@TC_002(Positive)	1	1	0	0	1	1	0	0
@TC_003(Positive)	1	1	0	0	1	1	0	0
@TC_004(Positive)	1	1	0	0	1	1	0	0
@TC_005(Positive)	1	1	0	0	1	1	0	0
@TC_006(Negative)	1	1	0	0	1	1	0	0



#	Feature Name	T	P	F	S	Duration
1	<u>Functional Dashboard Testing</u>	6	6	0	0	1 m 53.742 s


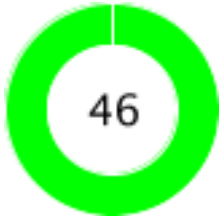


#	Feature Name	Scenario Name	T	P	F	S	Duration
1	<u>Functional Dashboard Testing</u>	<u>User Download The 2020 Chart Line With PNG Type Format On The Dashboard Menu</u>	8	8	0	0	21.577 s
2	<u>Functional Dashboard Testing</u>	<u>User Download The 2020 Chart Line With JPEG Type Format On The Dashboard Menu</u>	8	8	0	0	18.027 s
3	<u>Functional Dashboard Testing</u>	<u>User Download The 2020 ChartBar With PNG Type Format On The Dashboard Menu</u>	8	8	0	0	17.470 s
4	<u>Functional Dashboard Testing</u>	<u>User Download The 2020 ChartBar With JPG Type Format On The Dashboard Menu</u>	8	8	0	0	16.770 s
5	<u>Functional Dashboard Testing</u>	<u>User Set Top 5 Channel Transaction By Set Valid Start Date And Valid End Date On The Dashboard Menu</u>	7	7	0	0	17.410 s

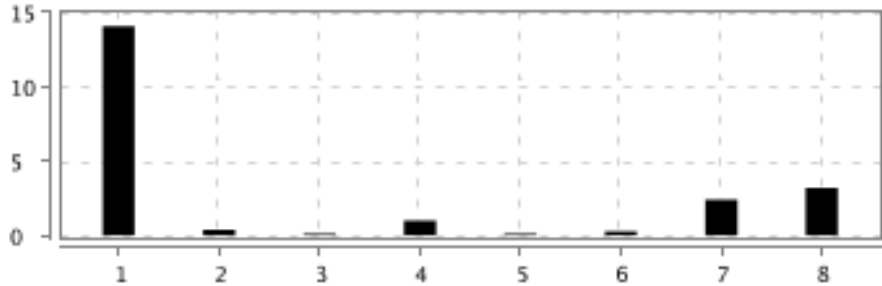



#	Feature Name	Scenario Name	T	P	F	S	Duration
6	<u>Functional Dashboard Testing</u>	<u>User Set Top 5 Channel Transaction By Set Start Date Exceeds End Date</u>	7	7	0	0	22.331 s

Functional Dashboard Testing

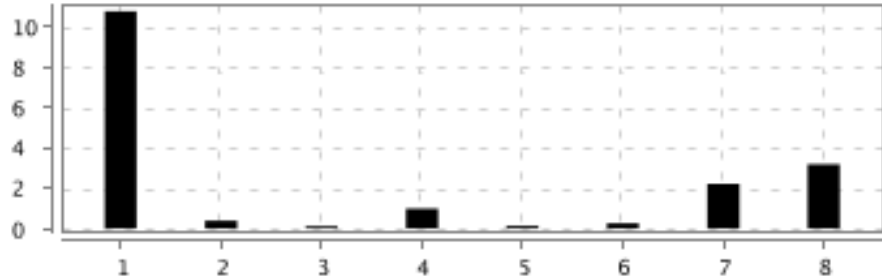

PASSED	DURATION - 1 m 53.742 s	Scenarios		Steps	
/ 6:22:40.754 AM // 6:24:34.496 AM /		Total - 6		Total - 46	
		Pass - 6		Pass - 46	
		Fail - 0		Fail - 0	
		Skip - 0		Skip - 0	

User Download The 2020 Chart Line With PNG Type Format On The Dashboard Menu

PASSED	DURATION - 21.577 s		Steps	
/ 6:22:40.757 AM // 6:23:02.334 AM /			Total - 8	
Functional Dashboard Testing			Pass - 8	
@Dashboard-Feature @TC_001(Positive)			Fail - 0	
		Skip - 0		

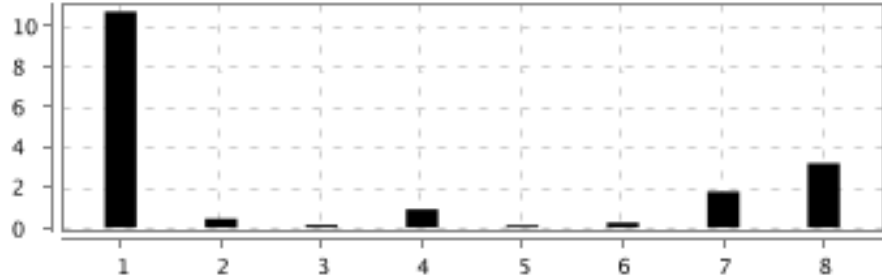

#	Step / Hook Details	Status	Duration
1	Given User already to login at "https://admin-tap.spesandbox.com/"	PASSED	14.058 s
2	When User click dashboardboard menu button	PASSED	0.382 s
3	And User click chart with line	PASSED	0.116 s
4	And User click dropdown of year chart button	PASSED	0.999 s
5	And User click 2020 years of chart transaction	PASSED	0.118 s
6	And User click dropdown download chart button	PASSED	0.270 s
7	And User click png format type button	PASSED	2.407 s
8	Then User success to download 2020 chart line png format file	PASSED	3.181 s

User Download The 2020 Chart Line With JPEG Type Format On The Dashboard Menu

<div>PASSED</div>	<div>DURATION - 18.027 s</div>	<div></div>	<div><div>Steps</div><div>Total - 8</div><div>Pass - 8</div><div>Fail - 0</div><div>Skip - 0</div></div>	<div></div>
<div>/ 6:23:02.371 AM // 6:23:20.398 AM /</div>				
<div>Functional Dashboard Testing</div>				
<div>@TC_002(Positive) @Dashboard-Feature</div>				

#	Step / Hook Details	Status	Duration
1	Given User already to login at "https://admin-tap.spesandbox.com/"	PASSED	10.747 s
2	When User click dashboardboard menu button	PASSED	0.392 s
3	And User click chart with line	PASSED	0.119 s
4	And User click dropdown of year chart button	PASSED	0.982 s
5	And User click 2020 years of chart transaction	PASSED	0.127 s
6	And User click dropdown download chart button	PASSED	0.265 s
7	And User click jpeg format type button	PASSED	2.211 s
8	Then User success to download 2020 chart line jpeg format file	PASSED	3.179 s

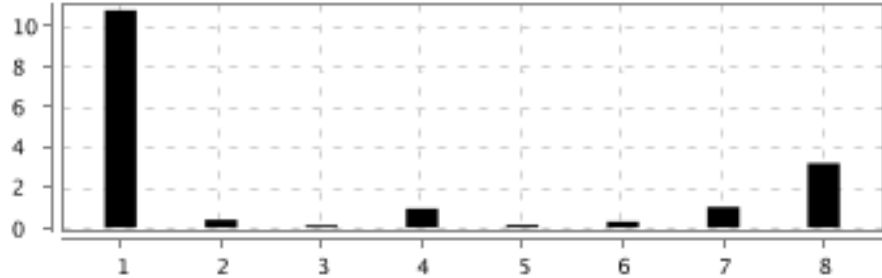

User Download The 2020 ChartBar With PNG Type Format On The Dashboard Menu

<div>PASSED</div>	<div>DURATION - 17.470 s</div>	<div></div>	<div>Steps</div> <div>Total - 8</div> <div>Pass - 8</div> <div>Fail - 0</div> <div>Skip - 0</div>	<div></div>
/ 6:23:20.427 AM // 6:23:37.897 AM /				
Functional Dashboard Testing				
@Dashboard-Feature @TC_003(Positive)				

#	Step / Hook Details	Status	Duration
1	Given User already to login at "https://admin-tap.spesandbox.com/"	PASSED	10.682 s
2	When User click dashboardboard menu button	PASSED	0.439 s
3	And User click chart with bar	PASSED	0.122 s
4	And User click dropdown of year chart button	PASSED	0.904 s
5	And User click 2020 years of chart transaction	PASSED	0.117 s

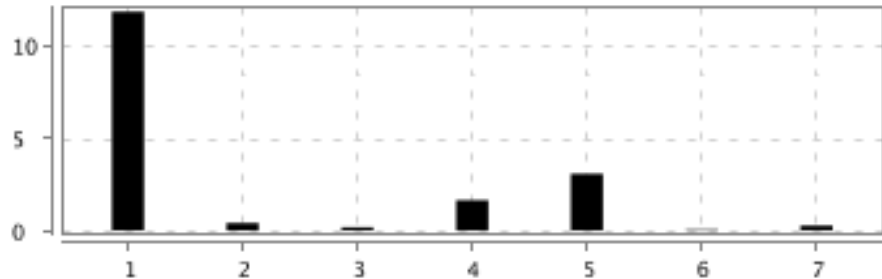

#	Step / Hook Details	Status	Duration
6	And User click dropdown download chart button	PASSED	0.237 s
7	And User click png format type button	PASSED	1.782 s
8	Then User success to download chart bar png format file	PASSED	3.176 s

User Download The 2020 ChartBar With JPG Type Format On The Dashboard Menu

PASSED	DURATION - 16.770 s		Steps Total - 8 Pass - 8 Fail - 0 Skip - 0	
/ 6:23:37.924 AM // 6:23:54.694 AM /				
Functional Dashboard Testing				
@Dashboard-Feature @TC_004(Positive)				

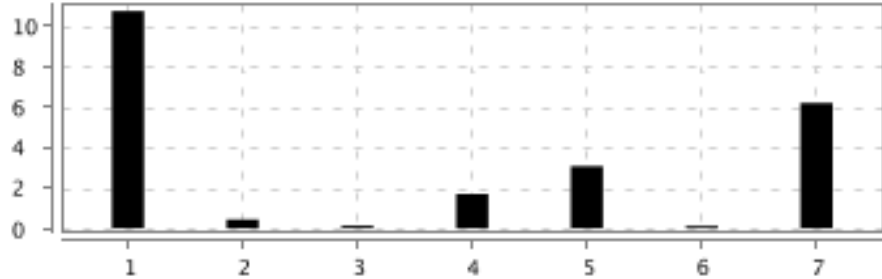

#	Step / Hook Details	Status	Duration
1	Given User already to login at "https://admin-tap.spesandbox.com/"	PASSED	10.735 s
2	When User click dashboardboard menu button	PASSED	0.381 s
3	And User click chart with bar	PASSED	0.112 s
4	And User click dropdown of year chart button	PASSED	0.928 s
5	And User click 2020 years of chart transaction	PASSED	0.123 s
6	And User click dropdown download chart button	PASSED	0.290 s
7	And User click jpeg format type button	PASSED	1.011 s
8	Then User success to download chart bar jpeg format file	PASSED	3.180 s

User Set Top 5 Channel Transaction By Set Valid Start Date And Valid End Date On The Dashboard Menu

PASSED	DURATION - 17.410 s		Steps Total - 7 Pass - 7 Fail - 0 Skip - 0	
/ 6:23:54.717 AM // 6:24:12.127 AM /				
Functional Dashboard Testing				
@Dashboard-Feature @TC_005(Positive)				

#	Step / Hook Details	Status	Duration
1	Given User already to login at "https://admin-tap.spesandbox.com/"	PASSED	11.808 s
2	When User click dashboardboard menu button	PASSED	0.401 s
3	And User click start date button	PASSED	0.174 s
4	And User pick valid start date	PASSED	1.635 s
5	And User click end date	PASSED	3.055 s
6	And User pick valid end date	PASSED	0.056 s
7	Then Data is showing	PASSED	0.270 s

User Set Top 5 Channel Transaction By Set Start Date Exceeds End Date

PASSED	DURATION - 22.331 s		<div>Steps</div> <div>Total - 7</div> <div>Pass - 7</div> <div>Fail - 0</div> <div>Skip - 0</div>	
/ 6:24:12.165 AM // 6:24:34.496 AM /				
Functional Dashboard Testing				
@Dashboard-Feature @TC_006(Negative)				

#	Step / Hook Details	Status	Duration
1	Given User already to login at "https://admin-tap.spesandbox.com/"	PASSED	10.717 s
2	When User click dashboardboard menu button	PASSED	0.441 s
3	And User click start date button	PASSED	0.128 s
4	And User pick invalid start date	PASSED	1.687 s
5	And User click end date	PASSED	3.061 s
6	And User pick valid end date	PASSED	0.107 s
7	Then showing alert pop up window "Tanggal Awal tidak boleh melebihi dari tanggal akhir"	PASSED	6.177 s