

CovidHealth Statistics 2020 - 2021: Visual summary for the 2 years of health trends, improving Covid Situation Expectancies.

While COVID-19 has been a crisis of many portion, It also represents opportunities to rapidly scale up global collaboration and new gap strategies for long period

This report represents the data on the human charge of the COVID pandemic, show up the importance of monitoring inconsistency and the urgency to produce, data collecton, analysis and reporting actionable and disaggregated data to get back on track to

Covid India Dashboard

State/UnionTerritory	Total Confirmed Cases	Total Cured	Total Deaths
Maharashtra	908892470	813788907	19314532
Karnataka	387597335	345648926	4819018
Kerala	344319045	311127643	1327754
Tamil Nadu	342829697	317067499	4731627
Andhra Pradesh	324146783	303427899	2475816
Uttar Pradesh	252843682	232529439	3347656
Delhi	236972842	224062704	4066907
West Bengal	209822848	195296839	3214840
Rajasthan	128998101	117312772	1159823
Chhattisgarh	128751782	117163544	1591126
Odisha	126408397	117984789	600149
Gujarat	114557615	103995131	1866811
Madhya Pradesh	108712983	100169697	1427780
Haryana	107408371	100010131	1166573
Bihar	106881540	100131380	756282
Assam	80418492	74011348	459575
Punjab	78999515	71108712	2216735
Telangana	69990668	64666267	400427
Jharkhand	49971564	46083978	569298
Jammu and Kashmir	46899925	42295048	686680
Uttarakhand	41179396	36684388	728512
Telangana	38162058	35544978	217455
Himachal Pradesh	23052151	20682770	371931
Goa	22280065	20224042	338359
Puducherry	15858688	14376916	249683
Tripura	11397656	10479169	124444
Manipur	9440912	8420223	122089
Chandigarh	8691806	7980284	119356
Arunachal Pradesh	5598324	5150519	19303
Meghalaya	5221064	4606548	66293
Nagaland	4089547	3628619	39420
Ladakh	3344131	3059045	38578
Sikkim	2315519	1983899	41530
Mizoram	1822190	1534630	5073
Andaman and Nicobar Islands	1675248	1589935	22624
Dadra and Nagar Haveli and	1566846	1470986	874
Daman and Diu			
Bihar****	1430909	1402468	18881
Lakshadweep	561459	471712	2178
Total	4353478074	3977194136	58726000

Month

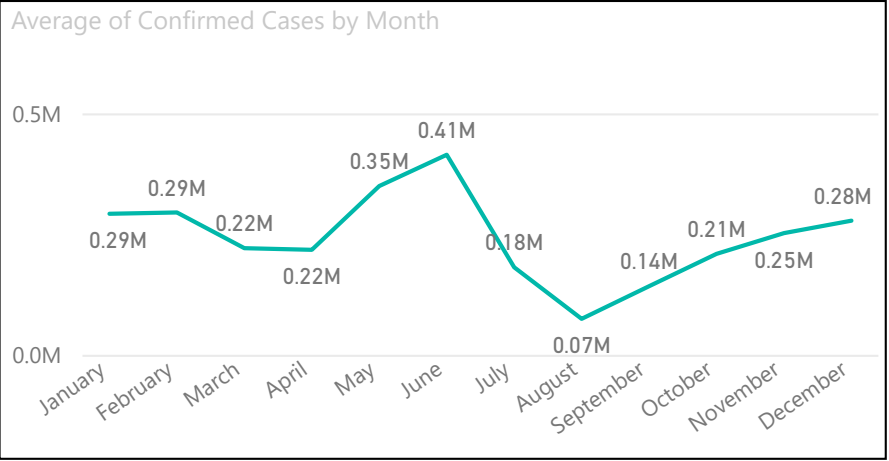
All

Year

All

State/UnionTerri...

All



Key influencers

Top segments

What influences Confirmed to

Increase

?

When...

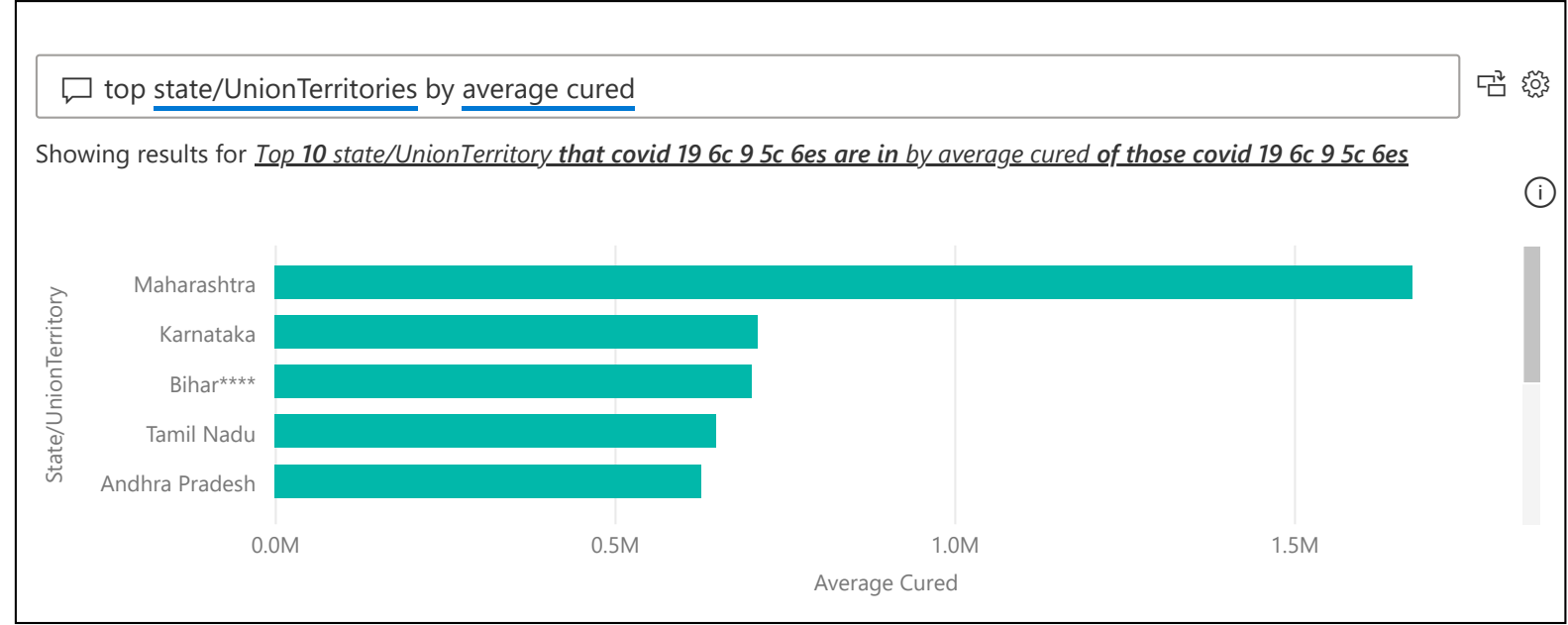
....the average of Confirmed increases by

Cured goes up 523503.51

538.6K

Deaths goes up 9367.54

28.7K



Covid India Dashboard

Total Confirmed Case

4353M

Total Deaths

59M

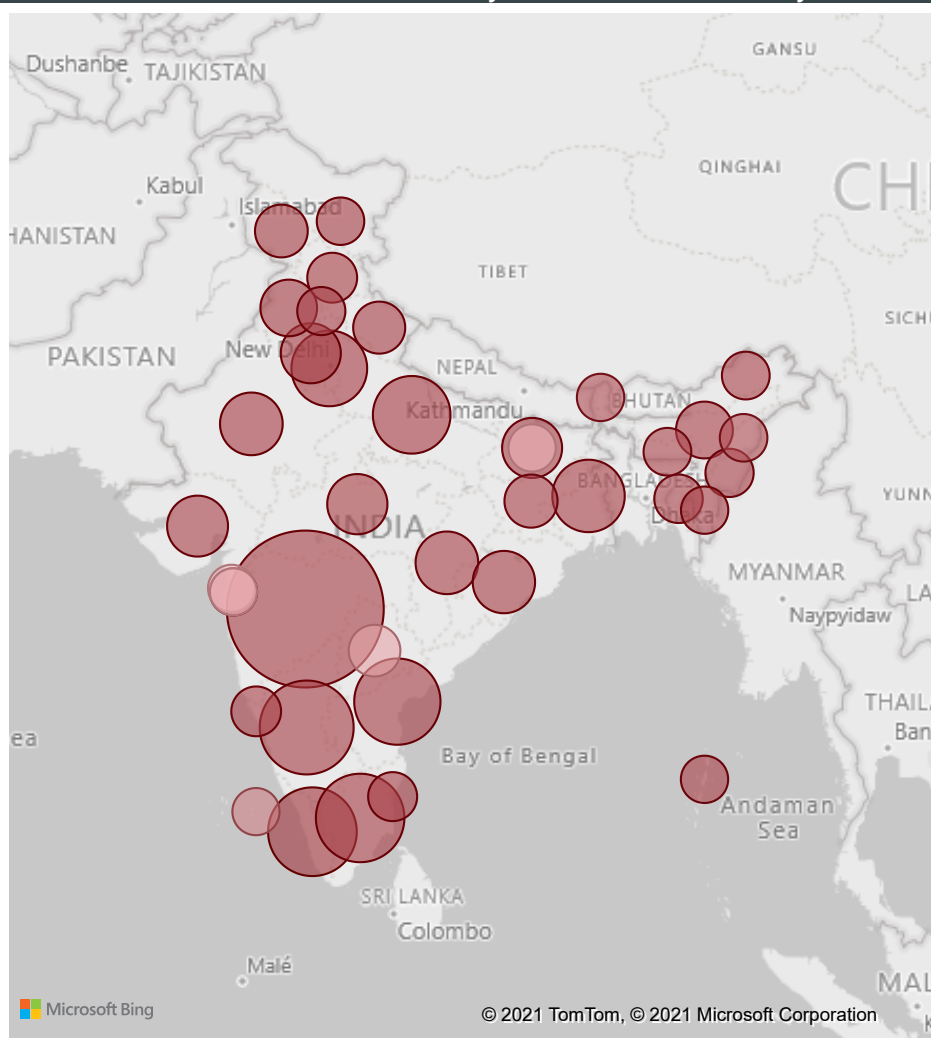
Total Cured

3977M

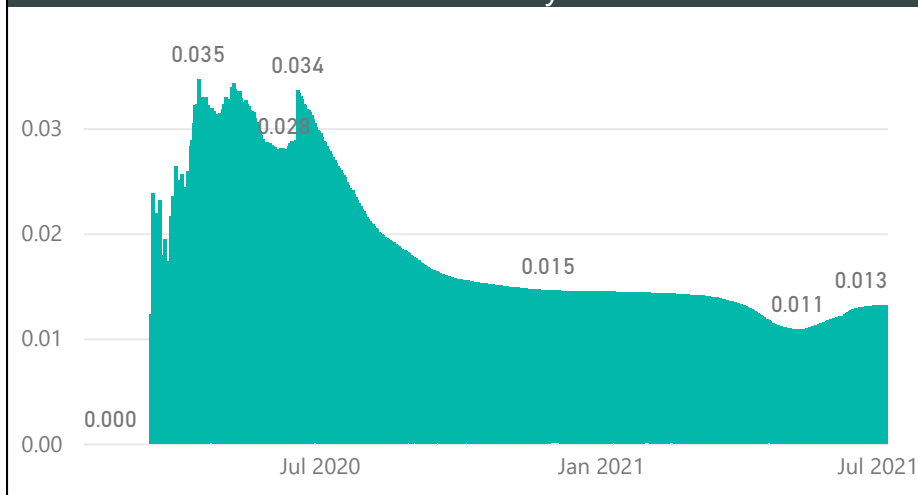
Death Ratio

0.01

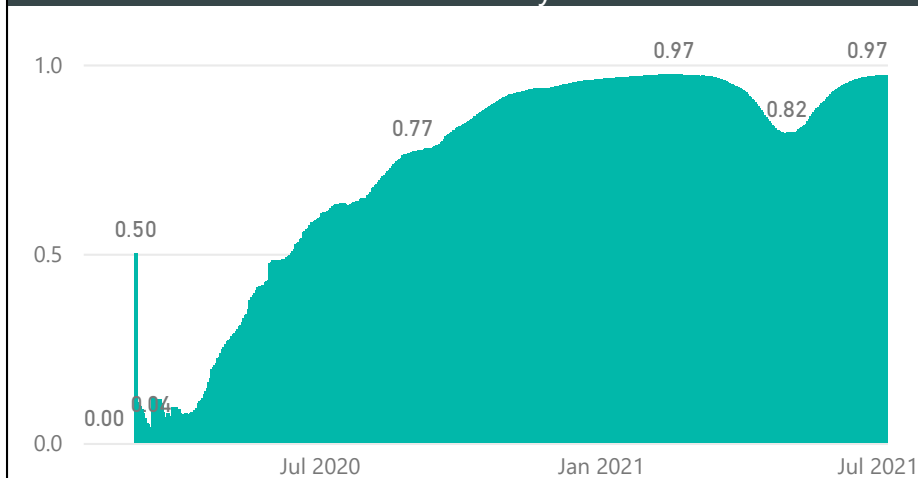
Total Confirmed Cases by State/Union Territory



Deaths Ratio by Date



Cured Ratio by Date



Total Confirmed Cases and Total Cured by State/Union Territory

