

Transform data

Refresh

Queries

New visual

Text box

More visuals

Insert

New visual calculation

New measure

Quick measure

Calculations

Sensitivity

Sensitivity

Publish

Prep data for Copilot AI

Share

Copilot

Share

Company Beverage Sales
2021–2023

Total Orders

Monday

1286K

Tuesday

1284K

Wednesday

1285K

Thursday

1283K

Friday

1287K

Saturday

1291K

Sunday

1285K

Total Revenue

2021

380M €

2022

395M €

2023

402M €

Order Count per Product Category

2.25M (24.98%)

2.25M (25.02%)

2.25M (25%)

2.25M (25%)

Category

Alcoholic Beverages

Water

Juices

Soft Drinks

130.74 €

Average Order Price

8,999,910

Total Orders

1,176,681,163 €

Total Revenue

Visualizations

Build visual

Filters

Values

Drill through

Cross-report

Keep all filters

Add drill-through fields here

Data

Search

synthetic_beverage_sa...

Page 1

Page 2

Page 3

Page 4

Page 5

Page 1 of 5

78%

Year, Quarter

2021

2022

2023

Clear all slicers

Customer Type

B2B

B2C

Order Analysis in Each State

State	Total Orders	Total Revenue	Average Product Count per Order	Average Unit Price
Hamburg	604054	82,470,771.98 €	23.72	5.94 €
Hessen	547225	78,400,110.19 €	24.93	5.91 €
Saarland	573596	78,390,587.15 €	24.03	5.87 €
Rheinland-Pfalz	577967	75,838,676.99 €	23.53	5.69 €
Mecklenburg-Vorpommern	544936	75,517,247.16 €	24.31	5.85 €
Thüringen	562554	75,324,865.47 €	23.23	5.92 €
Berlin	547405	74,567,927.53 €	23.51	5.93 €
Bayern	556069	72,825,399.18 €	22.80	5.90 €
Total	8999910	1,176,681,163.35 €	23.14	5.82 €

Visualizations

Build visual

Filters

Values

Drill through

Cross-report

Keep all filters

Add drill-through fields here

Data

Search

synthetic_beverage_sa...

Page 1

Page 2

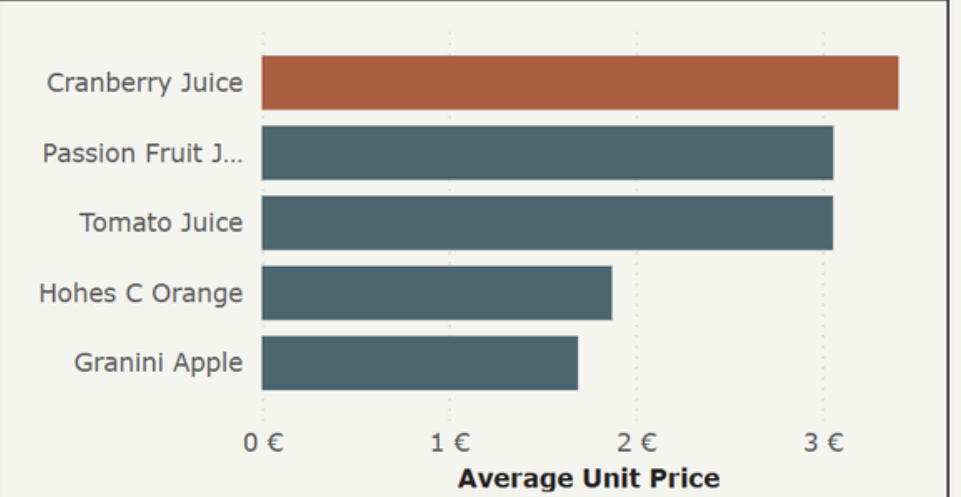
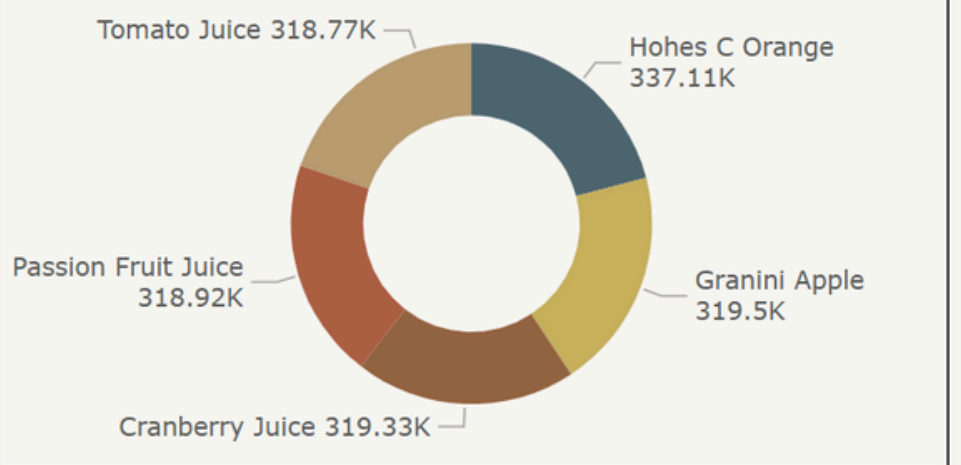
Page 3

Page 4

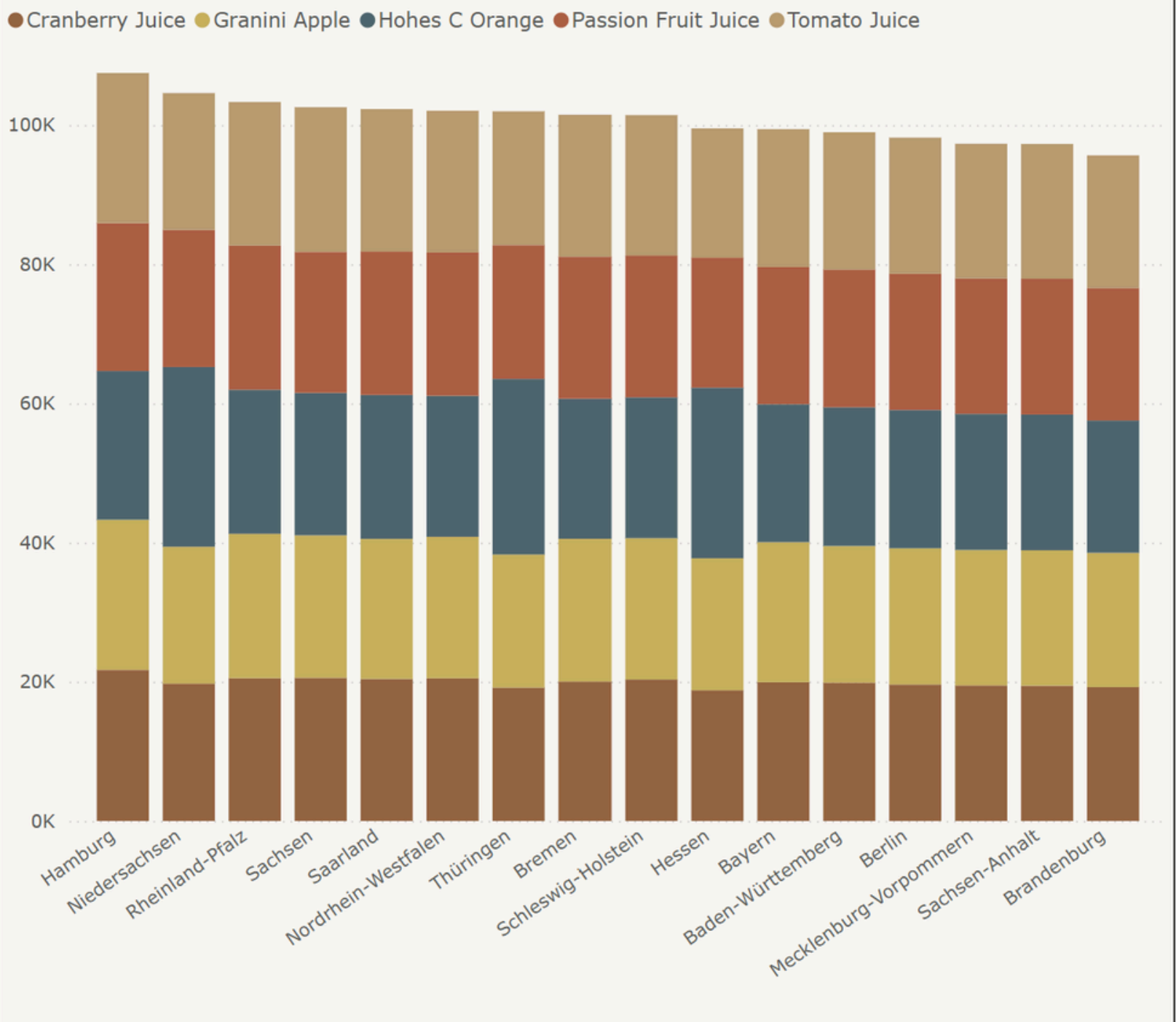
Page 5

+

Top 5 Products



Top Products Sold by Region



Visualizations

Build visual

Filters

Values

Drill through

Cross-report

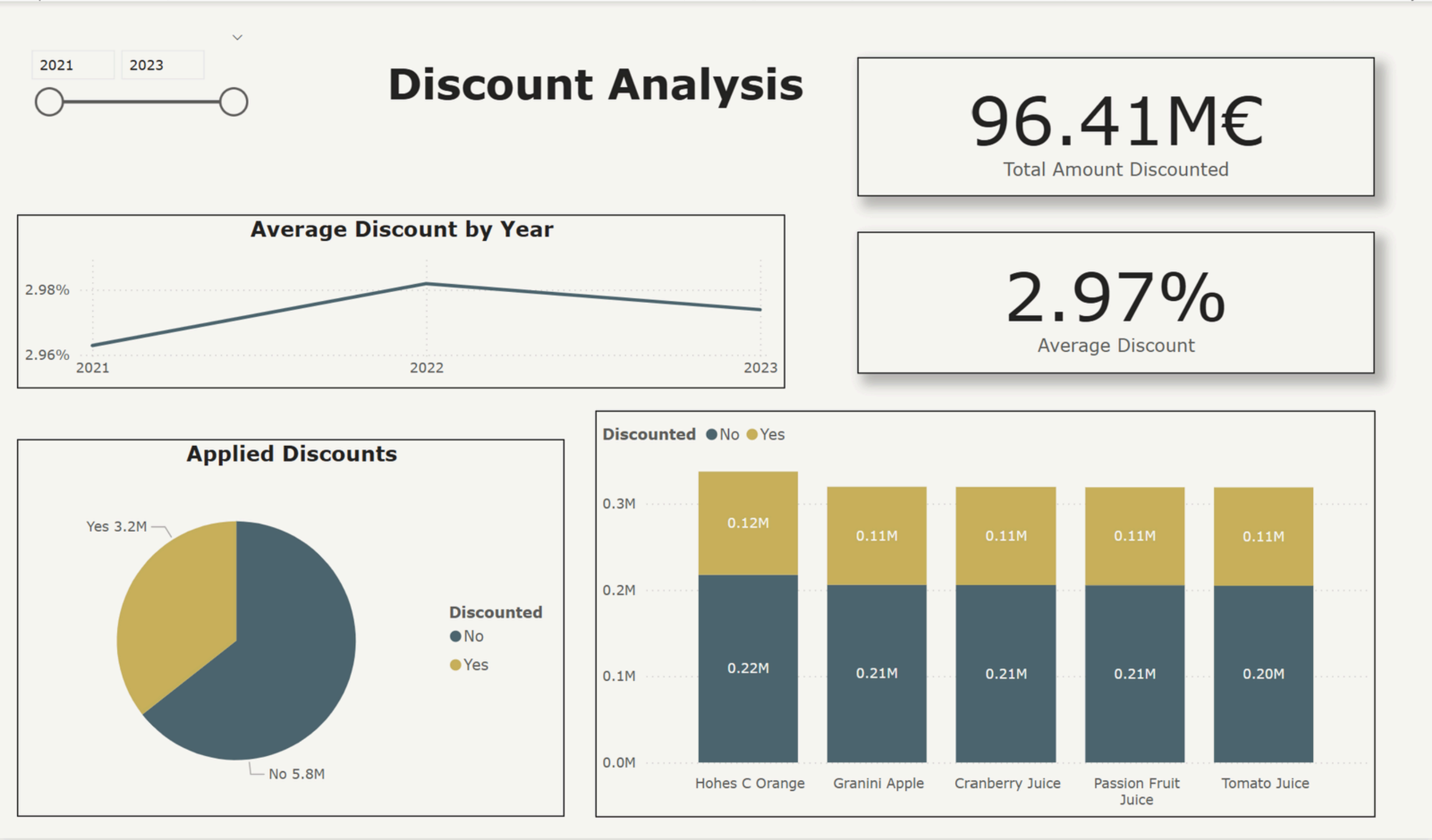
Keep all filters

Add drill-through fields here

Data

Search

synthetic_beverage_sa...



Visualizations

Build visual

Filters

Values

Drill through

Cross-report

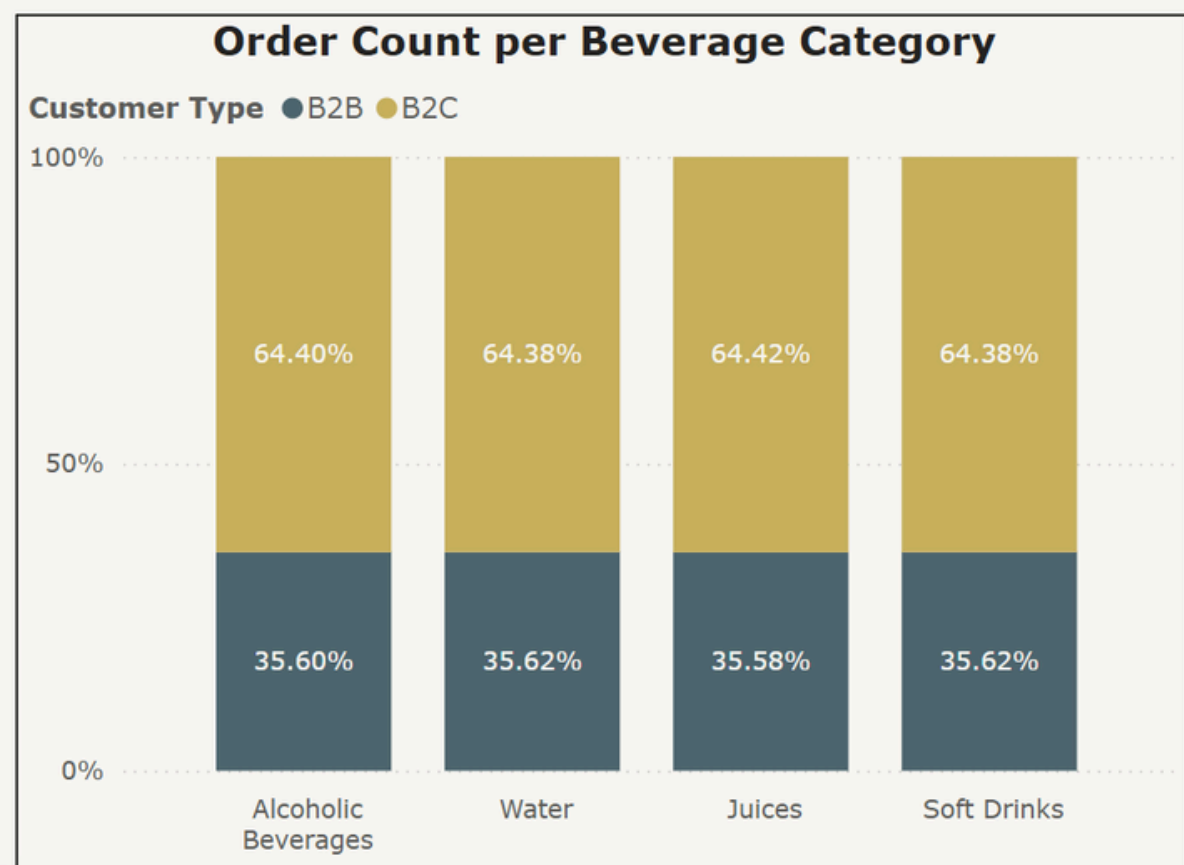
Keep all filters

Add drill-through fields here

Data

Search

synthetic_beverage_sa...






◀ ▶

Page 1

Page 2

Page 3

Page 4

Page 5 ^x

+