

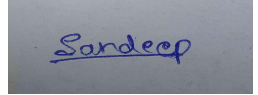




GURU GOBIND SINGH INDRAPRASTHA UNIVERSITY
[GGSIPU CET ADMISSION 2021-22]

ADMIT CARD (Copy 1)

Programme Applied	GGSIPU Bachelor of Computer Applications 2021		
Roll No.	111146216146		
Application Reference No.	114210812469		
Name of the Candidate	SANDEEP KUMAR		
Date of Birth	30-11-2002		
Category Applied	General		
PwD (Yes/No)	No	Scribe (Yes/No)	N.A
Date & Day of Examination	28 August 2021 & Saturday		
Reporting Time / Session	3:30 PM / Session 3		
Main Gate Closing Time	4:30 PM		
Examination Time	5:00 PM - 7:30 PM		
Venue/Examination Centre	iON Digital Zone iDZ 2 Sector 62 C30/7A, SECTOR 62, , Noida, Uttar Pradesh, India - 201309		

----- ✂ -----


CUT HERE (Copy 1 to be submitted to the Exam Centre Incharge. Copy 2 to be retained by the candidate)


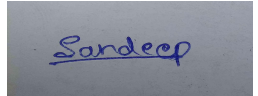
----- ✂ -----



GURU GOBIND SINGH INDRAPRASTHA UNIVERSITY
[GGSIPU CET ADMISSION 2021-22]

ADMIT CARD (Copy 2)

Programme Applied	GGSIPU Bachelor of Computer Applications 2021		
Roll No.	111146216146		
Application Reference No.	114210812469		
Name of the Candidate	SANDEEP KUMAR		
Date of Birth	30-11-2002		
Category Applied	General		
PwD (Yes/No)	No	Scribe (Yes/No)	N.A
Date & Day of Examination	28 August 2021 & Saturday		
Reporting Time / Session	3:30 PM / Session 3		
Main Gate Closing Time	4:30 PM		
Examination Time	5:00 PM - 7:30 PM		
Venue/Examination Centre	iON Digital Zone iDZ 2 Sector 62 C30/7A, SECTOR 62, , Noida, Uttar Pradesh, India - 201309		

----- ✂ -----

CUT HERE (Copy 1 to be submitted to the Exam Centre Incharge. Copy 2 to be retained by the candidate)

----- ✂ -----

The important instructions / guidelines for appearing in the CET online Computer Based Test & Covid-19 are given on next pages. Therefore, the candidate advised to download all page of this admit card.

GUIDELINES / INSTRUCTIONS FOR GGSIPU CET ADMISSION 2021-22

PLEASE READ THE FOLLOWING IMPORTANT INSTRUCTIONS CAREFULLY Things to be brought compulsorily for admission to test/examination centre

- | | |
|----------------------------------|---|
| ✓ Printed copy of e-Admit Card | ✓ Original Photo ID proof as mentioned below instruction |
| ✓ Face Mask & Hand Glove | ✓ Blue ball Pen for rough work & PET water bottle (transparent) |
| ✓ Personal hand sanitizer (50ml) | ✓ 2 Passport size photographs |

1. Candidates who have successfully registered for CETs, the E-Admit Cards will be made available on GGSIPU website: <http://www.ipu.ac.in> for downloading and printing by candidates. You are advised to bring 02 recent passport size colored photographs to the examination Centre on day of examination. The Link for downloading E-Admit Card will also be provided in the registered E-mail ID of the candidates.
2. The candidate must bring print out of the E-Admit Card to the allocated examination centre on the Date and Time mentioned along with at least one valid ORIGINAL PHOTO IDENTIFICATION CARD viz. Voter Identity Card, Driving License, PAN Card, Passport, Aadhaar Card, Employer ID (Government) issued by Government Authorities. **(NO COLOUR PHOTOCOPY / SCANNED COPY / SOFT COPY OF THE IDENTITY CARD SHALL BE ACCEPTED UNDER ANY CIRCUMSTANCES)**. No candidate will be allowed entry without valid E-Admit Card and Photo Identification Card (in original). Please retain 2nd copy of this E-Admit Card carefully for future records.
3. The candidates should check the particulars viz., Name, Date of Birth, Category, Sub-category, etc. mentioned in E-Admit Card carefully and also eligibility in all respects as per admission process in **Admission Brochure**. Your candidature in the whole admission process is **"PURELY PROVISIONAL"** pending scrutiny of your eligibility as mentioned in the **Admission Brochure** for the programme. In case, it is found at any stage of selection that the candidate does not fulfill the eligibility criteria and any information provided by the candidate is found to be false or is not in conformity with the eligibility criteria mentioned in the Admission Brochure including Age, Caste Category, Sub-Category, Application Fee, Educational Qualification, etc. the candidature of such a candidate will be rejected at any stage of admission process and even after admission.
4. **NO REQUESTS FOR CHANGE IN EXAMINATION DATE/SESSION/CENTRE WILL BE CONSIDERED UNDER ANY CIRCUMSTANCES.**
5. The candidate is required to report at examination centre as per reporting time given above. Candidates are advised to reach their allotted examination centre before reporting time as mentioned in E-Admit Card so that entry formalities i.e. Thermal Scanning, Bar Code Scanning and Photography can be done prior to allotment of computer node for appearing in examination. The entry gates of examination centre will be closed before half an hour before commencement of Computer Based Test. **NO LATE ENTRY IS ALLOWED UNDER ANY CIRCUMSTANCES.**
6. Candidates are strictly advised not to carry any electronic devices viz., Electronic gadgets, earphones or microphones, all type of watches, electronic or non-electronic communication devices, hand bags, purse, calculator, log tables/pager, digital diary, book/notes and any type of metallic items etc. inside the Examination Centre which are strictly prohibited in the examination centre. If any candidate is found in possession of any of these devices/documents, his/her candidature is liable to be disqualified. Candidates are also advised not to bring any valuable/ costly items or jewelry to the examination centre as arrangement of safe keeping of the same cannot be assured and exam centre will not be responsible for safe custody, loss or theft. You are advised to see 'Additional Instruction for Candidates due to COVID-19' for showing the risk factor through Arogya Setu App in your Mobile Phone at the entrance of the Examination Centre.
7. Once the Capturing of Photograph is done at Registration Desk of exam centre, the Candidate should proceed to the allocated computer node and should not leave the Examination Hall/Room till the Computer Based Test is over. After the Computer Based Test is over, the candidates must appear for photography before leaving the computer lab.
8. The User ID and Password for the Computer Based Test (CBT) will be provided to the Candidate 10 minutes before the commencement of examination at their respective computer terminal. The Candidate will be required to enter Login ID and Password which will be provided at examination centre to appear for Computer Based Test. Please ensure that your name, photograph appearing on the computer screen are correct after Login.
9. The questions will be only in English for all the programmes. except for B.Ed. programme which will be in bilingual i.e. English & Hindi.
10. For rough work, candidates should bring at least two transparent blue ball pens.
11. Anyone found to be disclosing, publishing, reproducing, transmitting, storing or facilitating transmission and storage of test contents in any form or any information therein in whole or part thereof or by any means i.e., verbal or written, electronic or mechanical or taking away the rough papers supplied in the examination centre or found to be in unauthorized possession of test content will be considered as serious misconduct and will be debarred/disqualified from examination. GGSIPU will take disciplinary and legal action as per rules and such cases will be reported to police, if necessary. Candidates must also refrain from creating any obstruction during the conduct of examination. If any candidate is found obstructing the conduct of the examination or creating disturbances at the examination venue, his/her candidature shall be summarily cancelled. Such candidate shall also be liable to be debarred from future examinations of the GGSIPU and legal proceedings could be initiated against him/her.
12. Persons with disability of 40% or more opted for his or her own scribe for marking responses (answers) on their behalf, has to produce original medical certificate issued by competent medical authority regarding such disability at the time of entry to the examination centre. All the candidates with disabilities will be allowed "compensatory time" of 50 minutes (over and above the normal duration of examination i.e., 2:30 Hrs.). A scribe declaration form will be provided on the GGSIPU website, which is to be downloaded, filled and brought to the examination centre along with admit card on the day of examination.

13. Any query/objection related to any question and its option(s)/answer by the candidates will be addressed by payment of Rs. 200/- per question only through ONLINE 'Objection Link' which will be available for 3 days at GGSIPU website: <http://www.ipu.ac.in> after the closing date of the examination. The communication in this regard will be sent to all the candidates, who have attended the CBT on their registered Email IDs and through mobile alerts. Any representation thereafter, in this regard will not be entertained. Objection/complaint received through any other mode of communication/ channel will not be entertained under any circumstances.
14. A link will also be available on the GGSIPU website for online Mock Test. The mock test facility is only for practice purpose and in order to familiarize with the Computer Based Test. It is clarified that mock test is purely for practice purpose and not the actual of CBT.
15. The candidate should regularly visit GGSIPU website <http://www.ipu.ac.in> for latest updates through notifications, instructions, circulars related to this admission process.
16. The candidate should retain 2nd copy of this E–Admit Card carefully for future records as the same is required to be produced at the time of counseling and verification of documents.
17. No travelling expenses will be admissible for appearing in Computer Based Test.
18. The CBT will be of 150 Minutes and shall consist of Objective Type 100 Questions with 4 Multiple Choice Responses (Answers) out of which candidate has to choose one correct response (answer) only. Each question shall carry Four Marks. **There shall be negative marking of one mark for every wrong answer.**
19. Candidates are also advised to read the “Online Examination Instructions” carefully for computer based test/exam available with this E-Admit Card at last page.

ADDITIONAL INSTRUCTIONS FOR CANDIDATES DUE TO COVID-19

1. Candidate must maintain social distancing starting from point of entry in the exam venue till his/her exit from the exam venue and follow the Signages / Notice Board.
2. Candidates are requested to follow Social Distancing Norm at the test center. In case Candidate is having COVID-19 symptom, in that case he/ shall be allowed to appear in CBT in a separate Isolation Lab/ Hall.
3. Candidate must bring their own Face Mask, Hand Gloves, personal hand sanitizer (50ml), transparent blue ball pen, PET water Bottle (transparent) and the exam related documents (Admit Card, Photo ID Card etc.). No other items will be permitted inside exam Lab/Hall.
4. Candidate must have Aarogya Setu App installed on his mobile phone. The Aarogya Setu dashboard must show candidate's risk factor. Candidate will have to show this dashboard to the Security Guard at the entry into the exam venue. **THIS IS MANDATORY**. In case a candidate does not have a smart phone, he/she will have to bring in a signed declaration to this effect (self-declaration is given below with this Admit Card) and show the same to the Security Guard at the entry into the exam venue.
5. Temperature of a candidates will be checked at the entry to the exam venue via a Thermo Gun.
6. Candidate's Roll Number and the Lab Number' will **NOT** be displayed outside the exam venue, but the same will be provided to the candidates individually at the time of entry to the exam venue after their Admit Card and ID verification.
7. Candidates needs to follow directions given by Examination Centre representatives in order to observe social distancing at the entry point.
8. At registration desk, the candidate will be directed to sanitize his / her hands using sanitizer after which Photograph will be captured during the registration process.
9. Candidates will be under CCTV surveillances from entry to exit in the examination premises.
10. Candidate is required to report at the exam venue strictly as per the time slot mentioned in the admit card which will also be informed via SMS on their registered mobile number prior to exam date. It is expected that candidate strictly adhere to this time slot – as entry into the test centre will be provided based upon the individual's time slot ONLY.

----- ✂ ----- CUT HERE (below declaration of candidate shall be handed to centre representative/invigilator) ----- ✂ -----

Self-Declaration

I the undersigned hereby declare that, I don't carry Mobile Phone with “Arogya Setu” App for displaying the risk factor at the Exam Centre. I further certify to the best of my knowledge & belief that I have NOT tested Positive for corona virus or identified as potential carrier of COVID or having following symptoms:






Cough	<input type="checkbox"/>	Fever	<input type="checkbox"/>
Cold / Runny Nose	<input type="checkbox"/>	Breathing Problem	<input type="checkbox"/>

Candidate Name : _____
Candidate Roll No. : _____
Date of Examination : _____
Exam Center Name : _____

Signature of Candidate _____

ONLINE EXAMINATION INSTRUCTIONS (for CBT)

1. Total duration of examination is as mentioned in the E-Admit card.
2. The clock will be set at the server. The countdown timer in the top right corner of screen will display the remaining time available for you to complete the examination. When the timer reaches zero, the examination will end by itself. You will not be required to end or submit your examination.
3. The Question Palette displayed on the right side of screen will show the status of each question using one of the following symbols:

-  You have not visited the question yet.
-  You have not answered the question.
-  You have answered the question.
-  You have NOT answered the question, but have marked the question for review.
-  The question(s) "Answered and Marked for Review" will **not** be considered for evaluation.

*The **Marked for Review** status for a question simply indicates that you would like to look at that question again. If a question is answered and **Marked for Review**, your answer for that question will not be considered in the evaluation since there is negative marking for each wrong answer.*

Navigating to a Question :

4. To answer a question, do the following:
 - a. Click on the question number in the Question Palette to go to that question directly.
 - b. Click on **Save & Next** to save your answer for the current question and then go to the next question.
 - c. Click on **Mark for Review & Next** to save your answer for the current question, mark it for review, and then go to the next question.
 - d. **Caution:** Note that your answer for the current question will be not be saved, if you navigate to another question directly (**without saving the answer**) by clicking on its question number.

Answering a Question :

5. Procedure for answering a multiple choice type question:
 - a. To select your answer, click on the button of one of the options.
 - b. To deselect your chosen answer, click on the button of the chosen option again or click on the **Clear Response** button.
 - c. To change your chosen answer, click on the button of another option
 - d. To save your answer, you MUST click on the **Save & Next** button.
 - e. *To mark the question for review, click on the **Mark for Review & Next** button. If an answer is selected for a question that is **Marked for Review**, that answer will not be considered in the evaluation since there is negative marking for each wrong answer.*