

Hadoop Installation Steps

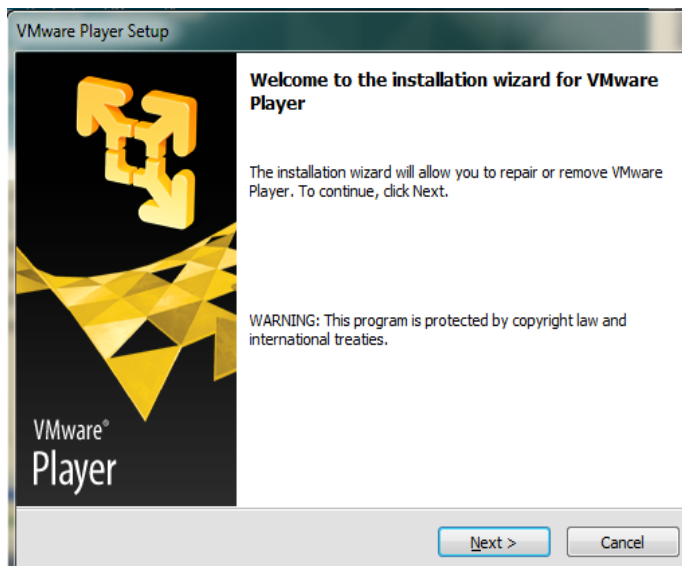
VMware player: <https://www.vmware.com/tryvmware/?p=player>

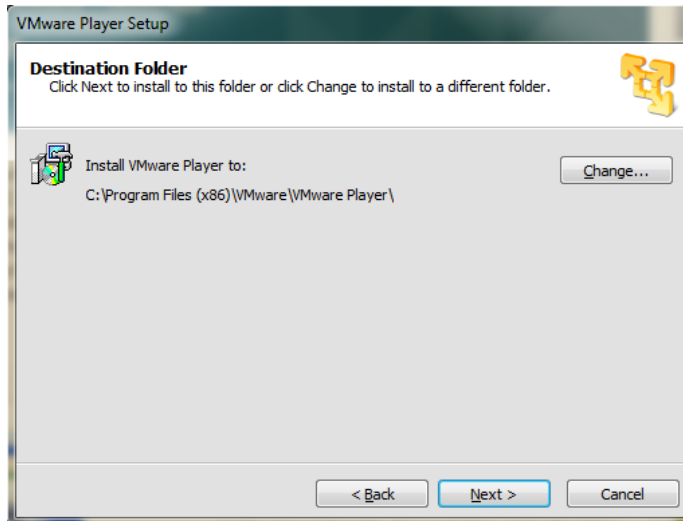
Cloudera CDH3 Setup file:

Download the Cloudera VM file from **any** of the below link.

- <https://docs.google.com/file/d/0B-P02gj6T2mTGZKS3JzUTM3bjA/edit?usp=sharing>
- <https://docs.google.com/file/d/0B-P02gj6T2mSUllcmhldlZiM0E/edit?usp=sharing>
- <https://docs.google.com/file/d/0B-P02gj6T2mVktSWHdXN3ktRWc/edit?usp=sharing>
- <https://docs.google.com/file/d/0B-P02gj6T2mSXF2SUEyMS1wVDA/edit?usp=sharing>
- <https://docs.google.com/file/d/0B-P02gj6T2mS1FtNG9sUzhzcWc/edit?usp=sharing>
- <https://docs.google.com/file/d/0B-P02gj6T2mOGFfaE52RjNuenc/edit?usp=sharing>
- <https://docs.google.com/file/d/0B-P02gj6T2mOTVhaDlFVUIQaDQ/edit?usp=sharing>
- <https://docs.google.com/file/d/0B-P02gj6T2mQkZJNS1ftUVtMEE/edit?usp=sharing>
- <https://docs.google.com/file/d/0B-P02gj6T2mZ1JaZEp6T2xYYTg/edit?usp=sharing>
- <https://docs.google.com/file/d/0B-P02gj6T2mcHhBeE5WV2JielE/edit?usp=sharing>

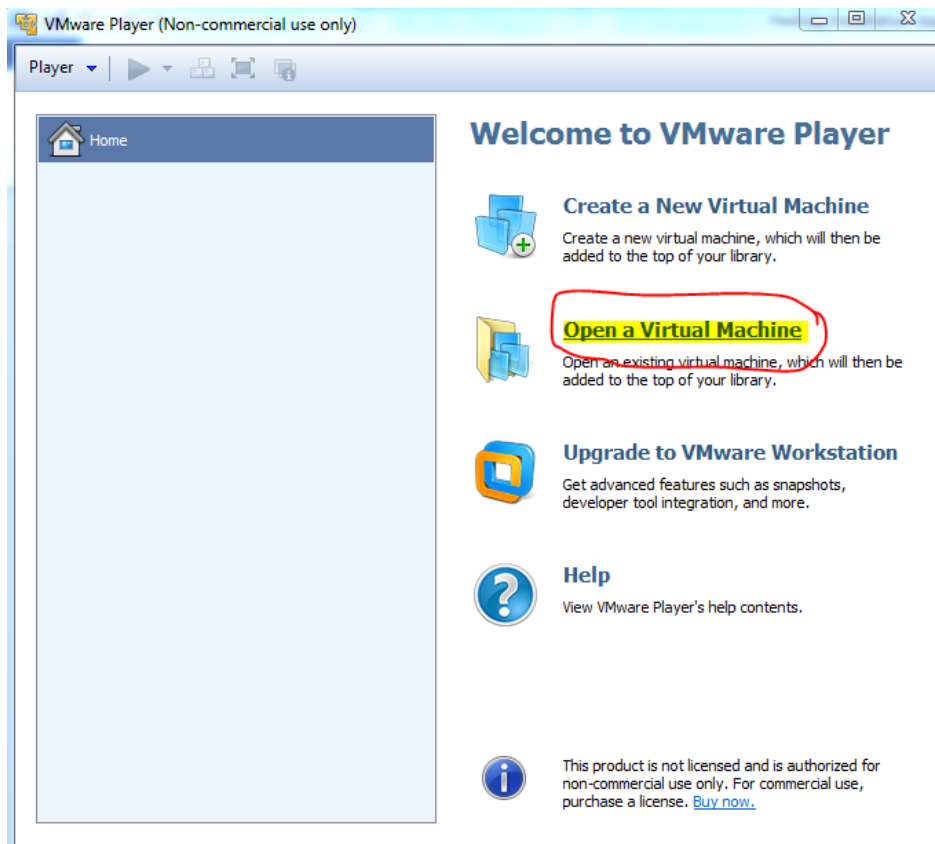
Step 1: Download the “VMware player” from the link shown above and install it.



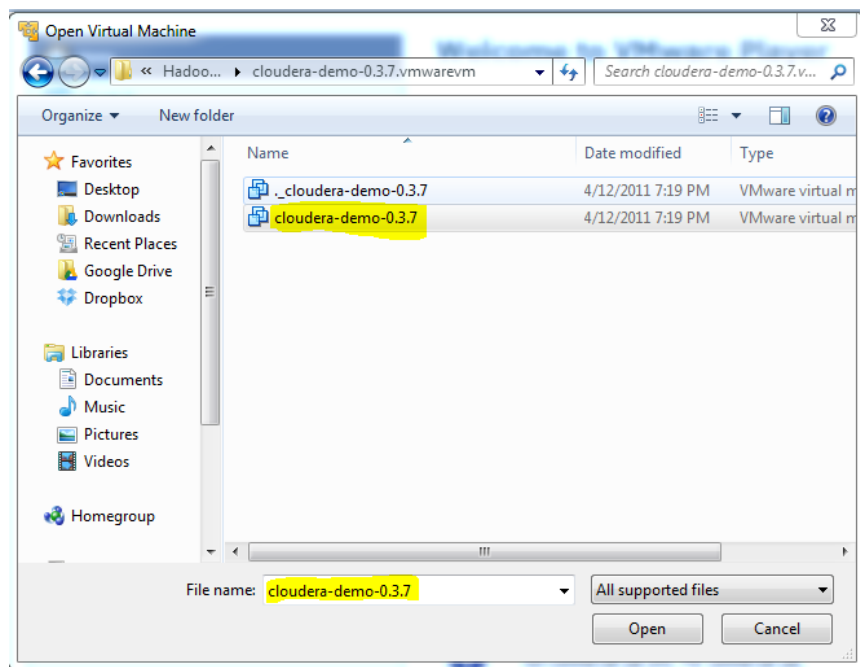


Step 3: Download the “Cloudera Setup File” from the links shown above and extract that zipped file on your hard drive.

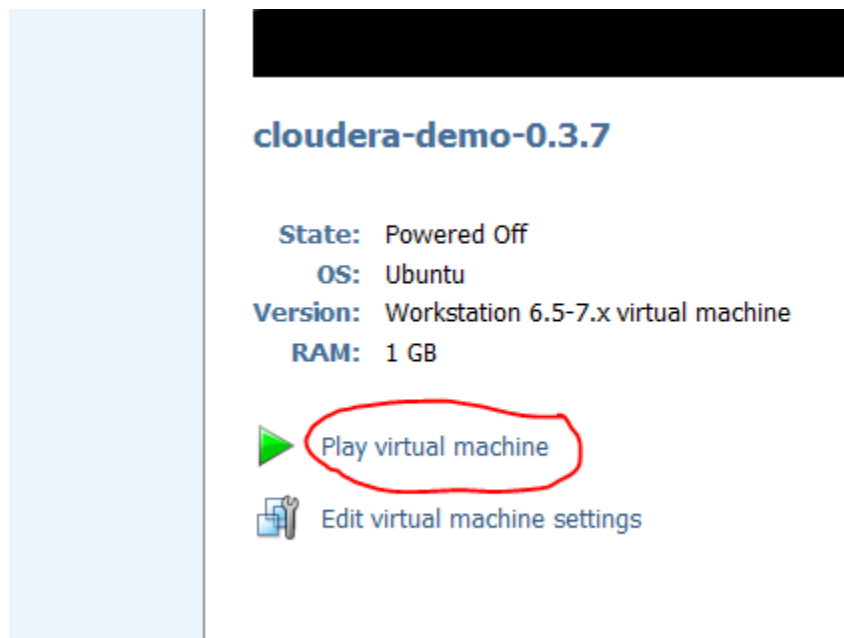
Start VMPlayer and click open a Virtual Machine.



Browse the extracted folder.



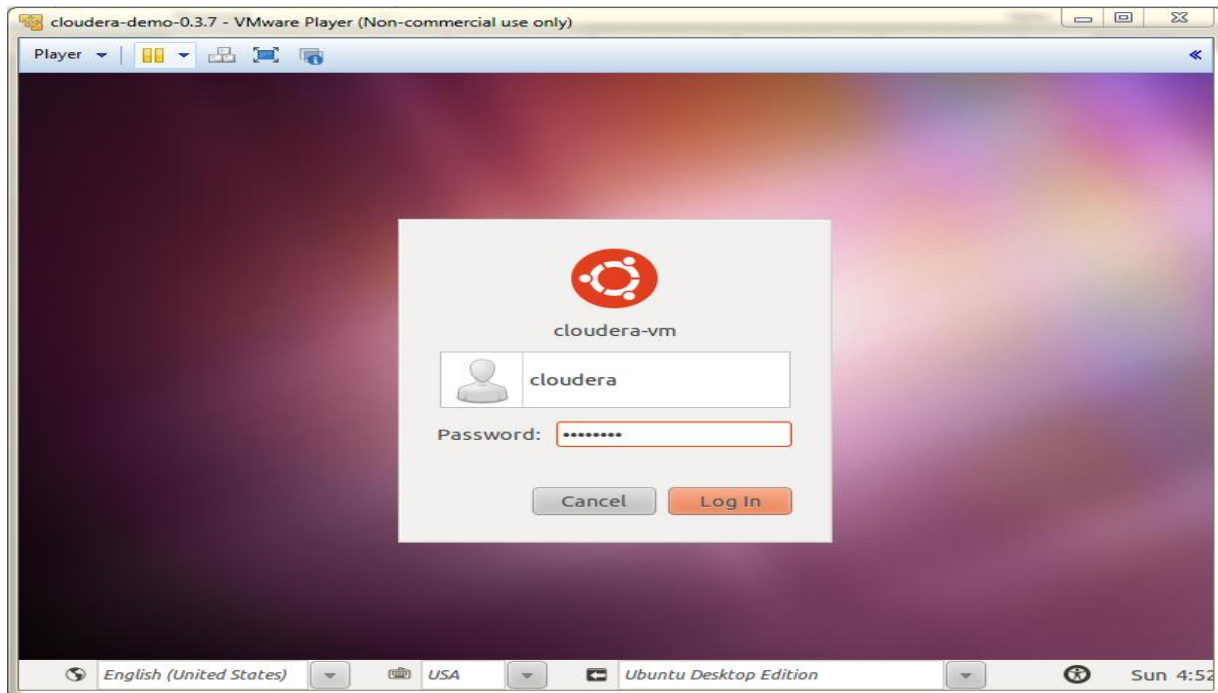
Click on play virtual machine.



Login as:

a. Username - **cloudera**

b. Password - **cloudera**



Step 4: Download the list of Hadoop commands for reference from the following link: http://hadoop.apache.org/docs/r1.0.4/commands_manual.pdf

Don't be afraid of this file, all important Hadoop commands will be explained in the class.