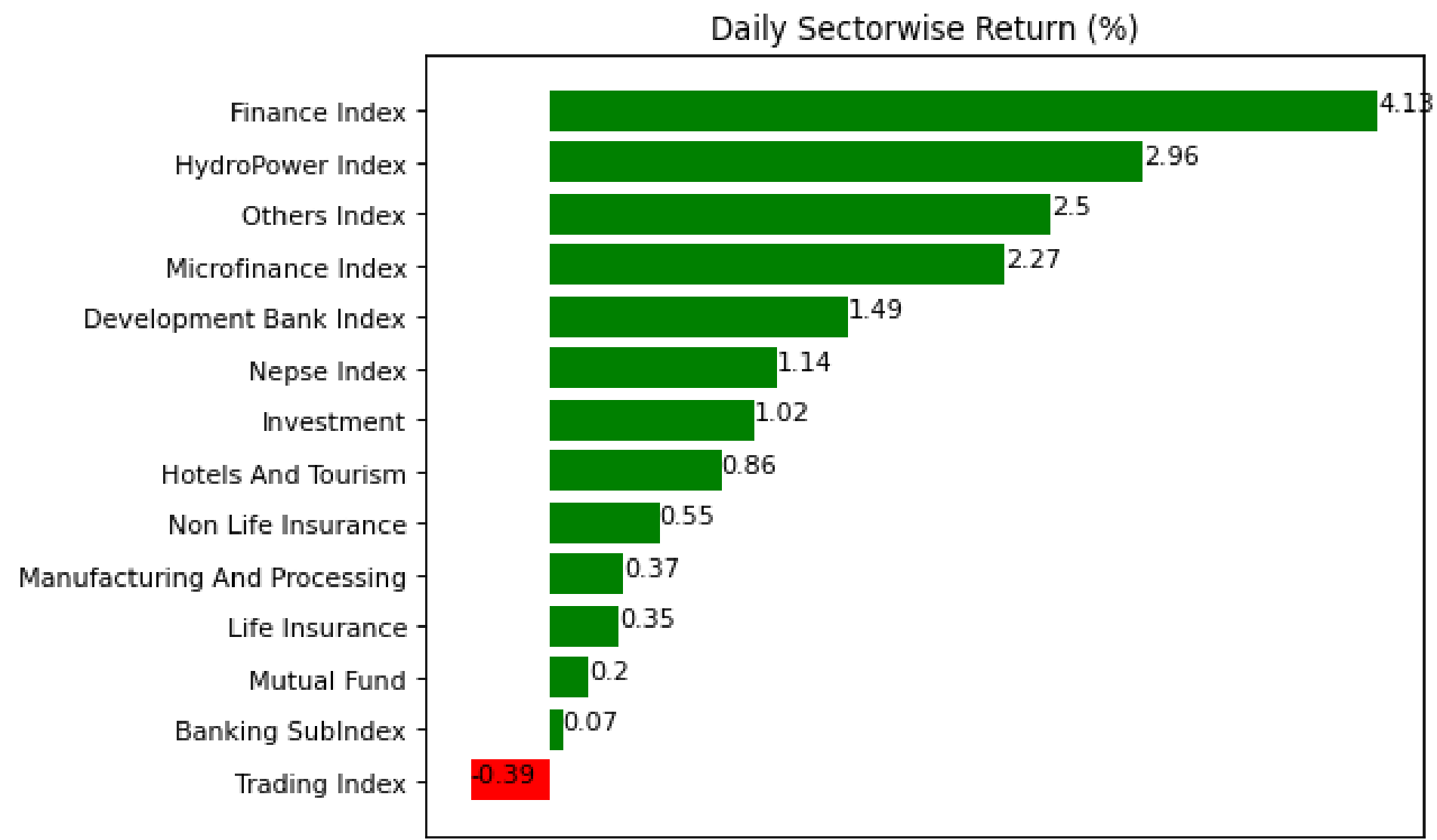


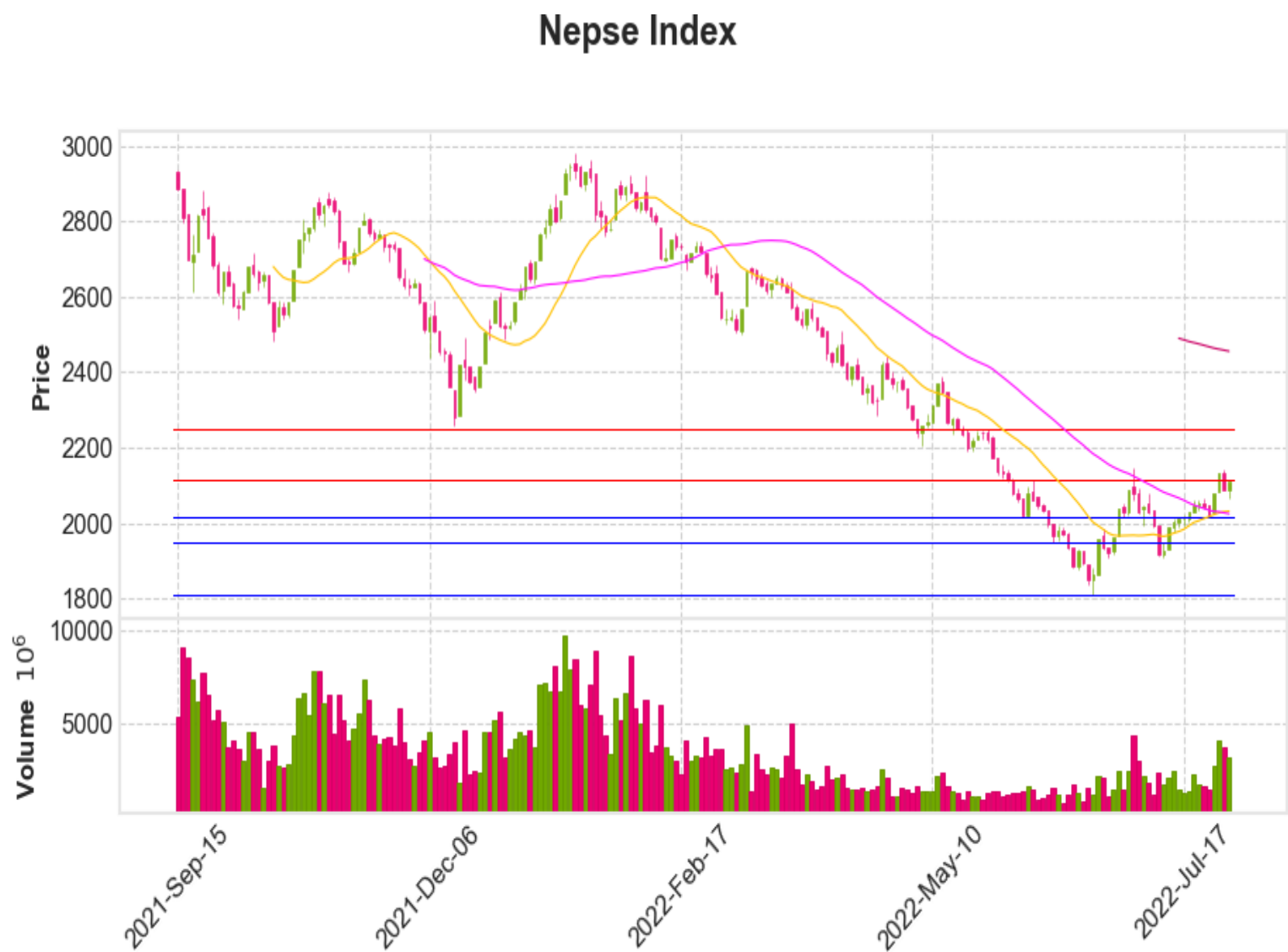
-----  
Daily Market Report  
As on  
2022-07-27  
-----



Technical\_Indicators

Ticker	RSI	MACD_signal	VolvsAvg20	MA_20	ClosevsAvg20	MA_50
Finance Index	71.0	Bullish	2.16	Bullish	1.17	Bullish
Microfinance Index	65.84	Bullish	1.77	Bullish	1.08	Bullish
HydroPower Index	61.87	Bullish	1.98	Bullish	1.07	Bullish
Development Bank Index	61.53	Bullish	1.38	Bullish	1.08	Bullish
Nepse Index	59.18	Bullish	1.38	Bullish	1.04	Bullish
Others Index	58.23	Bullish	1.1	Bullish	1.06	Bullish
Trading Index	56.7	Bearish	0.57	Bullish	1.01	Bullish
Hotels And Tourism	56.34	Bullish	0.26	Bullish	1.04	Bullish
Investment	56.19	Bullish	1.08	Bullish	1.03	Bullish
Non Life Insurance	54.03	Bullish	0.69	Bullish	1.02	Bullish
Mutual Fund	53.36	Bullish	0.57	Bullish	1.01	Bullish
Life Insurance	53.23	Bullish	0.74	Bullish	1.01	Bullish
Banking SubIndex	52.85	Bullish	0.73	Bullish	1.02	Bullish
Manufacturing And Processing	52.58	Bullish	1.22	Bullish	1.04	Bullish

Nepse Index



Remarks:

Current Level : 2111.99

Turnover : 316.146 Crores [100.0%]

Support : **[1807.18, 1946.47, 2016.81]**

Resistance : **[2115.59, 2250.37]**

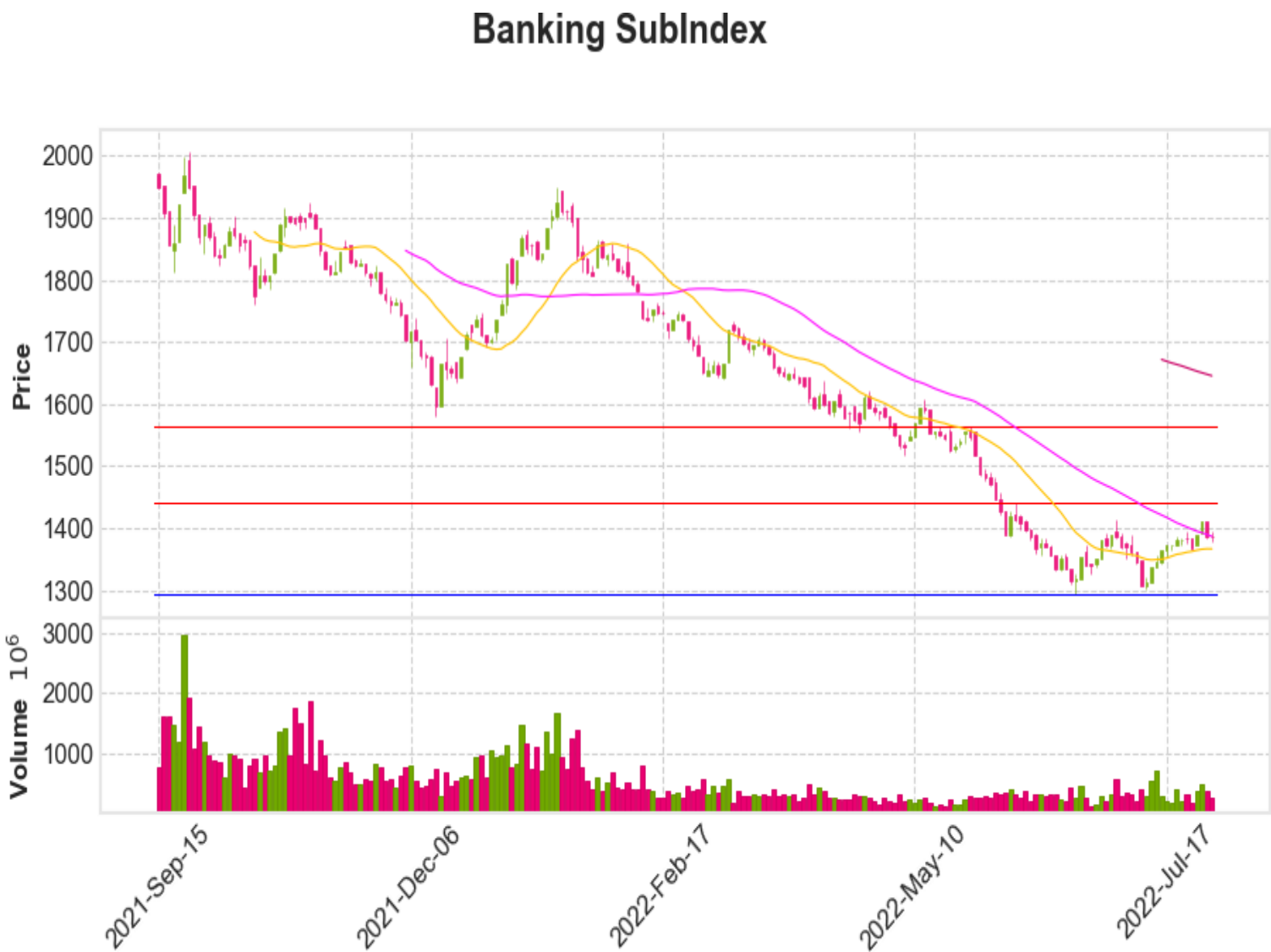
Last 6 days Tracker

Date	Close	VolvsAvg20	ClosevsAvg20	RSI	MACD_signal
2022-07-21 00:00:00	2044.72	0.831	1.017	54.09	Bullish
2022-07-22 00:00:00	2017.46	0.723	1.001	49.89	Bullish
2022-07-24 00:00:00	2078.51	1.325	1.028	57.79	Bullish
2022-07-25 00:00:00	2132.96	1.917	1.052	63.35	Bullish
2022-07-26 00:00:00	2088.16	1.643	1.029	56.73	Bullish
2022-07-27 00:00:00	2111.99	1.381	1.04	59.18	Bullish

Moving Average Analysis

Averages	Value	Action
MA10	2061.092	Buy
MA20	2031.137	Buy
MA30	2005.119	Buy
MA50	2024.333	Buy
MA100	2226.37	Sell
MA200	2455.85	Sell

Banking SubIndex



Remarks:

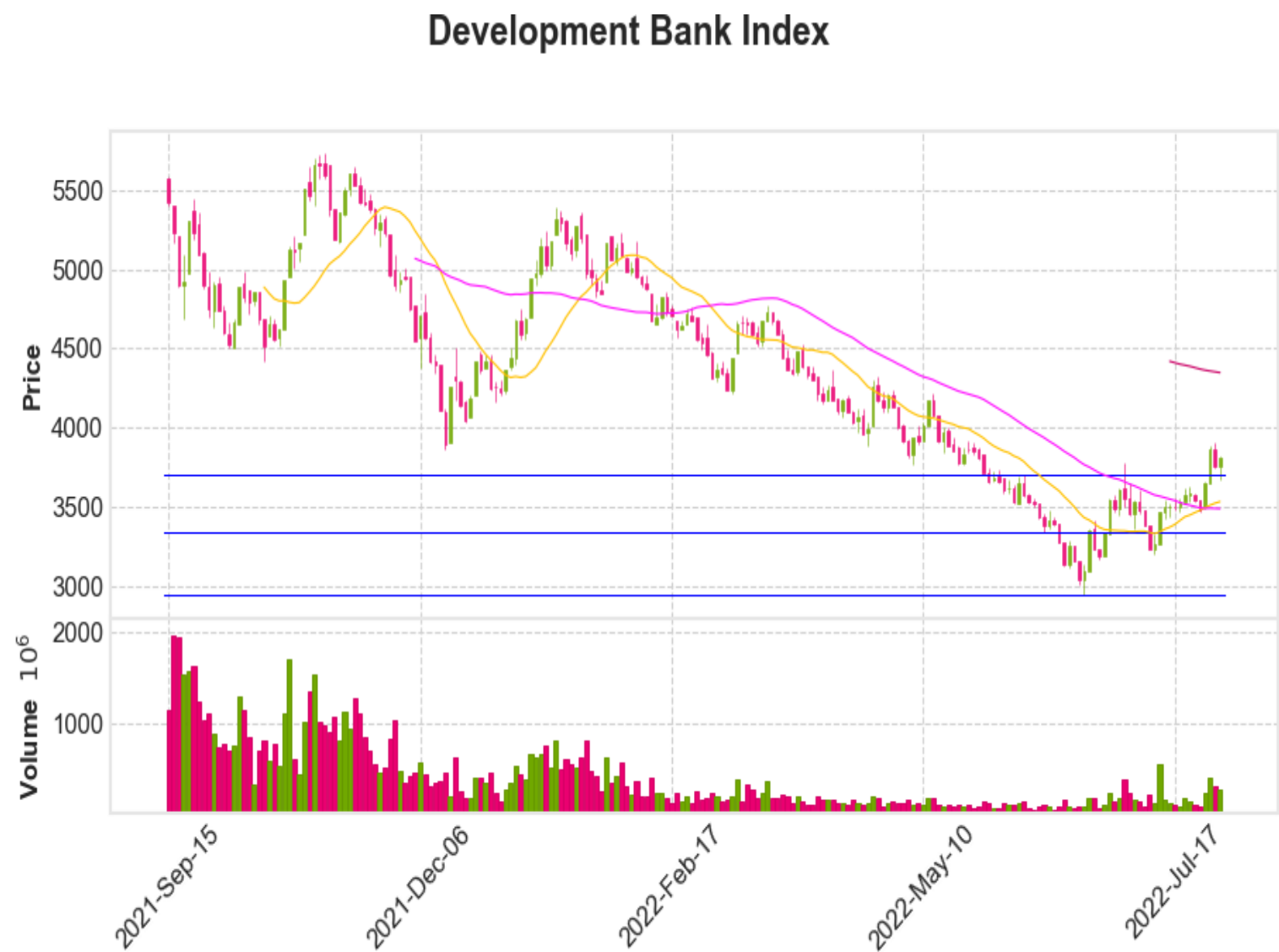
Current Level : 1387.34

Turnover : 26.487 Crores [8.378%]

Support : [1292.3]

Resistance : [1441.57, 1563.6]

Development Bank Index



Remarks:

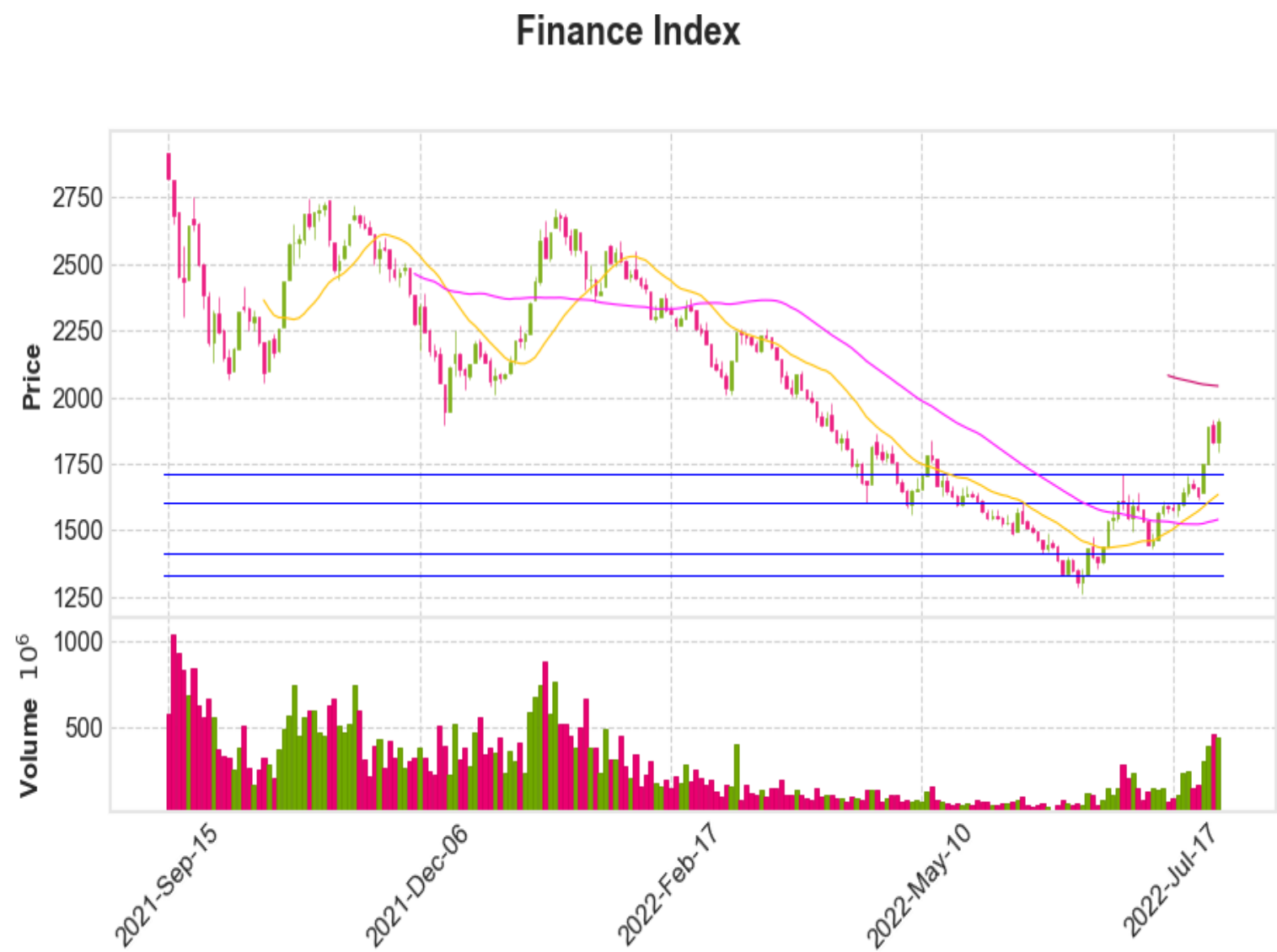
Current Level : 3807.12

Turnover : 26.921 Crores [8.515%]

Support : [2938.08, 3339.2, 3706.11]

Resistance : []

Finance Index



Remarks:

Current Level : 1911.16

Turnover : 43.417 Crores [13.733%]

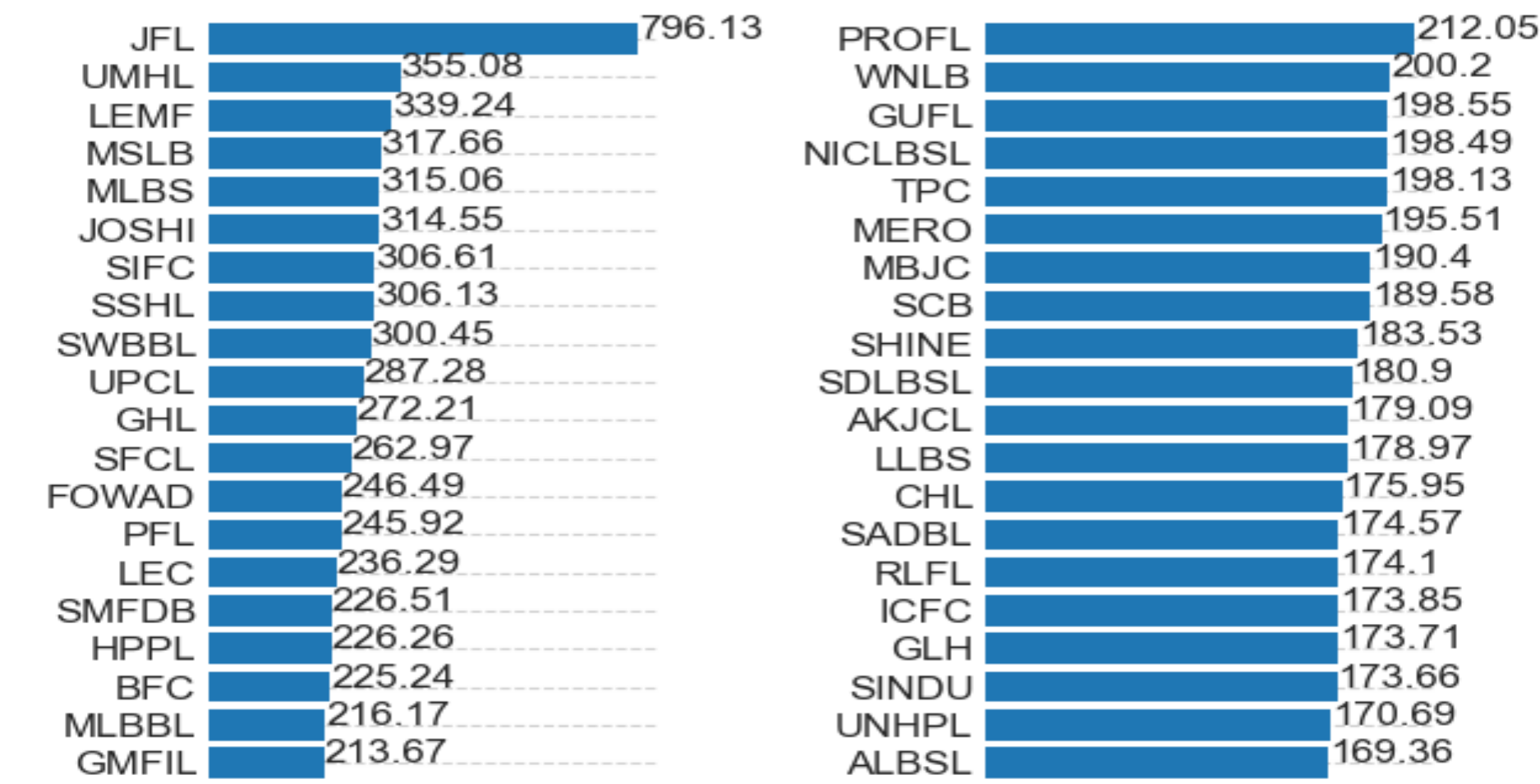
Support : [1330.39, 1415.82, 1606.66, 1712.41]

Resistance : []



Hot Stocks

Hot Stocks (current vol/avg 50-day vol)%



Best Performers in Last 20 days

Ticker	Change
MPFL	33.76
GUFL	30.06
CFCL	28.33
UMHL	26.36
SFCL	25.65
UNHPL	24.29
SIFC	23.8
PROFL	22.86
JFL	22.11
ICFC	21.32
GFCL	21.3
RLFL	20.49
GMFIL	18.34
SWBBL	18.14
LLBS	15.52
GLH	14.47
SINDU	14.29
UPCL	14.12
PFL	13.68
MSLB	13.6

Worst Performers in Last 20 days

Ticker	Change
LEMF	-1.53
JBLB	-1.55
SSHL	-1.84
SLBSL	-2.06
EDBL	-2.16
UNL	-2.17
HBL	-2.55
HIDCL	-2.99
SANIMA	-3.03
SEF	-3.15
NYADI	-3.15
NABIL	-3.24
SJCL	-3.47
CHCL	-4.03
NIFRA	-4.11
STC	-5.47
NLIC	-5.65
SBI	-6.35
BBC	-7.2
BARUN	-33.77

Commercial Bank Net Profit Forecast For the 2078/79 Q4

Ticker	Paid_up	Past_year	forecast-1yrdata	forecast-5yrdata	Average forecast	YOY growth	EPS (1-year)	EPS (expected)	EPS Rank	Close	PE Forecast
NICA	11564005.37	3258934.47	3909440.97	3409749.29	3659595.13	12.29	33.81	31.65	1.0	711.0	22.46
ADBL	13187915.76	3527536.91	3242232.79	3342272.25	3292252.52	-6.67	24.58	24.96	2.0	329.0	13.18
NABIL	18496187.0	4527552.84	4124211.03	4051874.93	4088042.98	-9.71	22.3	22.1	3.0	866.0	39.19
SBL	12524426.84	2854828.34	2887068.82	2554213.42	2720641.12	-4.7	23.05	21.72	4.0	313.0	14.41
SCB	9429454.0	1398835.2	1924929.46	1949493.93	1937211.69	38.49	20.41	20.54	5.0	433.0	21.08
HBL	12968725.73	2998623.04	3241888.26	2004202.07	2623045.16	-12.53	25.0	20.23	6.0	306.0	15.13
EBL	9427340.29	1770939.5	1781371.68	1924988.25	1853179.96	4.64	18.9	19.66	7.0	480.0	24.42
NBL	14405904.83	2961230.33	2870459.86	2718262.12	2794360.99	-5.64	19.93	19.4	8.0	296.5	15.28
MBL	10257155.58	1607473.17	1932750.49	1793381.33	1863065.91	15.9	18.84	18.16	9.0	246.0	13.55
SANIMA	11327377.33	2317821.58	1988729.0	1877655.12	1933192.06	-16.59	17.56	17.07	11.0	262.0	15.35
PCBL	18656322.8	3268400.69	3157443.03	2887912.2	3022677.62	-7.52	16.92	16.2	13.0	256.0	15.8
SRBL	10118892.81	1446550.27	1635177.86	1577158.52	1606168.19	11.03	16.16	15.87	14.0	210.5	13.26
SBI	9825853.11	963479.14	1425539.39	1643988.28	1534763.83	59.29	14.51	15.62	15.0	278.9	17.86
NMB	18366706.0	2711073.71	2871384.0	2588363.98	2729873.99	0.69	15.63	14.86	16.0	258.0	17.36
NCCB	11139678.01	1330625.25	1797708.76	1481336.84	1639522.8	23.21	16.14	14.72	17.0	211.0	14.33
CCBL	9553909.0	629319.87	1784695.97	1003488.0	1394091.98	121.52	18.68	14.59	18.0	189.9	13.02
CZBIL	14200974.01	1804341.07	1856077.91	1916987.19	1886532.55	4.56	13.07	13.28	21.0	204.2	15.38
KBL	14711183.33	1970730.16	1964505.75	1758675.04	1861590.4	-5.54	13.35	12.65	22.0	201.0	15.89
PRVU	12708704.0	1720874.85	1429917.63	1629086.67	1529502.15	-11.12	11.25	12.04	25.0	223.0	18.52
LBL	11551345.0	1575760.52	1050806.32	1106646.96	1078726.64	-31.54	9.1	9.34	26.0	201.0	21.52

SMA-20 Buy Signal

Ticker	20-MA Buy
NGPL	Buy

SMA-20 Sell Signal

Ticker	20-MA Sell
CZBIL	Sell
NMB	Sell