



Business Performance Analysis (2020-2023)

Year, Month

All

provinsi

All

kota

All

Category Product

8

Total Transaction

672K

Revenue

347bn

Net Sales

321bn

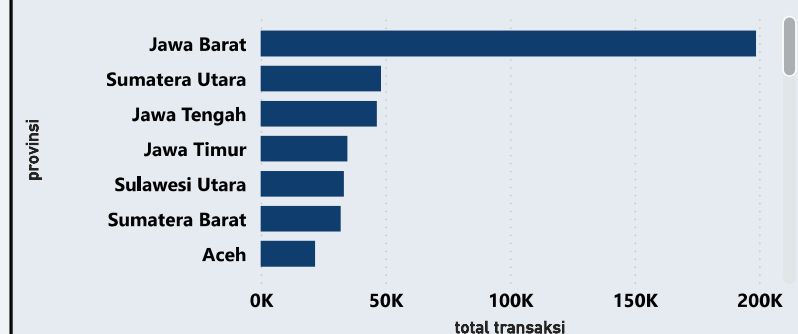
Net Profit

73bn

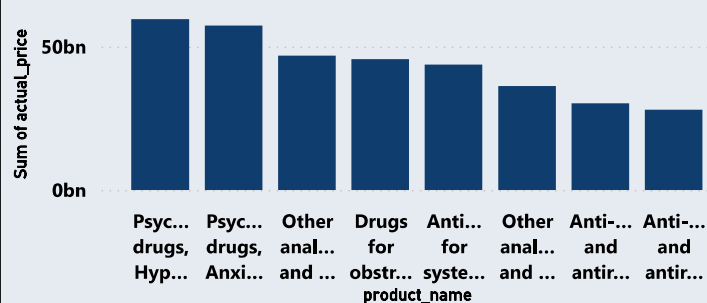
Sum of nett_profit by Year and Month



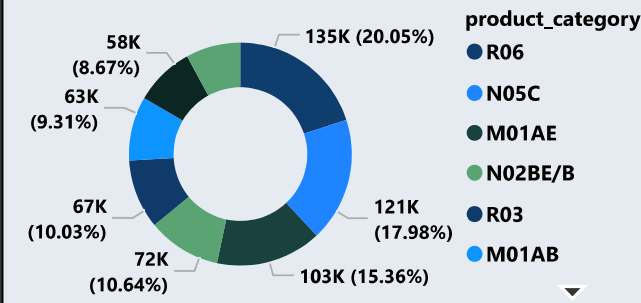
total transaksi by provinsi



Sum of actual_price by product_name



total transaksi by product_category



kota	rating cabang	rating transaction
Ambon	4.52	4.01
Balikpapan	4.41	4.01
Banda Aceh	4.26	4.00
Bandung	4.44	4.00
Banjarmasin	4.42	3.99
Batam	4.47	3.99
Bekasi	4.50	3.99
Bima	4.53	4.00
Ritua	4.27	4.01