



# Human Resources dashboard | Overview

Status  
All

Hire Date  
All

Location  
All

Education Level  
All

Gender  
All

Filter  
X

## Overview | Click to filter

Active Employees

7,984

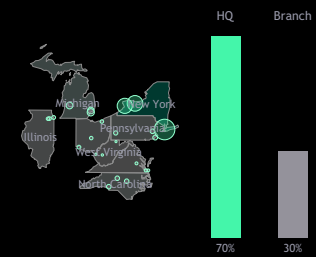
Hired  
8,950

Terminated  
966

### Departments

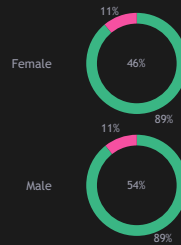
|   |                  |       |
|---|------------------|-------|
| 1 | Operations       | 2,429 |
| 2 | Sales            | 1,634 |
| 3 | Customer Service | 1,489 |
| 4 | IT               | 1,243 |
| 5 | Marketing        | 648   |
| 6 | Finance          | 389   |
| 7 | HR               |       |

Location




## Demographic | Click to filter

Gender



Education vs Age




Education and Demographic



## Income Section | Click to filter

Education and Gender



Age vs Salary

