

ORDERS REPORT

Region

☒ Segment Row ID

Type to search

<input checked="" type="checkbox"/>	Consumer	25.6M
<input checked="" type="checkbox"/>	Corporate	15.5M
<input checked="" type="checkbox"/>	Home Office	8.9M

☒ Category Row ID

Type to search

<input checked="" type="checkbox"/>	Office Supplies	30M
<input checked="" type="checkbox"/>	Furniture	10.7M
<input checked="" type="checkbox"/>	Technology	9.2M

☒ Ship Mo... Row ID

Type to search

<input checked="" type="checkbox"/>	Standard Class	30.1M
<input checked="" type="checkbox"/>	Second Class	9.6M
<input checked="" type="checkbox"/>	First Class	7.5M



no of orders
9,994



no of customers
793

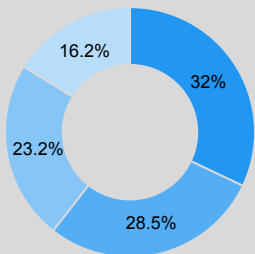


of states
49

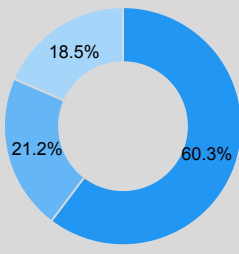


of segments
3

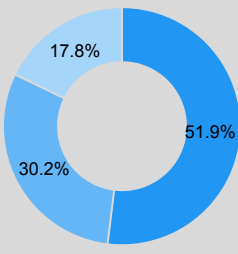
of Order by Region



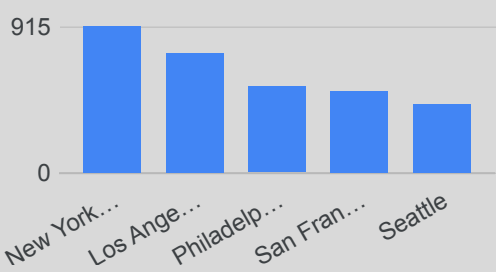
of Order by Category



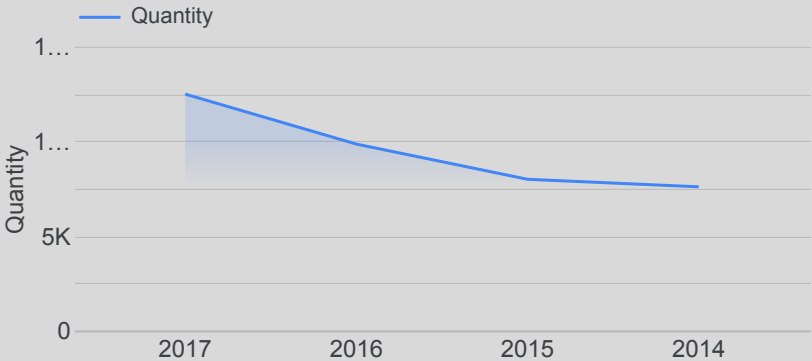
of Order by Segment



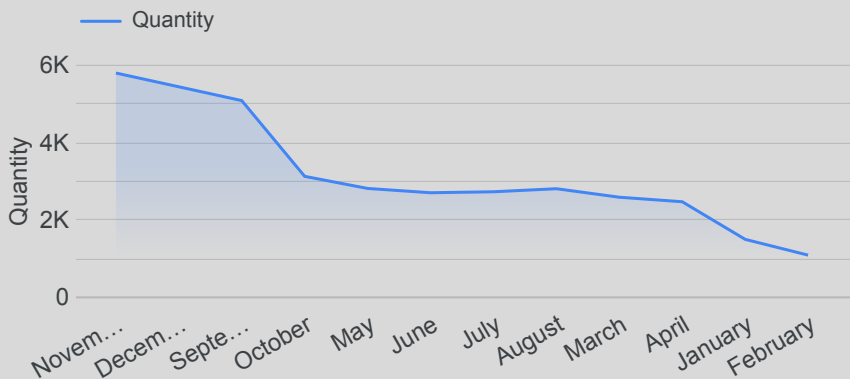
of Order by City



Orders - Trend(Year)



Orders - Trend (Month)



	Customer Name	Quantity
1.	William Brown	146
2.	Matt Abelman	117
3.	Lena Cacioppo	113
4.	Edward Hooks	120
5.	John Lee	143
6.	Noel Staavos	113
7.	Sally Hughsby	113
8.	Laurel Beltran	76

	Region	State	Quantity
1..	West	California	~1.2K
2..	East	New York	~0.8K
3..	Central	Texas	~0.7K
4..	East	Pennsylvania	~0.5K
5..	West	Washington	~0.4K
6..	Central	Illinois	~0.4K
7..	East	Ohio	~0.3K
8..	South	Florida	~0.2K

	City	Quantity
1.	New York City	~1.2K
2.	Los Angeles	~1.0K
3.	San Francisco	~0.8K
4.	Philadelphia	~0.7K
5.	Seattle	~0.6K
6.	Houston	~0.5K
7.	Chicago	~0.4K
8.	Columbus	~0.3K