

Cucumber Report

7 Jul 2024, 21:36:42

Start : Jul 07, 9:36:21.905 pm

End : Jul 07, 9:36:41.617 pm

Duration : 19.712 s

Features

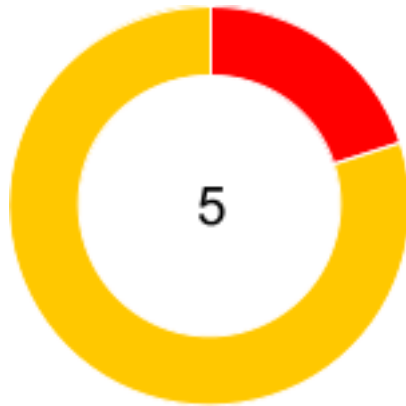
Scenarios

Steps

PASSED - 0
FAILED - 1
SKIPPED - 0

PASSED - 0
FAILED - 1
SKIPPED - 0

PASSED - 0
FAILED - 1
SKIPPED - 4



Feature		Scenario				Step			
Name	Duration	T	P	F	S	T	P	F	S
<u>Login Functionality</u>	19.712 s	1	0	1	0	5	0	1	4

#	Feature Name	Scenario Name
1	<u>Login Functionality</u>	<u>User should Login successfully</u>

TAG	Scenario				Feature			
Name	T	P	F	S	T	P	F	S
@sanity	1	0	1	0	1	0	1	0





#	Feature Name	T	P	F	S	Duration
1	Login Functionality	1	0	1	0	19.712 s

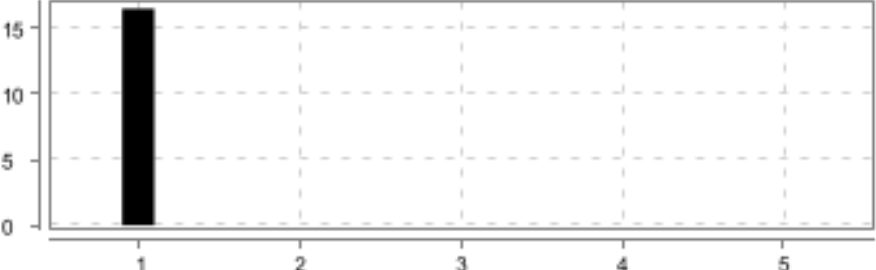



#	Feature Name	Scenario Name	T	P	F	S	Duration
1	Login Functionality	User should Login successfully	5	0	1	4	19.703 s

Login Functionality

FAILED	DURATION - 19.712 s	Scenarios Total - 1 Pass - 0 Fail - 1 Skip - 0		Steps Total - 5 Pass - 0 Fail - 1 Skip - 4	
/ 9:36:21.905 pm // 9:36:41.617 pm /					

User should Login successfully

<div><div>FAILED</div><div>DURATION - 19.703 s</div></div>			<div>Steps</div> <div>Total - 5</div> <div>Pass - 0</div> <div>Fail - 1</div> <div>Skip - 4</div>	
/ 9:36:21.914 pm // 9:36:41.617 pm /				
Login Functionality				
@sanity				

#	Step / Hook Details	Status	Duration
1	<p>When I click on Login Link</p> <p>org.openqa.selenium.NoSuchElementException: Unable to find element with locator By.xpath: //body/main[1]/section[1]/div[1]/div[3]/button[1] For documentation on this error, please visit: https://www.selenium.dev/documentation/webdriver/troubleshooting/errors#no-such-element-exception Build info: version: '4.21.0', revision: '79ed462ef4' System info: os.name: 'Windows 11', os.arch: 'amd64', os.version: '10.0', java.version: '19.0.1' Driver info: driver.version: RemoteWebDriver at org.openqa.selenium.remote.ElementLocation\$ElementFinder\$2.findElement(ElementLocation.java:168) at org.openqa.selenium.remote.ElementLocation.findElement(ElementLocation.java:59) at org.openqa.selenium.remote.RemoteWebDriver.findElement(RemoteWebDriver.java:355) at org.openqa.selenium.remote.RemoteWebDriver.findElement(RemoteWebDriver.java:349) at org.openqa.selenium.support.pagefactory.DefaultElementLocator.findElement(DefaultElementLocator.java:68) at org.openqa.selenium.support.pagefactory.internal.LocatingElementHandler.invoke(LocatingElementHandler.java:38) at jdk.proxy2/jdk.proxy2.\$Proxy28.click(Unknown Source) at com.jackpotjoy.utilities.Utility.clickOnElement(Utility.java:48) at com.jackpotjoy.pages.LoginPage.clickOnLoginLink(LoginPage.java:29) at com.jackpotjoy.steps.LoginSteps.iClickOnLoginLink(LoginSteps.java:13) at ?.I click on Login Link(file:///D:/Java_shital/jackpotjoy-com/src/test/resources/features/Login.feature:7) * Not displayable characters are replaced by '?'. </p>	FAILED	16.496 s
2	And I enter "hitu2005@gmail.com"	SKIPPED	0.000 s

#	Step / Hook Details	Status	Duration
3	And I enter ""	SKIPPED	0.000 s
4	And I click on Login button	SKIPPED	0.000 s
5	Then I should Login successfully	SKIPPED	0.000 s
	<p>AFTER - com.jackpotjoy.steps.Hooks.tearDown(io.cucumber.java.Scenario)</p> <p>org.openqa.selenium.NoSuchWindowException: no such window: target window already closed from unknown error: web view not found (Session info: chrome=126.0.6478.127) Build info: version: '4.21.0', revision: '79ed462ef4' System info: os.name: 'Windows 11', os.arch: 'amd64', os.version: '10.0', java.version: '19.0.1' Driver info: org.openqa.selenium.chrome.ChromeDriver Command: [2744f99ee41d547ce340295545f1858e, screenshot {}] Capabilities {acceptInsecureCerts: false, browserName: chrome, browserVersion: 126.0.6478.127, chrome: {chromedriverVersion: 126.0.6478.126 (d36ace6122e..., userDataDir: C:\Users\hites\AppData\Loca...}, fedcm:accounts: true, goog:chromeOptions: {debuggerAddress: localhost:63144}, networkConnectionEnabled: false, pageLoadStrategy: normal, platformName: windows, proxy: Proxy(), se:cdp: ws://localhost:63144/devtoo..., se:cdpVersion: 126.0.6478.127, setWindowRect: true, strictFileInteractability: false, timeouts: {implicit: 0, pageLoad: 300000, script: 30000}, unhandledPromptBehavior: dismiss and notify, webauthn:extension:credBlob: true, webauthn:extension:largeBlob: true, webauthn:extension:minPinLength: true, webauthn:extension:prf: true, webauthn:virtualAuthenticators: true} Session ID: 2744f99ee41d547ce340295545f1858e</p> <p>at java.base/jdk.internal.reflect.DirectConstructorHandleAccessor.newInstance(DirectConstructorHandleAccessor.java:67) at java.base/java.lang.reflect.Constructor.newInstanceWithCaller(Constructor.java:500) at java.base/java.lang.reflect.Constructor.newInstance(Constructor.java:484) at org.openqa.selenium.remote.ErrorCodec.decode(ErrorCodec.java:167) at org.openqa.selenium.remote.codec.w3c.W3CHttpResponseCodec.decode(W3CHttpResponseCodec.java:138) at org.openqa.selenium.remote.codec.w3c.W3CHttpResponseCodec.decode(W3CHttpResponseCodec.java:50) at org.openqa.selenium.remote.HttpCommandExecutor.execute(HttpCommandExecutor.java:190) at org.openqa.selenium.remote.service.DriverCommandExecutor.invokeExecute(DriverCommandExecutor.java:216) at org.openqa.selenium.remote.service.DriverCommandExecutor.execute(DriverCommandExecutor.java:174) at org.openqa.selenium.remote.RemoteWebDriver.execute(RemoteWebDriver.java:518) at org.openqa.selenium.remote.RemoteWebDriver.execute(RemoteWebDriver.java:591) at org.openqa.selenium.remote.RemoteWebDriver.execute(RemoteWebDriver.java:595) at org.openqa.selenium.remote.RemoteWebDriver.getScreenshotAs(RemoteWebDriver.java:321) at com.jackpotjoy.utilities.Utility.getScreenShot(Utility.java:349) at com.jackpotjoy.steps.Hooks.tearDown(Hooks.java:18)</p>	FAILED	0.041 s