

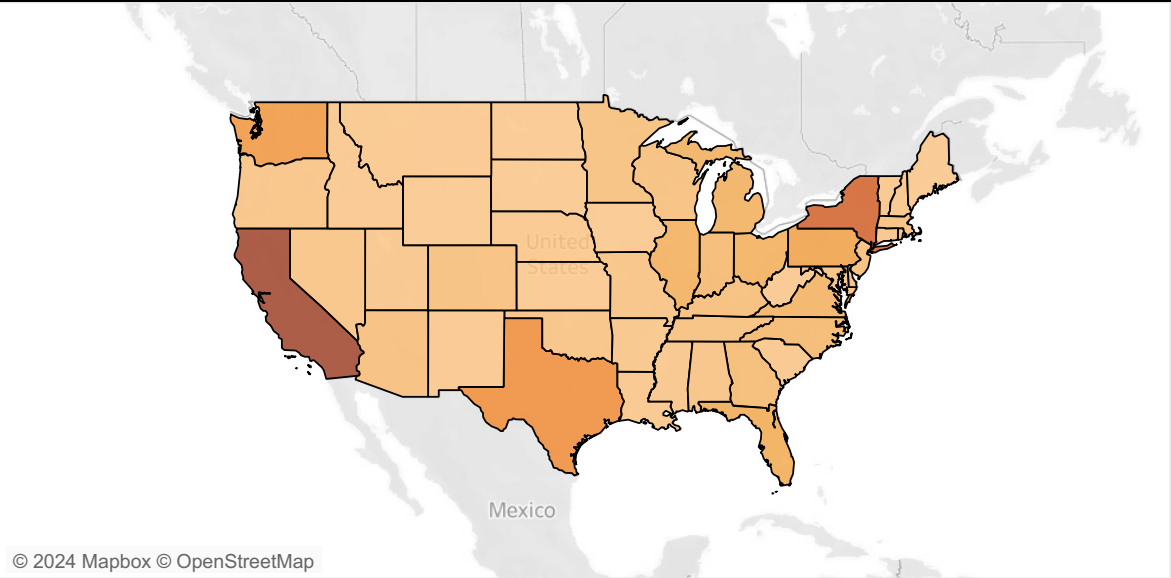
Primary Measures

1/3/2014  
\$501,240  
\$216  
629  
1,175  
1,310

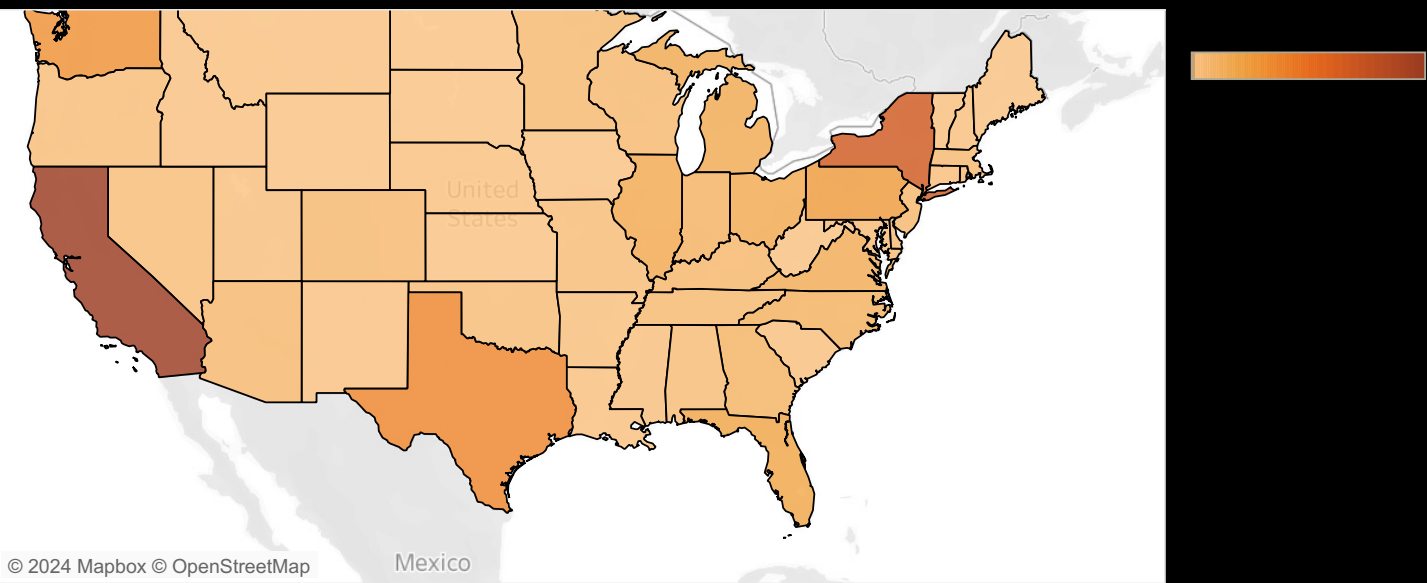
Se-  
Mea-  
sures

1/3/2014  
\$2,297,201  
\$230  
793  
5,009  
1,862

Map



Sec-Map



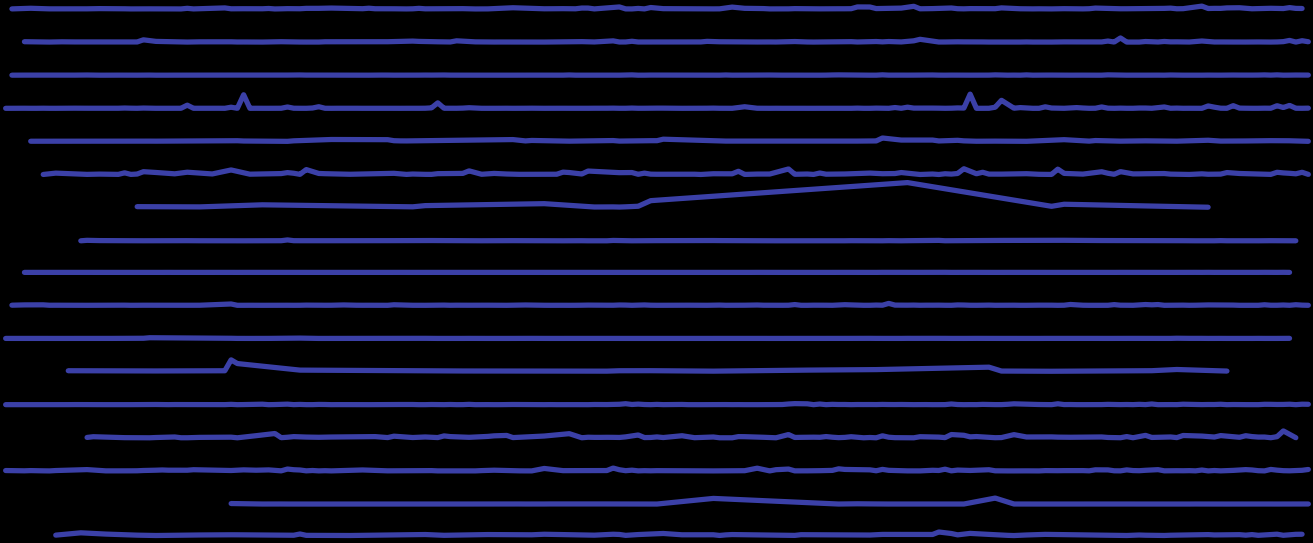
Pr Regionwise sales

Sub-Catego..	Sales	Min. Sales	Max. Sales
Accessories	\$33,956.08	\$1.98	\$1,928.78
Appliances	\$23,582.03	\$0.44	\$2,405.20
Art	\$5,765.34	\$1.34	\$209.94
Binders	\$56,923.28	\$0.56	\$9,892.74
Bookcases	\$24,157.18	\$67.99	\$2,396.27
Chairs	\$85,230.65	\$26.64	\$3,504.90
Copiers	\$37,259.57	\$319.98	\$17,499.95
Envelopes	\$4,636.87	\$1.63	\$604.66
Fasteners	\$778.03	\$1.81	\$58.37
Furnishings	\$15,254.37	\$1.89	\$1,336.44
Labels	\$2,451.47	\$2.09	\$491.55
Machines	\$26,797.38	\$83.90	\$8,159.95
Paper	\$17,491.90	\$3.53	\$629.10
Phones	\$72,403.28	\$5.50	\$2,735.95
Storage	\$45,930.11	\$8.72	\$1,554.94
Supplies	\$9,467.37	\$1.74	\$4,164.05
Tables	\$39,154.97	\$66.64	\$2,678.94

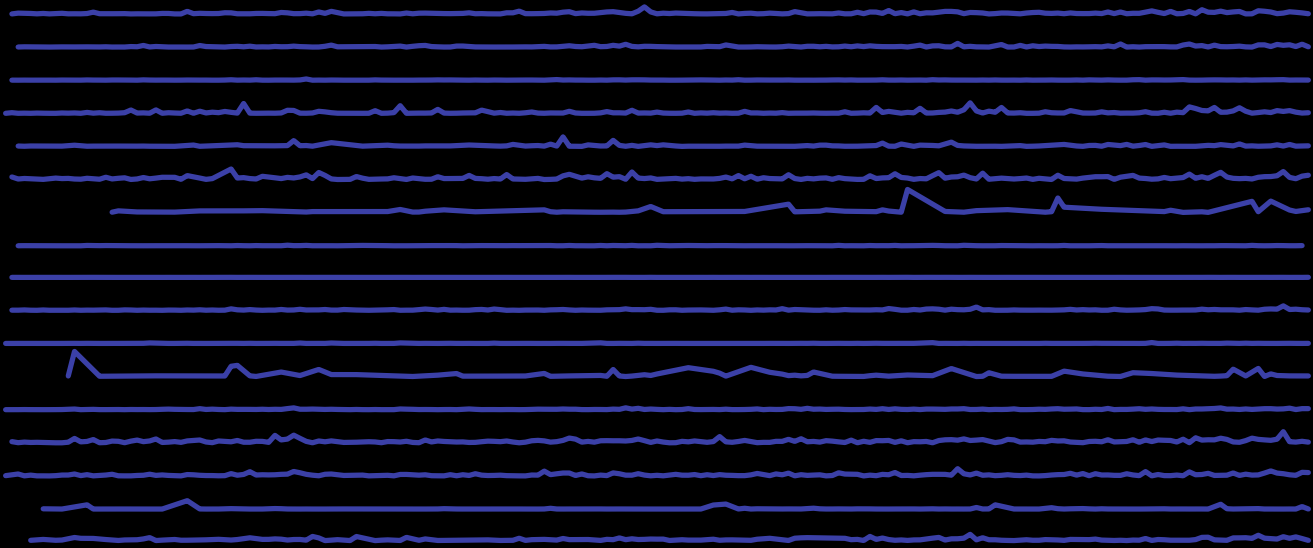
## Sec Regionwise sales

Sub-Catego..	Sales	Min. Sales	Max. Sales
Accessories	\$167,380.32	\$0.99	\$3,347.37
Appliances	\$107,532.16	\$0.44	\$2,625.12
Art	\$27,118.79	\$1.34	\$1,113.02
Binders	\$203,412.73	\$0.56	\$9,892.74
Bookcases	\$114,880.00	\$35.49	\$4,404.90
Chairs	\$328,449.10	\$26.64	\$4,416.17
Copiers	\$149,528.03	\$299.99	\$17,499.95
Envelopes	\$16,476.40	\$1.63	\$604.66
Fasteners	\$3,024.28	\$1.24	\$93.36
Furnishings	\$91,705.16	\$1.89	\$1,336.44
Labels	\$12,486.31	\$2.09	\$786.48
Machines	\$189,238.63	\$11.56	\$22,638.48
Paper	\$78,479.21	\$3.38	\$733.95
Phones	\$330,007.05	\$2.97	\$4,548.81
Storage	\$223,843.61	\$4.46	\$2,934.33
Supplies	\$46,673.54	\$1.74	\$8,187.65
Tables	\$206,965.53	\$24.37	\$4,297.64

Pr-Sales Lines

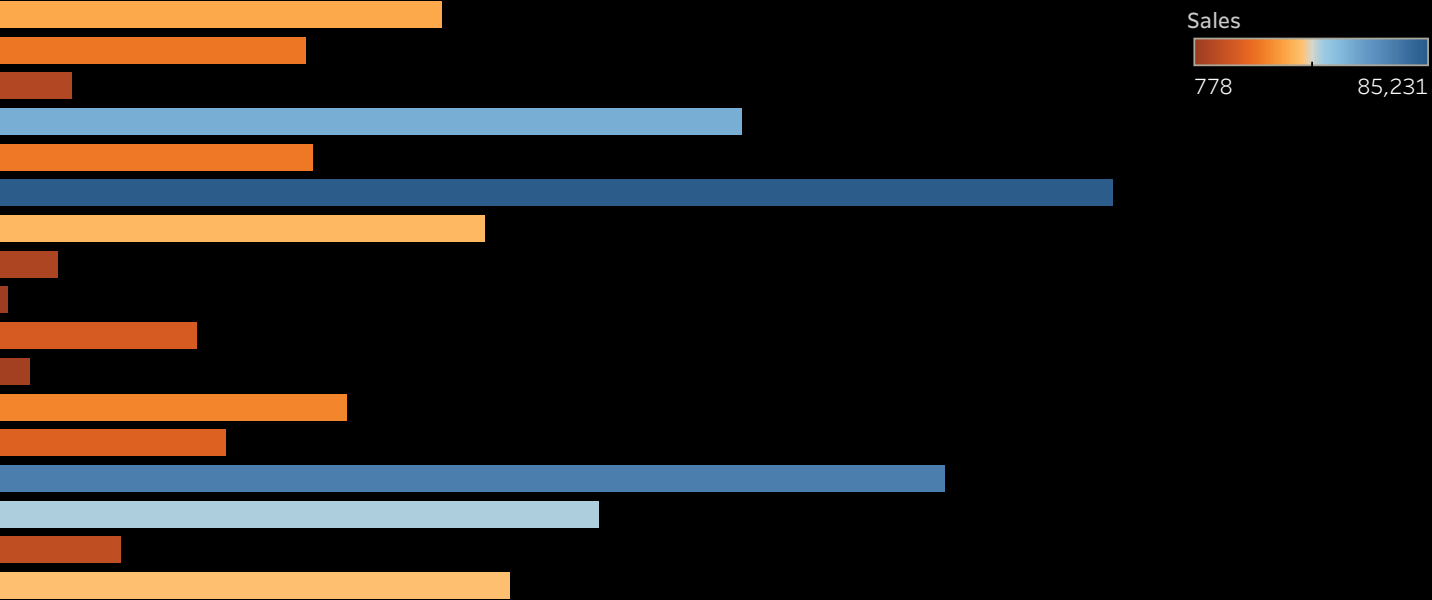


Sec-Sales Lines

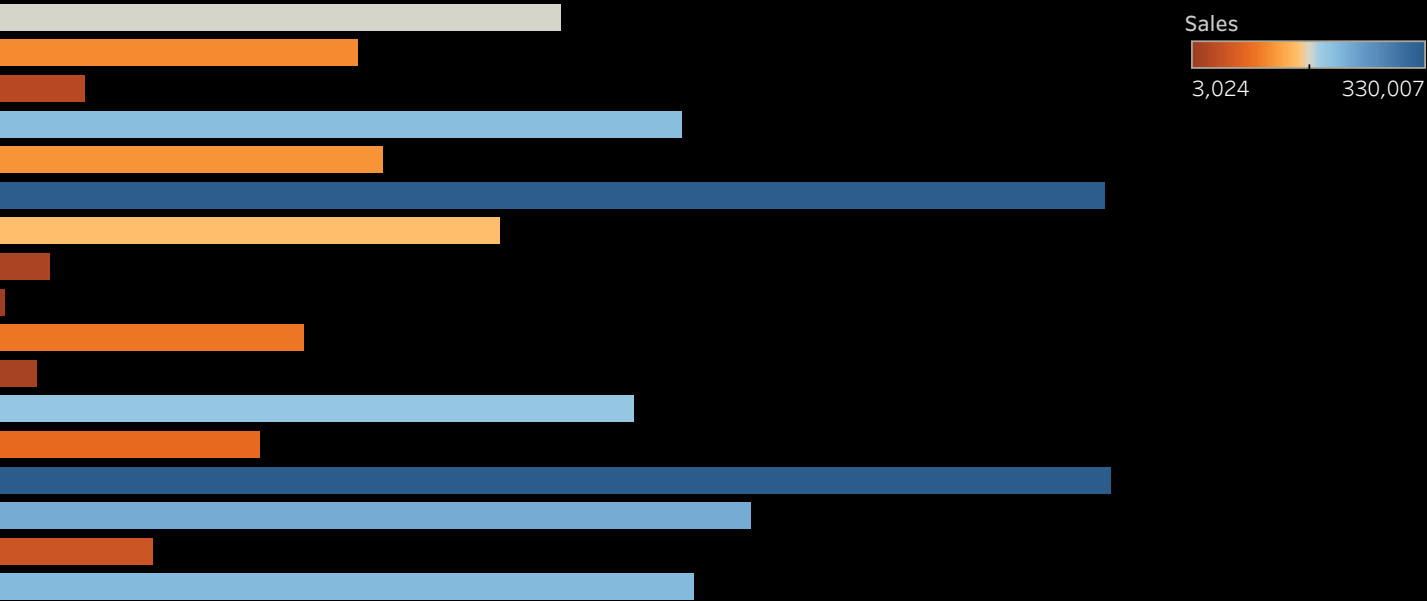




Pr-sales chart



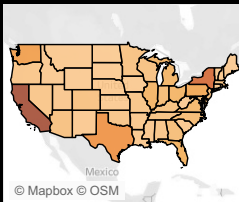
Sec-sales chart



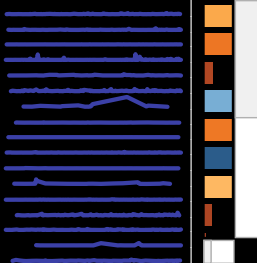
Sales Comparison by Region

Primary Region

1/3/2014  
\$501,240  
\$216  
629  
1,175  
1,310

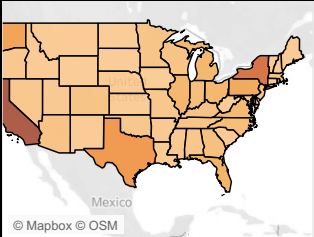


Sub-Catego..	Sales	Min. Sa..	Max. S..
Accessories	#####	\$1.98	#####
Amplifiers	#####	\$0.44	#####
Art	#####	\$1.34	\$209.34
Binders	#####	\$0.56	#####
Bookcases	#####	\$67.99	#####
Chairs	#####	\$26.64	#####
Copiers	#####	\$349.98	#####
Envelopes	#####	\$1.63	\$604.66
Fasteners	#####	\$1.89	\$493.87
Furniture	#####	\$1.89	#####
Labels	#####	\$2.09	\$491.55
Machines	#####	\$83.90	#####
Paper	#####	\$3.53	\$629.10
Phones	#####	\$5.50	#####
Storage	#####	\$8.72	#####
Supplies	#####	\$1.74	#####
Tables	#####	\$66.64	#####

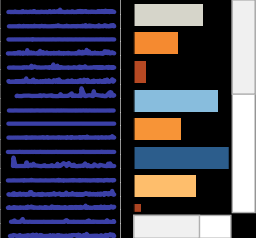


Secondary Region

1/3/2014  
\$2,297,201  
\$230  
793  
5,009  
1,862



Sub-Catego..	Sales	Min. Sa..	Max. S..
Accessories	#####	\$0.99	#####
Amplifiers	#####	\$0.44	#####
Art	#####	\$1.34	#####
Binders	#####	\$0.56	#####
Bookcases	#####	\$35.49	#####
Chairs	#####	\$26.64	#####
Copiers	#####	\$299.99	#####
Envelopes	#####	\$1.63	\$604.66
Furniture	#####	\$1.24	\$93.36
Labels	#####	\$1.89	#####
Machines	#####	\$2.09	\$786.48
Paper	#####	\$1.96	#####
Phones	#####	\$3.38	\$733.95
Storage	#####	\$2.97	#####
Supplies	#####	\$4.46	#####
Tables	#####	\$24.37	#####



Sales  
778 85K