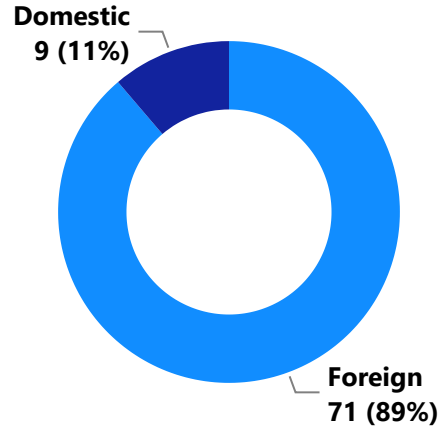
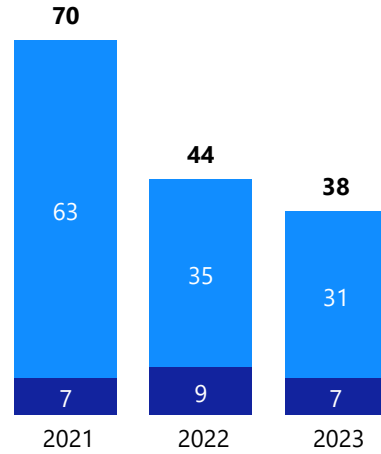


No. of Airline operating in India

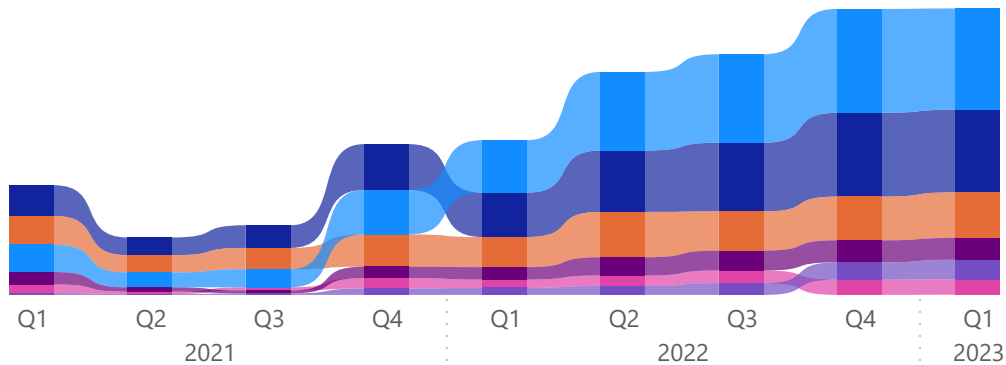


No. of Airlines

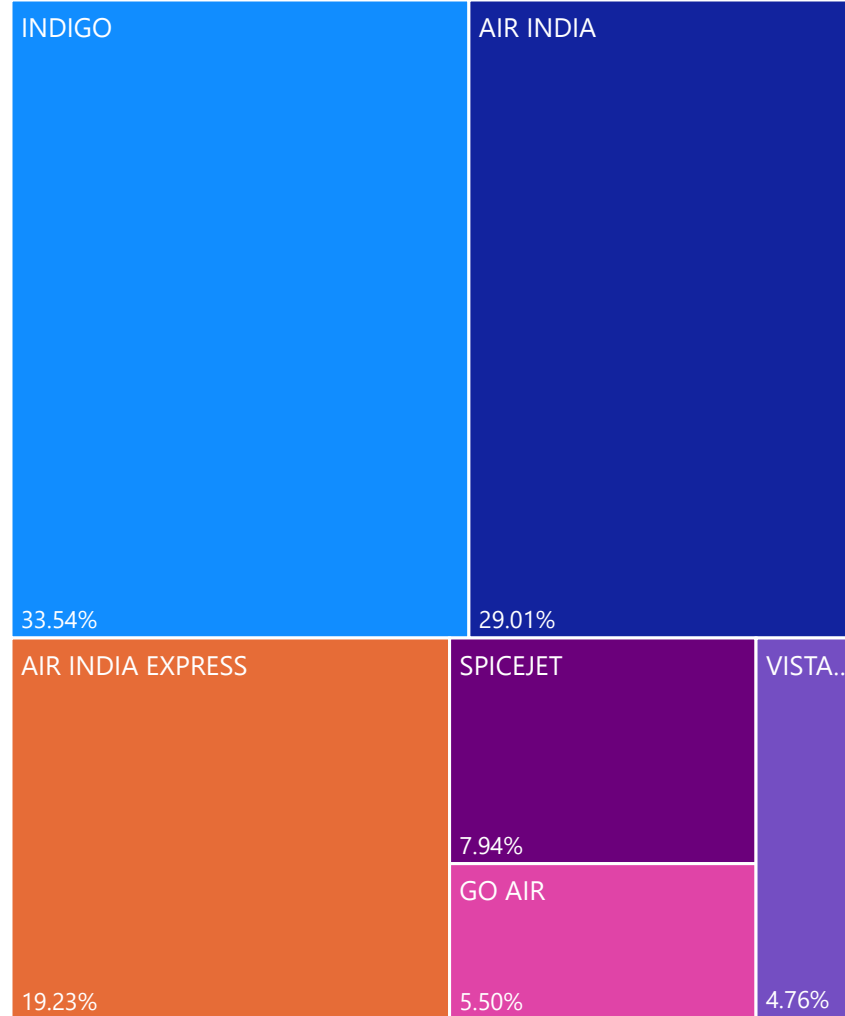


Airline Rank Year on Year

Airline ● AIR INDIA ● AIR INDIA E... ● ALLIANCE ... ● GO AIR ● INDIGO ● SPICEJET ● VISTARA ...



Airline market share in category



Select Period

Year

Quarter

Month

☒ Domestic ☐ Foreign

☐ Freight ☒ Passenger

☒ Inward ☐ Outward

0.15M

Inward Freight (tonnes)

0.30M

Outward Freight (tonnes)

17.60M

Inward Passengers (nos)

18.78M

Outward Passengers (nos)

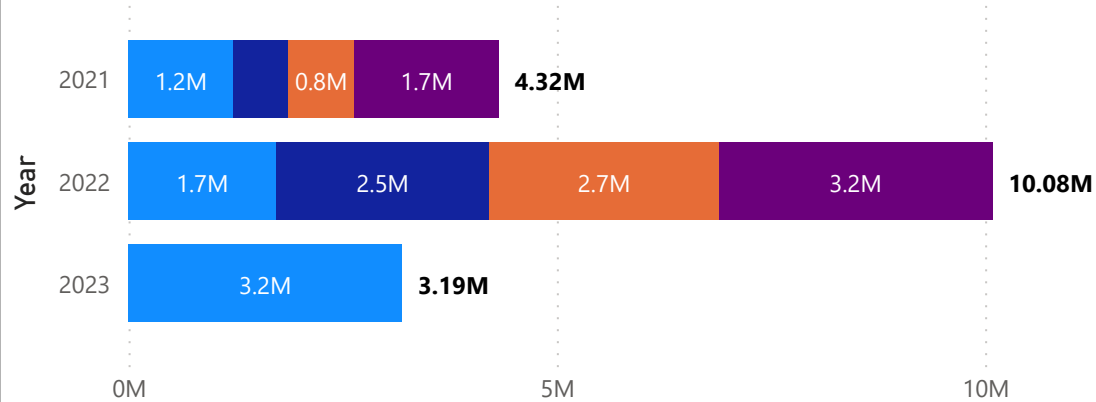
Note: This report has been prepared solely for academic purposes, and it is not intended to be used as a basis for drawing any definitive conclusions or conducting actual research. The information provided should be regarded as a starting point for further investigation. In the event that anyone wishes to refer to this report, it is strongly advised to consult the original and authoritative sources mentioned therein. The accuracy, validity, and applicability of the information presented in this report cannot be guaranteed.

Source: [DGCA Quarterly Reports](#)

Performance (Year on Year)

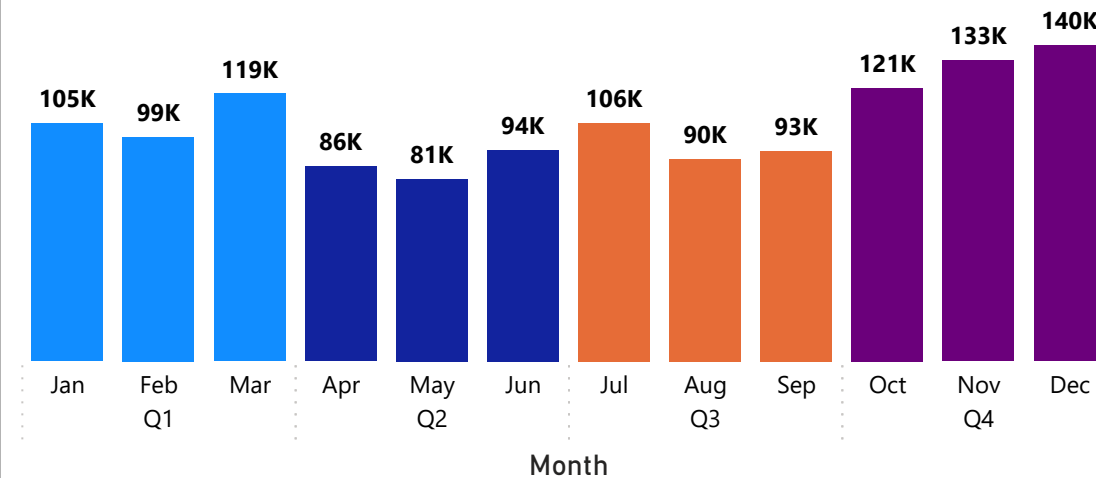
(in numbers)

Quarter ● Q1 ● Q2 ● Q3 ● Q4



Average performance (Month on Month)

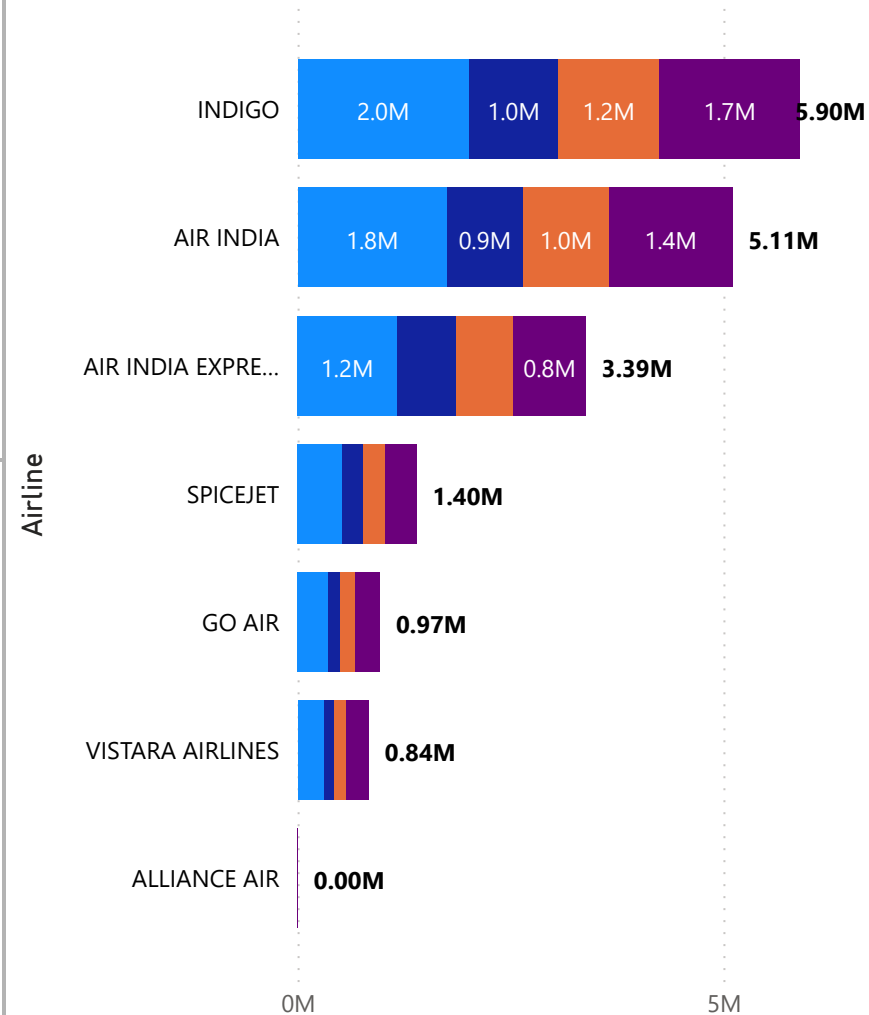
(in numbers)



Airline wise performance

(in numbers)

Quarter ● Q1 ● Q2 ● Q3 ● Q4



Select Period

Year

Quarter

Month

☐ Domestic ☐ Foreign

☐ Freight ☐ Passenger

☐ Inward ☐ Outward

1.01M

Inward Freight (tonnes)

0.30M

Outward Freight (tonnes)

17.60M

Inward Passengers (nos)

30.24M

Outward Passengers (nos)

Note: This report has been prepared solely for academic purposes, and it is not intended to be used as a basis for drawing any definitive conclusions or conducting actual research. The information provided should be regarded as a starting point for further investigation. In the event that anyone wishes to refer to this report, it is strongly advised to consult the original and authoritative sources mentioned therein. The accuracy, validity, and applicability of the information presented in this report cannot be guaranteed.

Source: [DGCA Quarterly Reports](#)

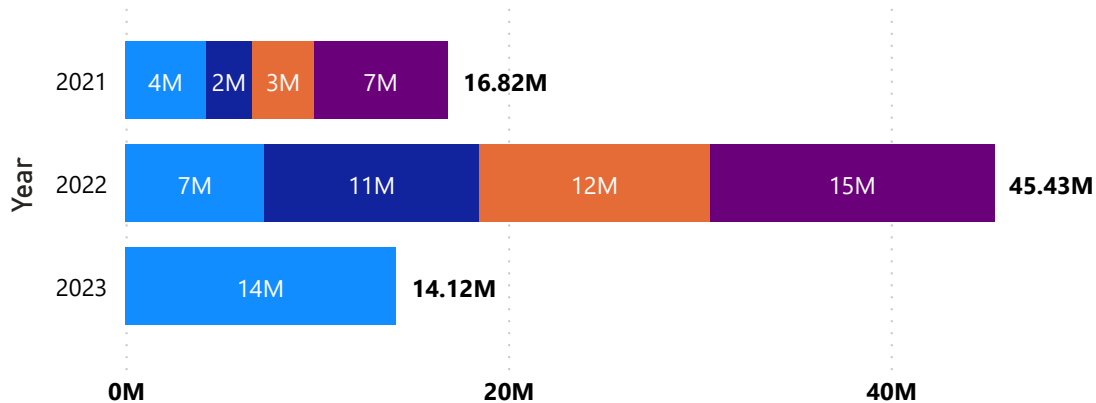
Aviation Data & Statistics for India : International Air Transport

Note: Includes operations of Domestic Carrier completely outside India

Performance (Year on Year)

(in numbers)

Quarter ● Q1 ● Q2 ● Q3 ● Q4

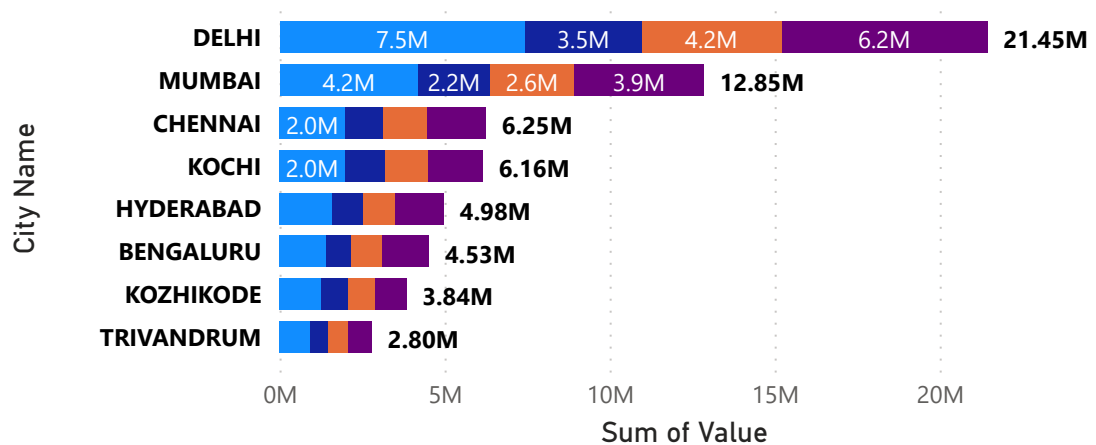


Note: Showing values greater than 1K

City Wise Traffic

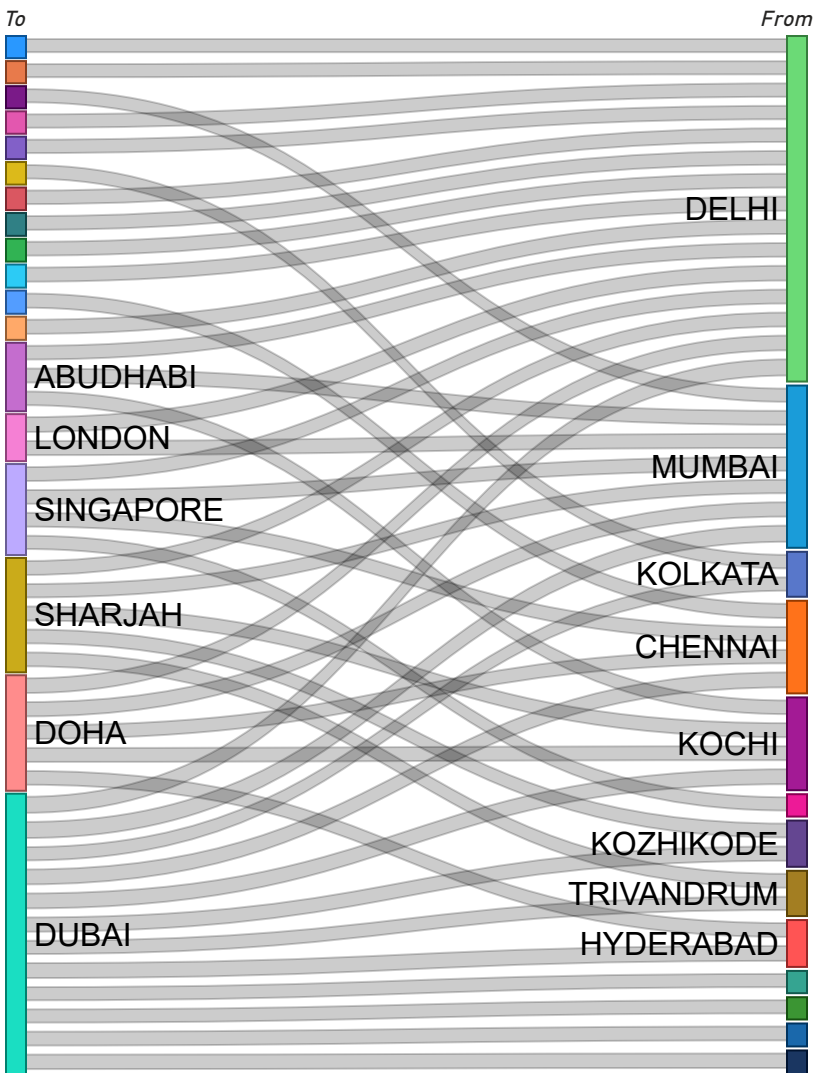
(in numbers)

Quarter ● Q1 ● Q2 ● Q3 ● Q4



Passenger Segment - Traffic Analysis

(in numbers)



Note: Showing values greater than 0.5 M

Select Period

Year

Quarter

Month

Domestic Foreign

Freight Passenger

Inward Outward

3.72M

Inward Freight (tonnes)

2.80M

Outward Freight (tonnes)

82.52M

Inward Passengers (nos)

76.36M

Outward Passengers (nos)

Note: This report has been prepared solely for academic purposes, and it is not intended to be used as a basis for drawing any definitive conclusions or conducting actual research. The information provided should be regarded as a starting point for further investigation. In the event that anyone wishes to refer to this report, it is strongly advised to consult the original and authoritative sources mentioned therein. The accuracy, validity, and applicability of the information presented in this report cannot be guaranteed.