

FILTER PANEL

Outlet Location Type

All

Outlet Size

All

Item Type

All



Developed by  
Saniya Saba

\$1.20M  
TOTAL SALES



\$141  
AVG SALES



\$8,523  
NO OF ITEMS

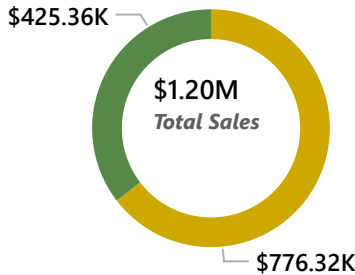


\$3.9  
AVG RATING



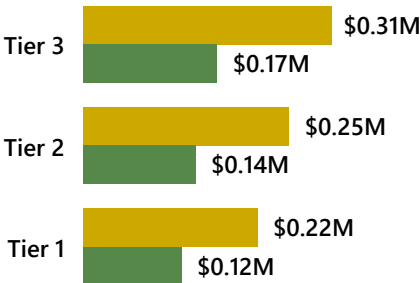
FAT CONTECT

Low Fat Regular

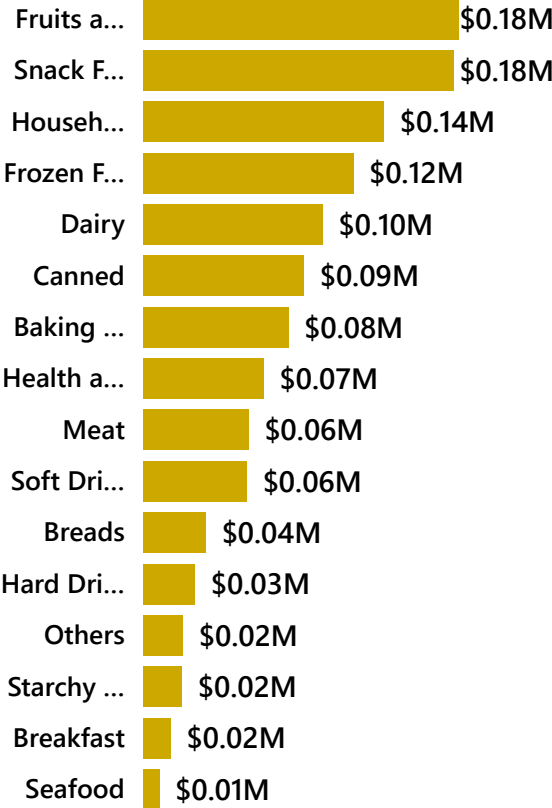


FAT BY OUTLET

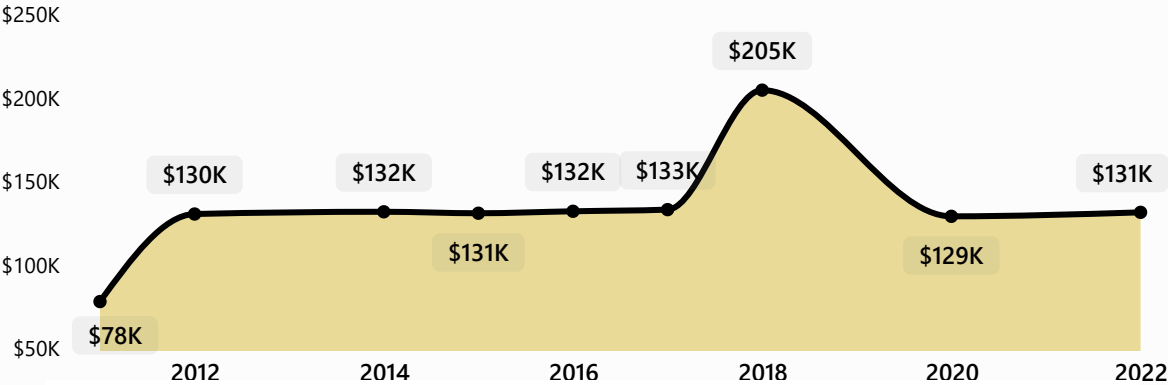
Low Fat Regular



ITEM TYPE

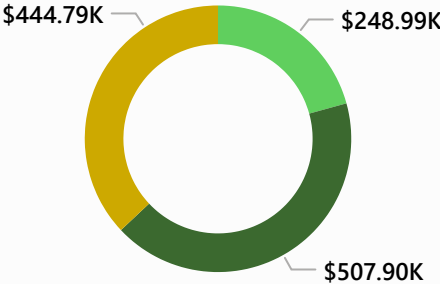


OUTLET ESTABLISHMENT

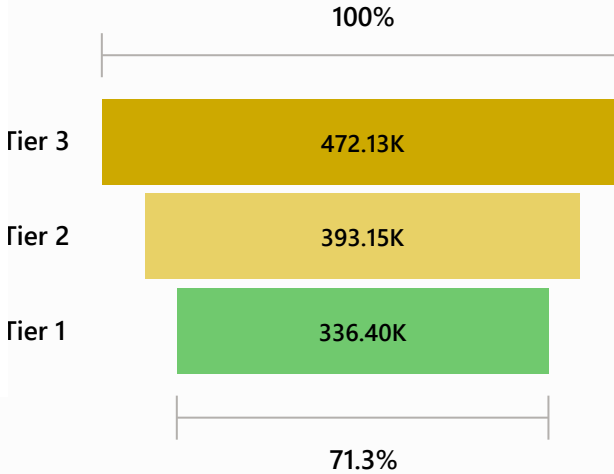


OUTLET SIZE

High Medium Small



OUTLET LOCATION



OUTLET TYPE

Outlet Type	Total Sales	No of Items	Avg Sales	Avg Rating	Item Visibility
Supermarket Type3	\$130.71K	\$935	\$140	\$3.914	0.06
Supermarket Type2	\$131.48K	\$928	\$142	\$3.934	0.06
Supermarket Type1	\$787.55K	\$5,577	\$141	\$3.917	0.06
Grocery Store	\$151.94K	\$1,083	\$140	\$3.934	0.10