

Credit-Card Transaction Report

Revenue

55M

Amount

45M

Interest

7.84M

Count

656K

Card Category	Sum of Revenue	Sum of Transaction Amount	Sum of Interest Earned
Blue	46139398	36957875	64,95,887.74
Gold	2454072	2024078	3,73,784.16
Platinum	1135608	953314	1,61,629.05
Silver	5586332	4586746	8,12,081.28
Total	55315410	44522013	78,43,382.23

Q4 Q3 Q2 Q1

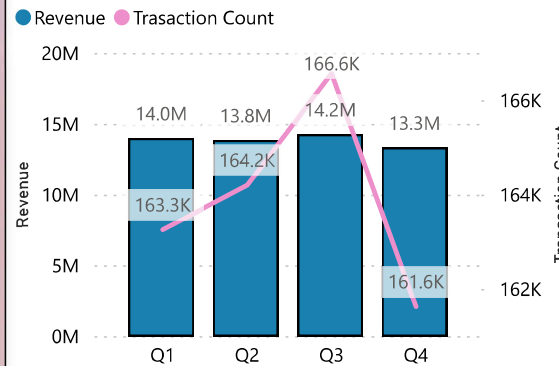
F M Silver Blue Gold Platinum

Week Start Date

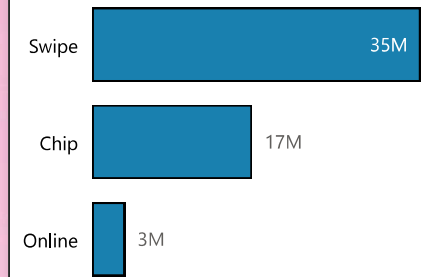
All

Low Med High

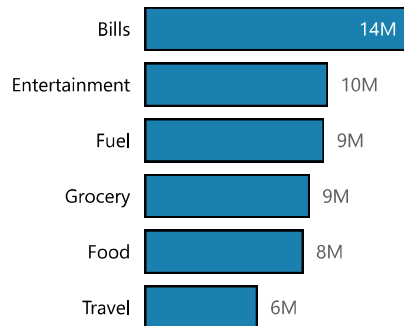
QTR Revenue and Total Trasaction



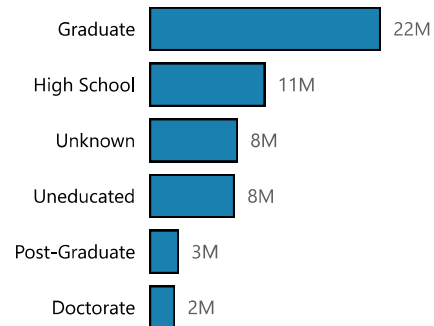
Revenue by Usechip



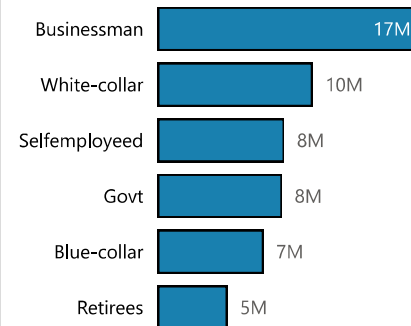
Revenue by Expenditure Type



Revenue by Education



Revenue by Customer Job



Revenue by Card Type

