

# Credit Card Transaction Report

Revenue

57M

Transaction Amt

46M

Interest

8M

Transaction Count

667K

Week\_Start\_Date

All

Q4

Q3

Q2

Q1

Gold

Silver

Blue

Platinum

Income Group

Low

Med

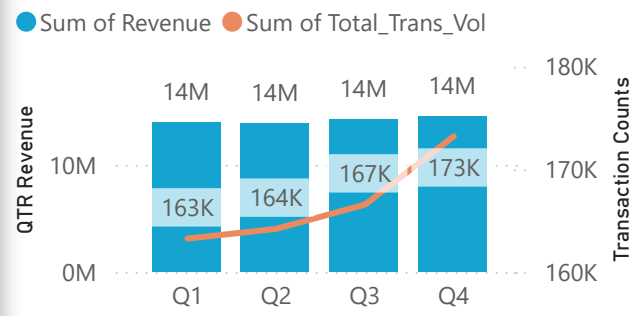
High

F

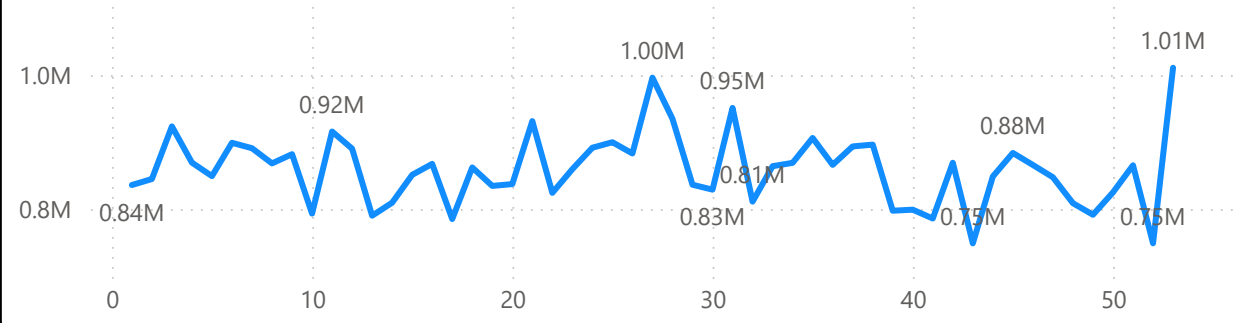
M

Card_Category	Sum of Total_Trans_Amt	Sum of Revenue	Sum of Interest_Earned
Blue	37840749	47188612	6614173
Silver	4647596	5659109	821923
Gold	2091362	2533682	384755
Platinum	953314	1135608	161629
Total	45533021	56517011	7982480

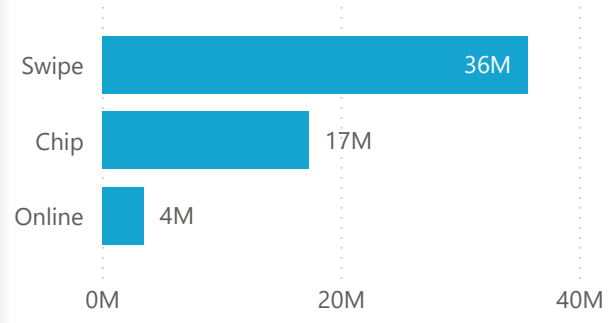
QTR Revenue and Total Trans Count



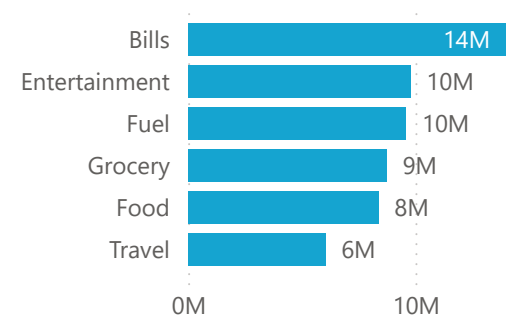
Total\_Trans\_Amt by Week



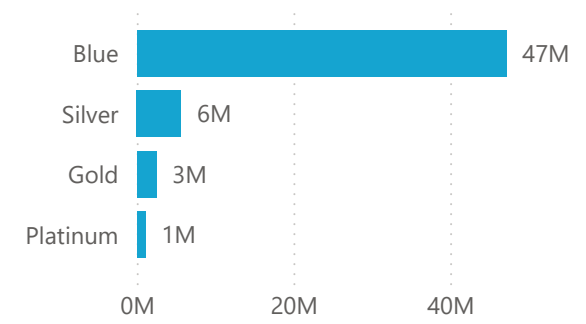
Revenue by Use\_Chip



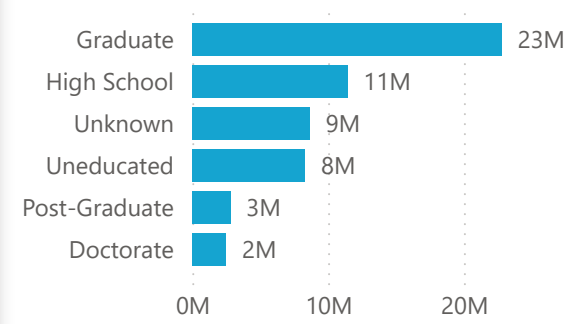
Revenue by Exp\_Type



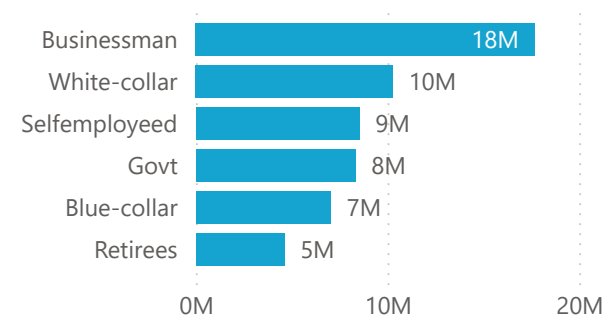
Revenue by Card\_Category



Revenue by Education\_Level



Revenue by Customer\_Job



# Credit Card Transaction Report

Revenue

57M

Income

588M

Interest

8M

CSS

3.19

Week\_Start\_Date

All

Q4

Q3

Q2

Q1

Gold

Silver

Blue

Platinum

Income Group

Low

Med

High

Swipe

Online

Chip

M

F

Delinquent\_Acc Percentage

0

93.94%

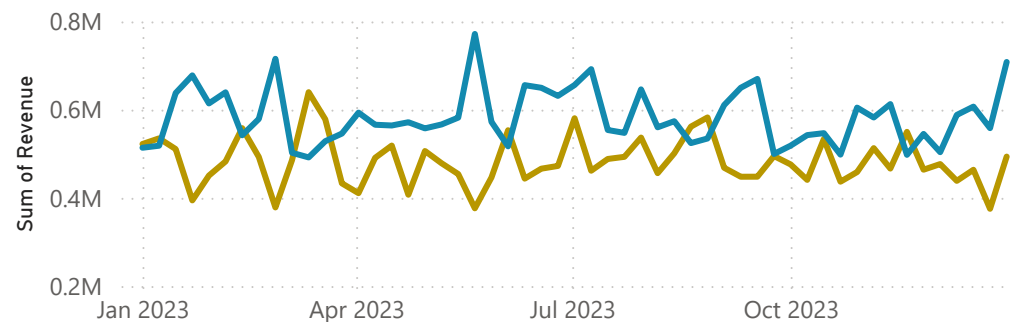
1

6.06%

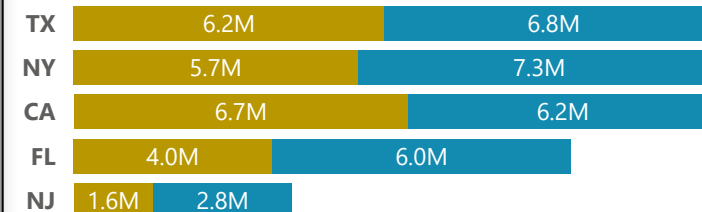
Customer\_Job Total Income Total Revenue Total Interest Earned

Businessman	190350431	17697472	2584604
White-collar	105618475	10283124	1464691
Govt	90834727	8335534	1182231
Selfemployeed	77659931	8542826	1141510
Blue-collar	73516911	7040606	967751
Retirees	49619308	4617448	641692

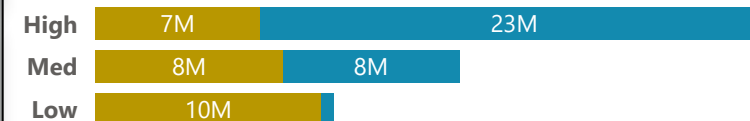
Revenue by Week



Revenue of Top 5 State



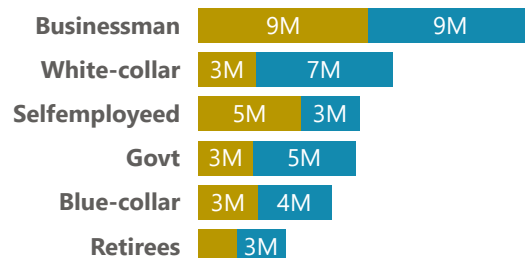
Revenue by Income Group



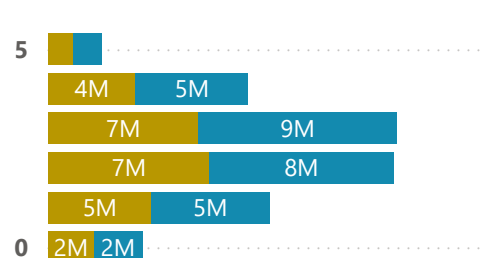
Revenue by Marital\_Status



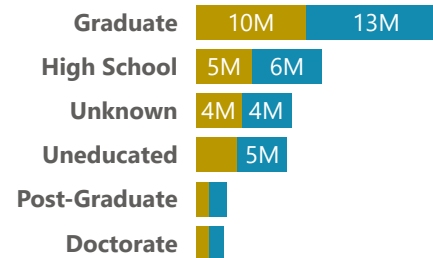
Revenue by Customer\_Job



Revenue by Dependent Count



Revenue by Education Level



Revenue by Age Group

