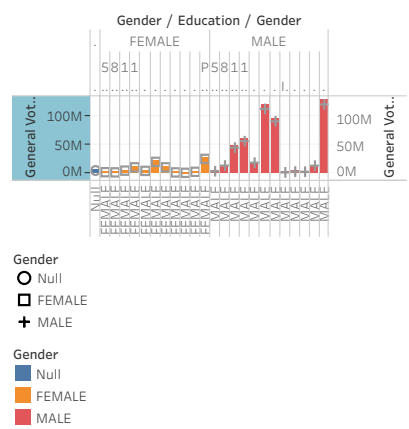
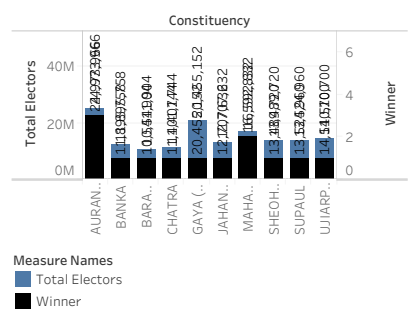


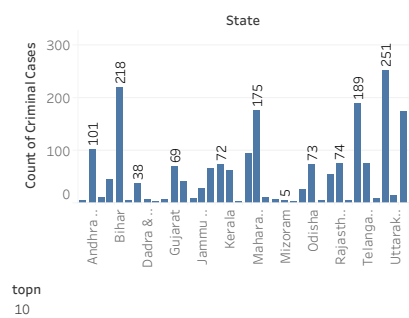
general & education wise general votes



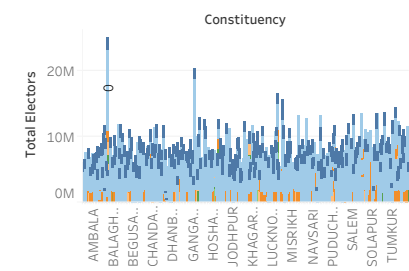
constituency wise winners and electors



stae wise criminal cases



toatal electors



winner by education and category

Education					
Category	Null	5th Pass	8th Pass	10th Pass	12th Pass
Null	0				
GENERAL		2	8	35	
SC		1	3	8	
ST		1	1	2	