

EXPLORE INNOVATIVE TECHNIQUES SUCH AS ENSEMBLE METHODS AND LEARNING ARCHITECTURES TO IMPROVE THE PREDICTION SYSTEMS ACCURACY AND ROBUSTNESS

TEAM LEADER: SANJAY.D

REGISTER NUMBER:510521205502

INTRODUCTION:

- ✓ In today's fast-paced and data-driven world, the need for accurate and robust prediction systems has never been more critical.
- ✓ Ensemble methods, a group of machine learning techniques, have gained popularity for their ability to combine the predictions of multiple models to improve overall accuracy.
- ✓ Deep learning architectures, on the other hand, have revolutionized the field of artificial intelligence by demonstrating remarkable capabilities in tasks such as image recognition, natural language processing, and speech recognition.
- ✓ The motivation behind exploring ensemble methods and deep learning architectures for prediction systems lies in their ability to handle a wide range of data types, adapt to changing patterns, and provide superior predictive performance.
- ✓ Ensemble methods combine the strengths of multiple models, reducing biases and error.

ENSEMBLE METHODS:

Ensemble methods combine multiple models to produce more accurate and robust predictions. Here are some popular ensemble techniques and their applications.

a. Random Forest: Random Forest is a widely used ensemble method that builds multiple decision trees and aggregates their predictions. It's effective for tasks like classification, regression, and feature importance ranking.

b. Gradient Boosting: Gradient Boosting methods like XGBoost and LightGBM iteratively train weak models to correct the errors of previous models. They are highly effective for structured data and have won numerous Kaggle competitions.

c. AdaBoost: AdaBoost focuses on combining several weak classifiers to create a strong classifier. It's particularly useful for binary classification problems.

d. Stacking: Stacking involves training multiple diverse models (e.g., different algorithms or hyperparameters) and then using a meta-learner to combine their predictions. This approach is versatile and often produces excellent results.

DEEP LEARNING ARCHITECTURE:

- ✓ Deep learning architectures, particularly deep neural networks, have shown remarkable performance in various prediction tasks. Here's how deep learning can be applied to improve prediction accuracy and robustness:

a. Convolutional Neural Networks (CNNs): CNNs excel in tasks involving grid-like data, such as image and video analysis. They automatically learn hierarchical features, making them suitable for object detection, image classification, and more.

b. Recurrent Neural Networks (RNNs): RNNs are designed for sequential data and have found applications in natural language processing, time series forecasting, and speech recognition. Variants like LSTM and GRU improve their ability to capture long-term dependencies.

c. Transformer Models: Transformer models, such as BERT and GPT, have revolutionized natural language understanding and generation tasks. They are adept at tasks like sentiment analysis, language translation, and text summarization.

d. AutoML and Neural Architecture Search (NAS): These techniques automate the process of designing neural network architectures, enabling the discovery of optimal structures for specific prediction tasks.

Deep learning architectures are data-hungry and require substantial computational resources, but they excel at capturing complex patterns in various forms of data.

HYBRID APPROACHES:

- ✓ Combining ensemble methods and deep learning architectures can yield even better results. For instance, you can use an ensemble of deep neural networks or integrate deep learning features into ensemble models. Hybrid approaches leverage the strengths of both worlds for enhanced accuracy and robustness.

Regularization and Interpretability:

- ✓ Regularization techniques like dropout, batch normalization, and weight decay help prevent overfitting in deep learning models. Additionally, techniques for interpreting and explaining model predictions, such as SHAP values and LIME, can enhance model robustness by providing insights into model behavior.

DATA AUGMENTATION AND TRANSFER LEARNING:

- ✓ Techniques like data augmentation and transfer learning can be used to improve deep learning model robustness.
- ✓ Data augmentation generates additional training data by applying various transformations to the original data, while transfer learning leverages pre-trained models on large datasets for related tasks.

Random Forest:

Random Forest is an ensemble learning algorithm that builds multiple decision trees and combines their predictions. Each tree is trained on a random subset of the data and features, reducing overfitting and improving generalization.

Here's a Python code snippet demonstrating the use of Random Forest for predictive modeling:

python

Copy code

```
from sklearn.ensemble import RandomForestClassifier
from sklearn.model_selection import train_test_split
```

```
from sklearn.metrics import accuracy_score

# Load your dataset and split it into training and testing sets
X_train, X_test, y_train, y_test = train_test_split(X, y, test_size=0.2)

# Create a Random Forest classifier
rf_classifier = RandomForestClassifier(n_estimators=100,
random_state=42)

# Train the classifier on the training data
rf_classifier.fit(X_train, y_train)

# Make predictions on the test data
y_pred = rf_classifier.predict(X_test)

# Calculate the accuracy of the model
accuracy = accuracy_score(y_test, y_pred)
print(f"Random Forest Accuracy: {accuracy}")
```

Gradient Boosting:

Gradient Boosting is another ensemble method that builds multiple decision trees sequentially, with each tree correcting the errors of the previous one. It is known for its high predictive accuracy.

Here's a Python code snippet demonstrating the use of Gradient Boosting for predictive modeling:

python

Copy code

```
from sklearn.ensemble import GradientBoostingClassifier
from sklearn.model_selection import train_test_split
from sklearn.metrics import accuracy_score

# Load your dataset and split it into training and testing sets
X_train, X_test, y_train, y_test = train_test_split(X, y, test_size=0.2)

# Create a Gradient Boosting classifier
gb_classifier = GradientBoostingClassifier(n_estimators=100,
learning_rate=0.1, random_state=42)

# Train the classifier on the training data
gb_classifier.fit(X_train, y_train)

# Make predictions on the test data
y_pred = gb_classifier.predict(X_test)

# Calculate the accuracy of the model
accuracy = accuracy_score(y_test, y_pred)
```

```
print(f"Gradient Boosting Accuracy: {accuracy}")
```

Deep Learning Architectures:

Deep learning architectures, particularly neural networks, have gained immense popularity due to their ability to model complex patterns in data. Convolutional Neural Networks (CNNs) and Recurrent Neural Networks (RNNs) are commonly used deep learning architectures.

Convolutional Neural Networks (CNNs):

CNNs are primarily used for image-related tasks but can be adapted to various other domains such as natural language processing and speech recognition. They consist of layers that automatically learn features from the data.

Here's a Python code snippet demonstrating the use of a CNN for image classification using TensorFlow and Keras:

```
python
```

Copy code

```
import tensorflow as tf

from tensorflow.keras import layers, models

from sklearn.model_selection import train_test_split

from sklearn.metrics import accuracy_score

# Load and preprocess your image dataset
```

Define the CNN model

```
model = models.Sequential()

model.add(layers.Conv2D(32, (3, 3), activation='relu',
input_shape=(32, 32, 3)))

model.add(layers.MaxPooling2D((2, 2)))

model.add(layers.Flatten())

model.add(layers.Dense(64, activation='relu'))

model.add(layers.Dense(num_classes, activation='softmax'))
```

Compile the model

```
model.compile(optimizer='adam', loss='categorical_crossentropy',
metrics=['accuracy'])
```

Train the model on the training data

```
model.fit(X_train, y_train, epochs=10, batch_size=64,
validation_data=(X_test, y_test))
```

Evaluate the model

```
test_loss, test_accuracy = model.evaluate(X_test, y_test)

print(f"CNN Test Accuracy: {test_accuracy}")
```

Recurrent Neural Networks (RNNs):

RNNs are specialized for sequential data, making them suitable for time series forecasting, natural language processing, and speech recognition. They have a unique ability to capture temporal dependencies.

Table 1. Structure of the NN: This table outlines each layer of the initial model, providing information about the type of layer, its parameters, and the output dimensions. The model consists of four fully connected layers, each followed by a ReLU activation function. The dimensions of the output gradually decrease, ultimately leading to a two-dimensional output suitable for binary classification.

Table 2. Structure of the Improved Neural Network:
This table presents the details of each layer in the model. It provides information about the layer type, the parameters used in each layer and the output dimensions after passing through each layer. This model includes various techniques to prevent overfitting such as dropout layers and batch normalization.

in **Figure 1**, we illustrate the distribution of the eight features in the diabetes dataset, enabling a comprehensive understanding of each feature's variability and distribution. This is an important preliminary step before any further statistical analysis or application of ML algorithms.

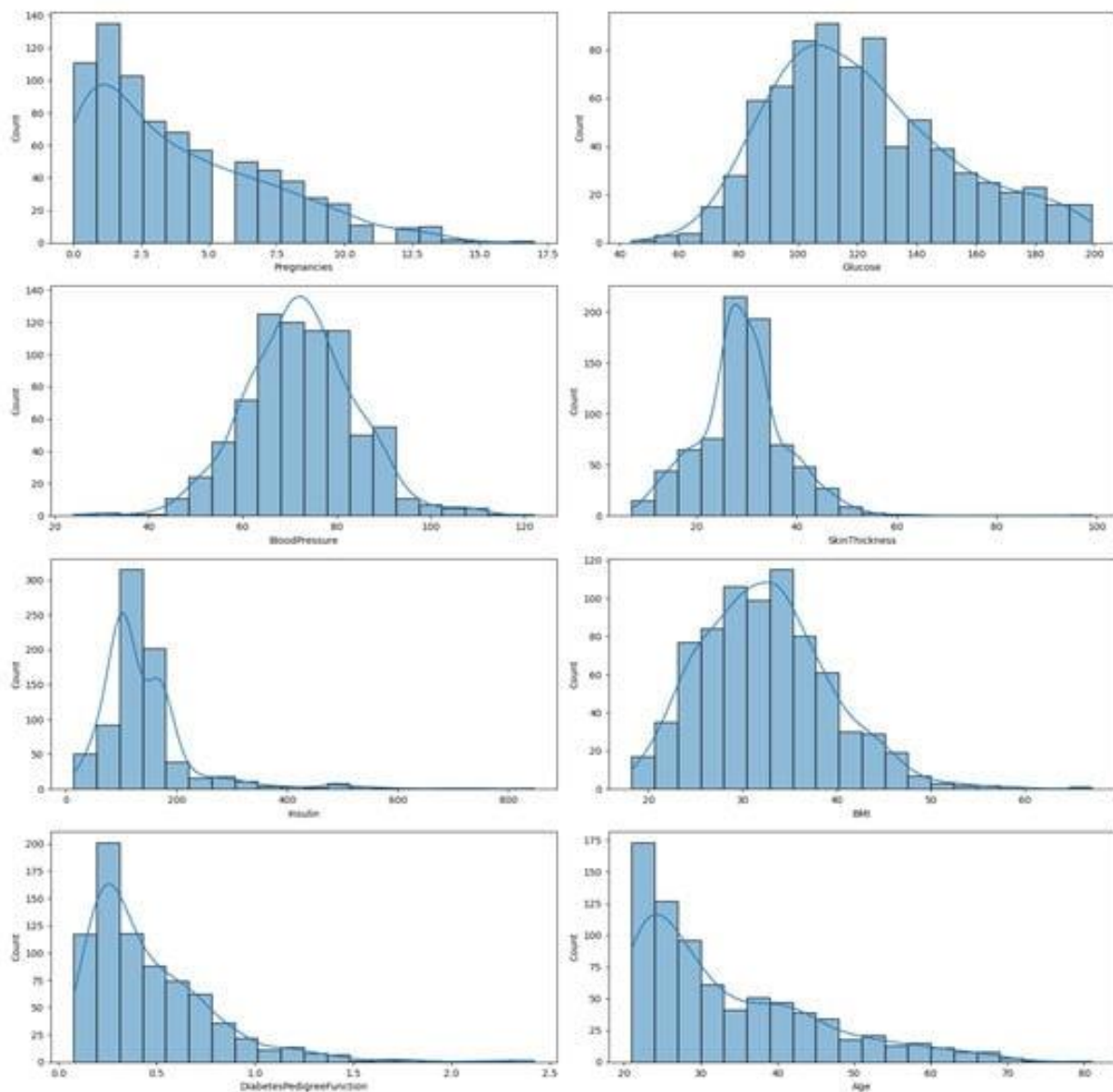


Figure 1. Distribution of variables in the Diabetes dataset. Each subplot displays a histogram along with the Kernel Density Estimate (KDE; line in blue) for each of the eight features: Pregnancies, Glucose, BloodPressure, SkinThickness, Insulin, BMI, DiabetesPedigreeFunction, and Age. These distributions provide an overview of the data's spread and central

tendencies.

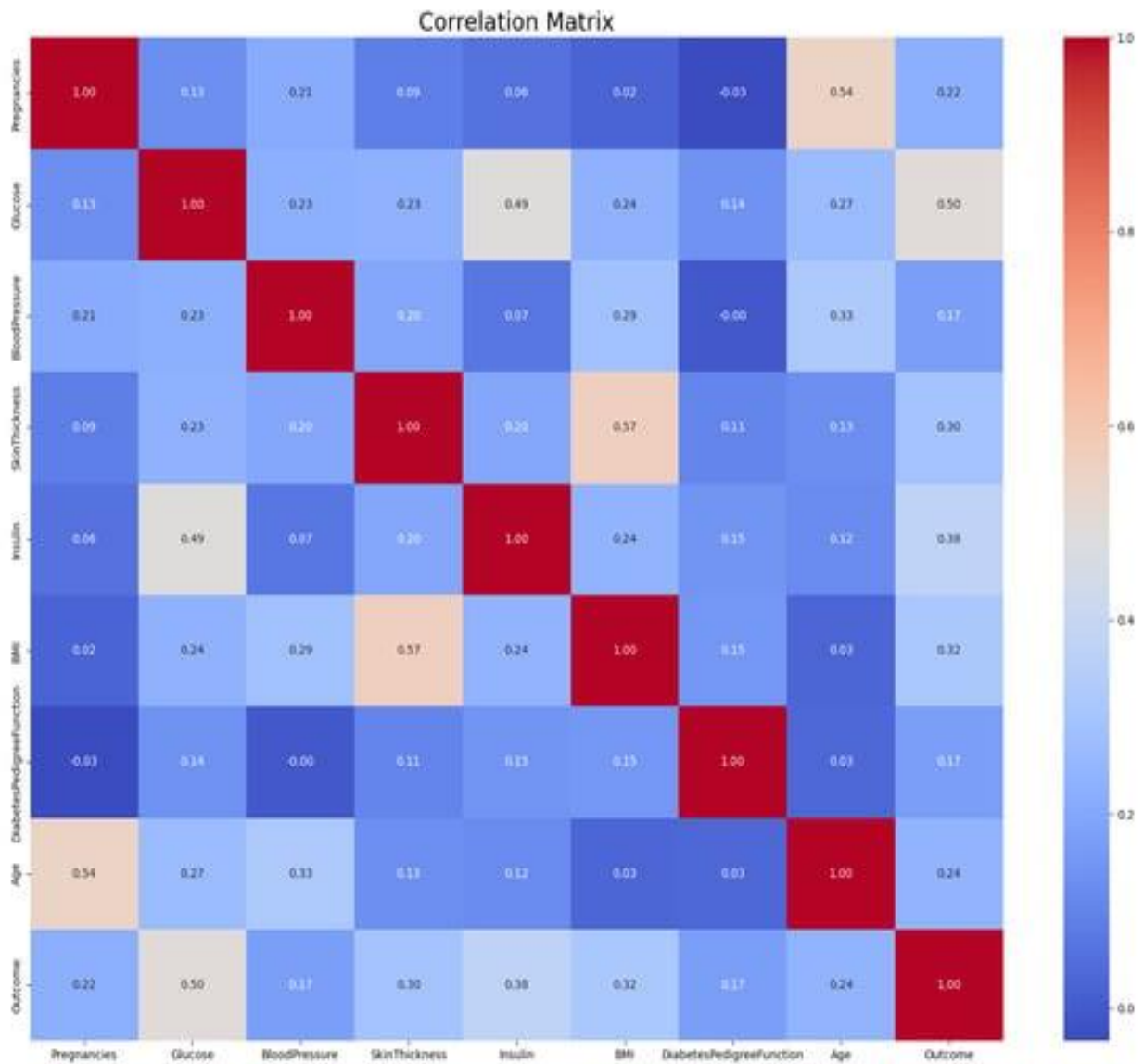
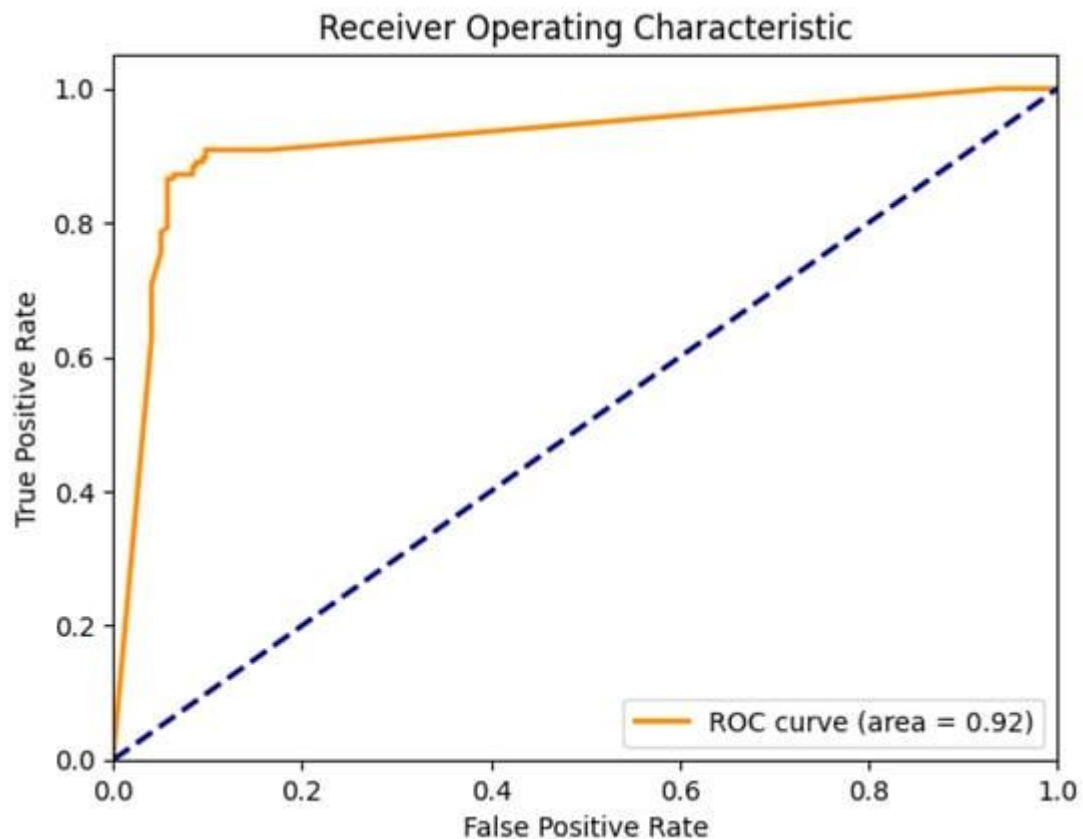


Figure 3. This two-tiered, or 'stacked', model architecture allows us to increase the complexity and performance of our model without overfitting, as the SuperNet is learning from the predictions of multiple models instead of raw data.



Conclusion: as we move forward into the next phase of our project, it is imperative that we continue to push the boundaries of predictive systems. To enhance accuracy and robustness, we should consider embracing innovative techniques such as ensemble methods and advanced learning architectures. These methods offer promising avenues for improving our predictive capabilities, ensuring that our systems remain at the forefront of their respective fields. By embracing innovation and continuously exploring new approaches, we can strive for even greater precision and reliability in our

predictions, ultimately advancing the success of our project and the broader domain it serves.