

Entertainment Cinema Scope Analytics Dashboard

Movie Count

7664

Movie Gross Earning

2847246203

Genrewise Gross Earning

142777628

Avg.IMDb Score of Movies

6.6

Company in Prod Count

15

Actor Gross Earning

46563961

Movie Count in a Year

92

Top Country Movie Prod.

United States

name

8 Heads...

8 Mile

8 Millio...

8 Secon...

year

1999

2000

2001

2002

star

Adam Be...

Adam Br...

Adam Dri...

Adam Sa...

genre

Action

Advent...

Animat...

Biogra...

compa...

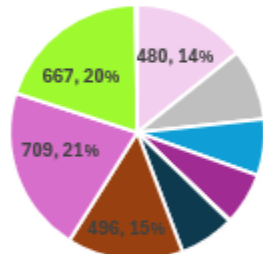
Imperial ...

In The Ba...

Incentive...

In-Cine ...

Movie Performance Rating



Rating

Decade

- Approved 1980
- PG 1980
- PG 1990
- PG 2000
- PG 2010

+

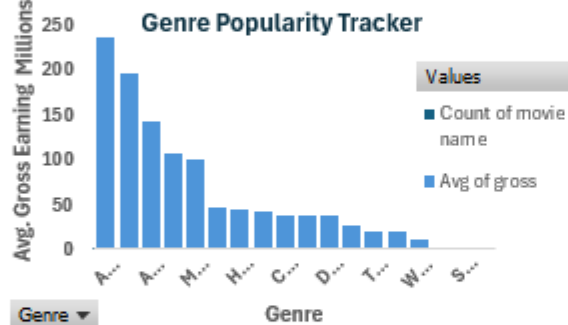
-

Count of...

Genre...

Name

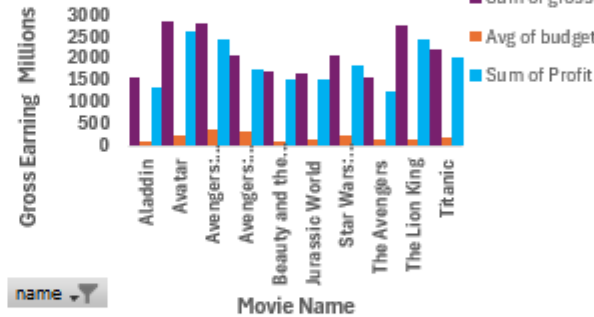
Runti...



Genre

Genre

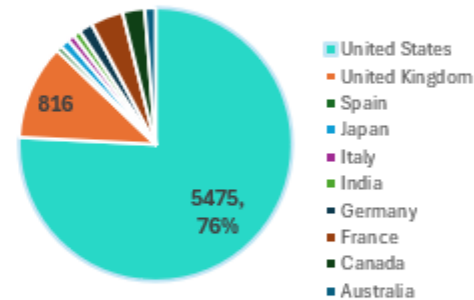
Financial Analysis of Movies



name

Movie Name

Country Wise Movie Production



Star

Director Analysis Panel



Director

Directors Name

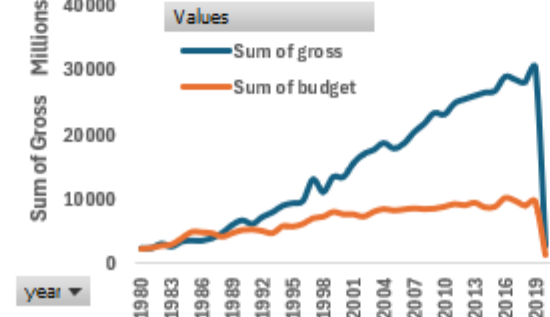
Values

Avg of gross

Avg of IMDb score

gen...

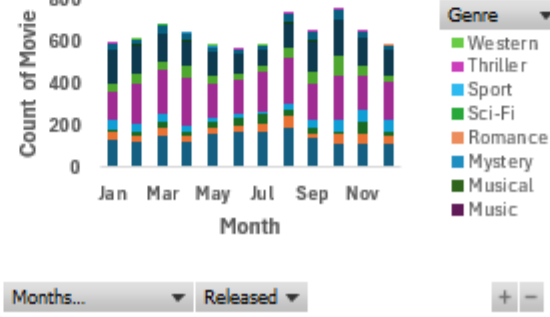
Trends Between Budget & Gross



year

Year

Monthwise Movie Released



Months...

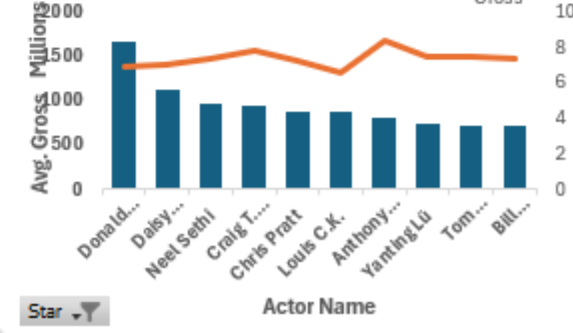
Released

+

-

Direct...

Star Analysis



Star

Actor Name