

year

2012

2013

2014

2015

General store's sales and profit analysis

12,642,501.9

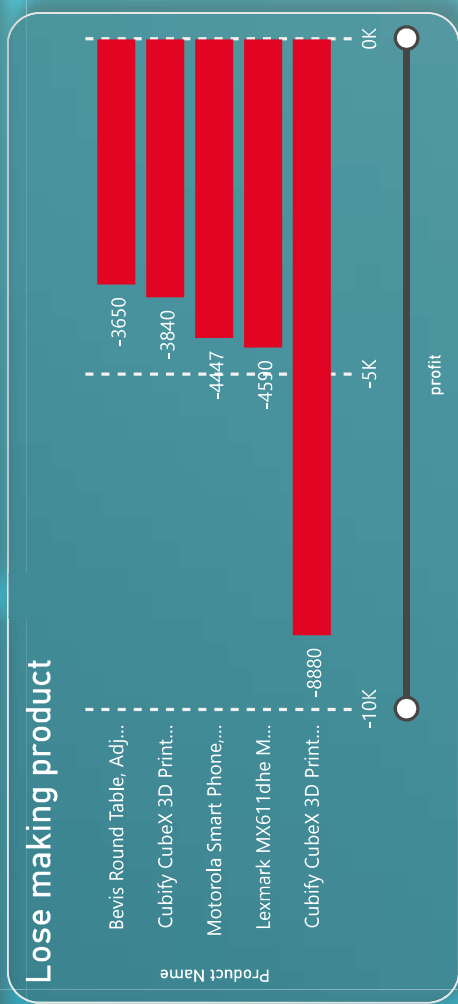
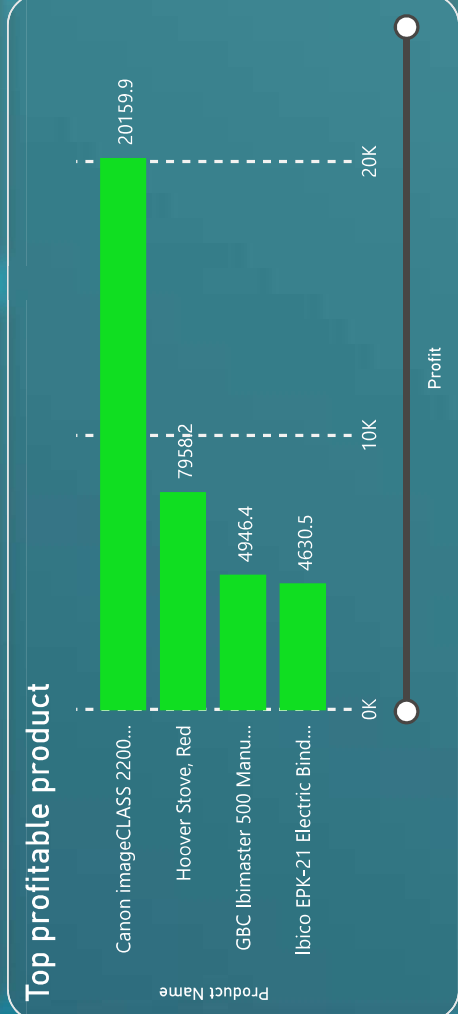
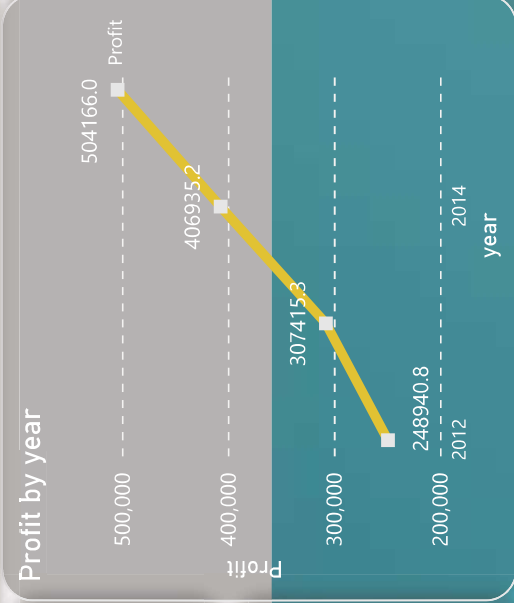
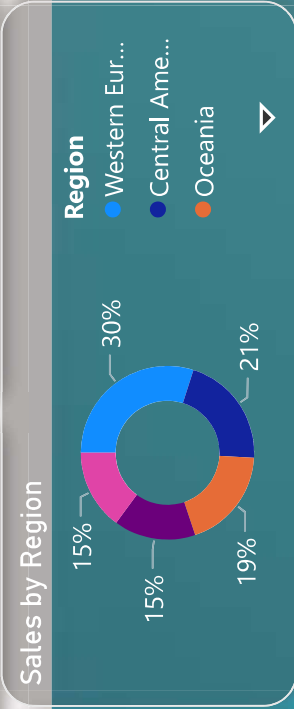
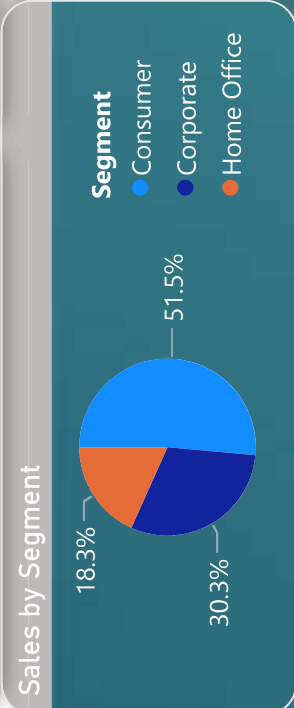
Sales

178312.0

Quantity

4.0

avg.delivery day



CountryCode

1

ZOMATO RESTAURANT NETWORK ANALYSIS

2422

No. of restaurant

1

No. of country

19

No. of city

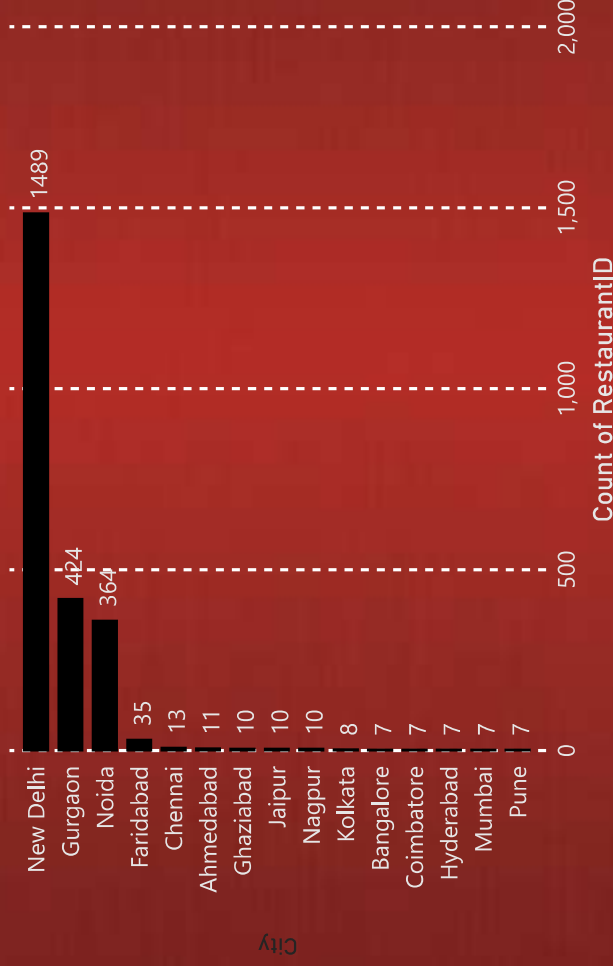
Has_Online_delivery

☐ No
☒ Yes

Price_range

☐ 1
☐ 2
☐ 3
☐ 4

Count of RestaurantID by City



RestaurantName	Rating
#OFF Campus	3.7
#Urban Cafi©	3.3
18 Degrees Resto Lounge	3.6
19 Flavours Biryani	4.1
2 Bros Kitchen	3.2
21 Gun Salute	3.9
221 B Baker Street	3.2
221 B Baker Street	3.4
221 B Baker Street	3.5
27 Grills	3.3
28 Capri Italy	3.9
33 Food	3.2
34, Chowringhee Lane	2.7
34, Chowringhee Lane	2.8
34, Chowringhee Lane	3.1
361 Restaurant & Banquet	3.4
4 Barrels Cafi© & Lounge	3.5
4 on 44 Restaurant & Bar	2.6
44 Grills	1
4700BC Popcorn	3.2
4700BC Popcorn	3.8
4th Street Cafe	3.5
56 Fresca	3.7
56 Ristorante Italiano	3.7