

COCA Task

Name: Sanjoi Sethi

Reg. No.: 18BCE2261

1) **Kennedy:**

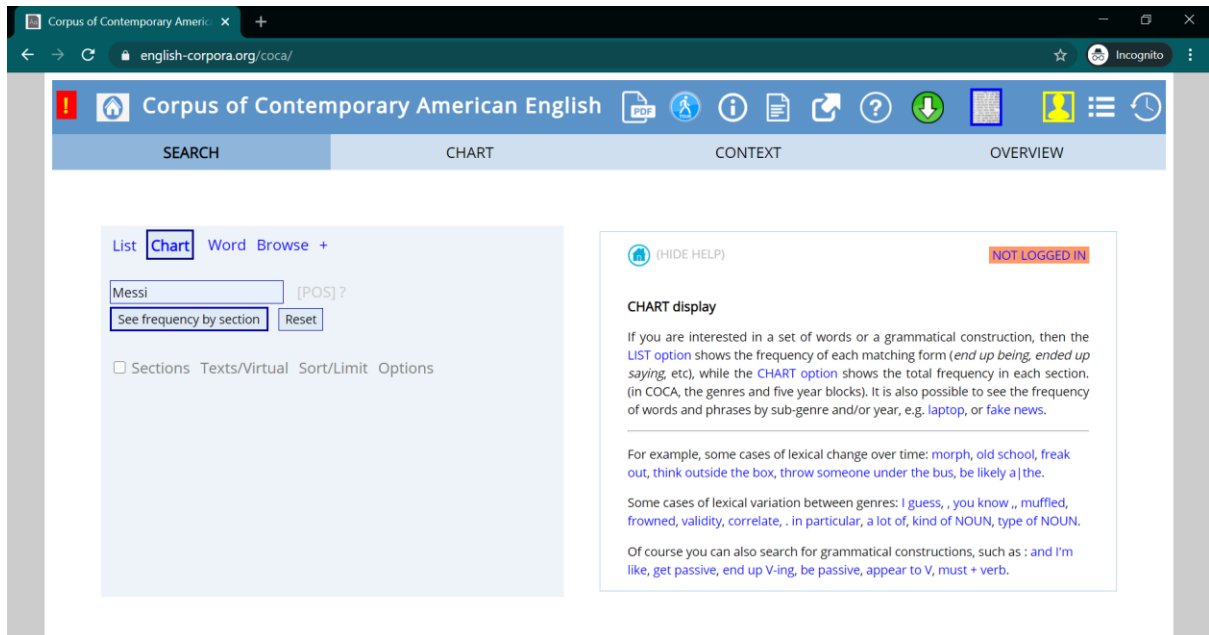
The screenshot shows a web browser window with the address bar displaying 'english-corpora.org/coca/'. The website is titled 'Corpus of Contemporary American English'. The navigation bar includes 'SEARCH', 'FREQUENCY', 'CONTEXT', and 'OVERVIEW'. The 'Chart' view is selected, showing a search for 'Kennedy'. The search results are displayed in a table with columns for 'Frequency' and 'POS'. The table shows that 'Kennedy' is a NOUN with a frequency of 1. The 'Chart' view also includes a 'See frequency by section' button and a 'Reset' button. The 'Chart' view is currently empty, showing only the header row.

The screenshot shows the COCA website interface. At the top, there's a navigation bar with tabs for SEARCH, CHART, CONTEXT, and ACCOUNT. The CHART tab is selected. Below the navigation bar, there's a link to "CHANGE TO VERTICAL CHART / CLICK TO SEE CONTEXT". The main content area displays a table with word frequency data for the word "see". The table has columns for SECTION, ALL, BLOG, WEB, TV/M, SPOK, FIC, MAG, NEWS, ACAD, and a series of years from 1990-94 to 2015-19. The data is presented in a bar chart format, with the height of the bars representing the frequency. The word "see" is highlighted in the table.

SECTION	ALL	BLOG	WEB	TV/M	SPOK	FIC	MAG	NEWS	ACAD	1990-94	1995-99	2000-04	2005-09	2010-14	2015-19
FREQ	38201	2728	4024	1662	12222	1805	5095	7492	3173	6954	6932	4719	4531	4624	3689
WORDS (M)	993	128.6	124.3	128.1	126.1	118.3	126.1	121.7	119.8	139.1	147.8	146.6	144.9	145.3	144.7
PER MIL	38.47	21.21	32.39	12.98	96.90	15.25	40.41	61.54	26.49	50.01	46.91	32.20	31.26	31.83	25.49

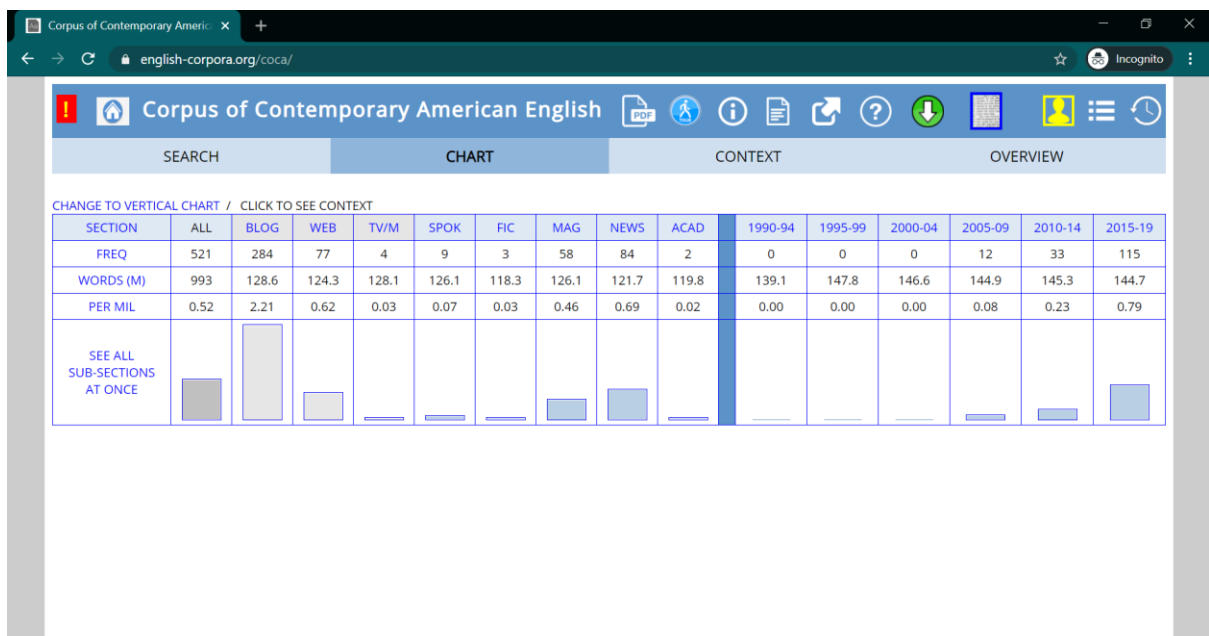
After searching for Kennedy, the frequency of him occurring in the in the Spoken section was maximum and his most active period was from 1990-1994.

2) Messi:



The screenshot shows the COCA search results for the word "Messi". The search bar contains "Messi" and the "Chart" tab is selected. The results are displayed in a table with columns for different sections of the corpus. The "Blog" section has the highest frequency (284), followed by "Web" (124.3) and "TV/M" (128.1). The "1990-94" period shows the highest frequency (139.1).

SECTION	ALL	BLOG	WEB	TV/M	SPOK	FIC	MAG	NEWS	ACAD	1990-94	1995-99	2000-04	2005-09	2010-14	2015-19
FREQ	521	284	77	4	9	3	58	84	2	0	0	0	12	33	115
WORDS (M)	993	128.6	124.3	128.1	126.1	118.3	126.1	121.7	119.8	139.1	147.8	146.6	144.9	145.3	144.7
PER MIL	0.52	2.21	0.62	0.03	0.07	0.03	0.46	0.69	0.02	0.00	0.00	0.00	0.08	0.23	0.79

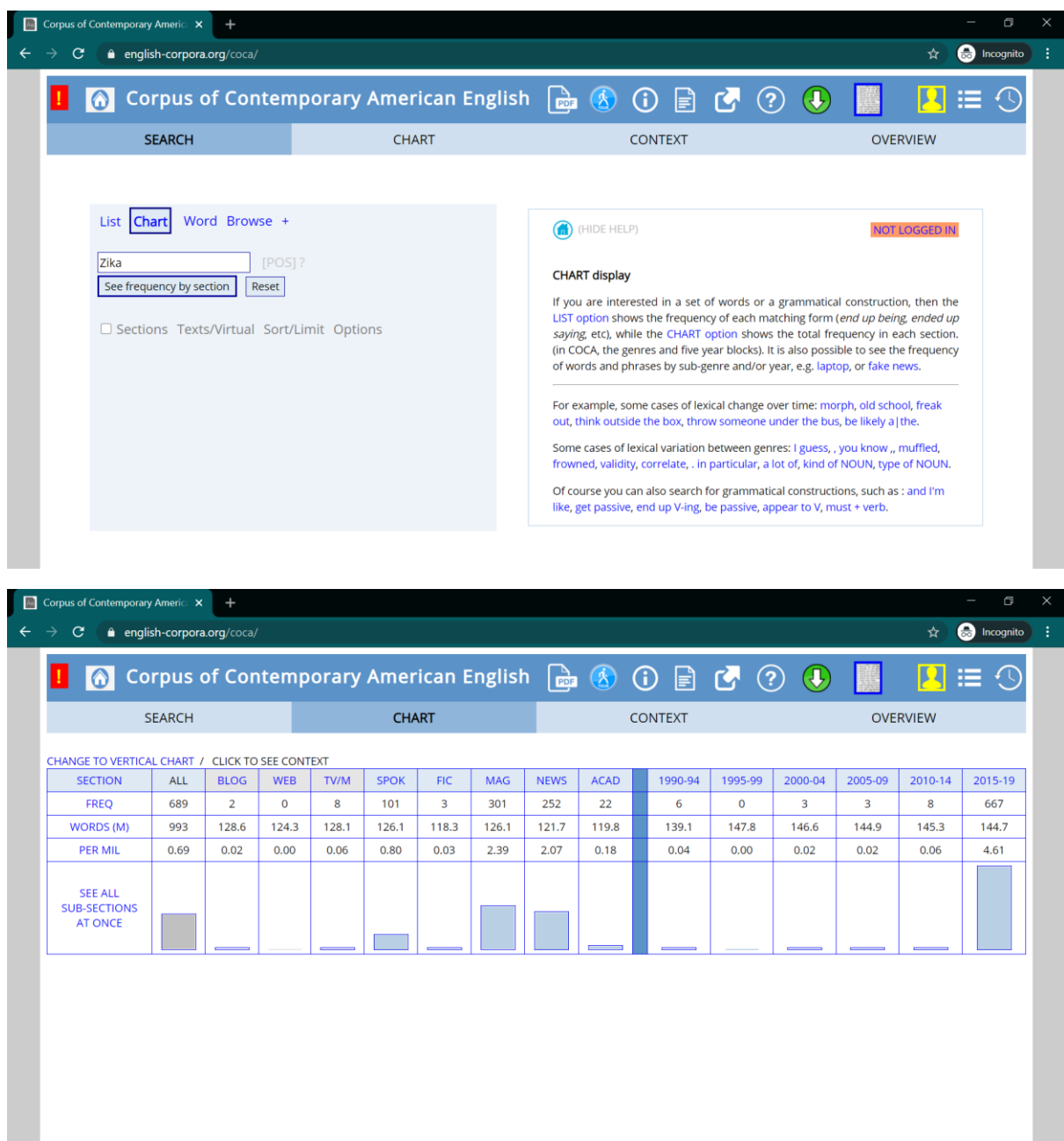


The screenshot shows the COCA search results for the word "Messi" in the "Chart" view. The table displays the frequency of "Messi" across different sections of the corpus and time periods. The "Blog" section has the highest frequency (284), followed by "Web" (124.3) and "TV/M" (128.1). The "1990-94" period shows the highest frequency (139.1).

SECTION	ALL	BLOG	WEB	TV/M	SPOK	FIC	MAG	NEWS	ACAD	1990-94	1995-99	2000-04	2005-09	2010-14	2015-19
FREQ	521	284	77	4	9	3	58	84	2	0	0	0	12	33	115
WORDS (M)	993	128.6	124.3	128.1	126.1	118.3	126.1	121.7	119.8	139.1	147.8	146.6	144.9	145.3	144.7
PER MIL	0.52	2.21	0.62	0.03	0.07	0.03	0.46	0.69	0.02	0.00	0.00	0.00	0.08	0.23	0.79

After searching for Messi, the frequency of him occurring in the in the Blog section was maximum and his most active period was from 2015-19.

3) Zika:



After searching for Zika, the frequency of it occurring in the in the Magazine section was maximum and its most active period was from 2015-19.