

Sales Dashboard

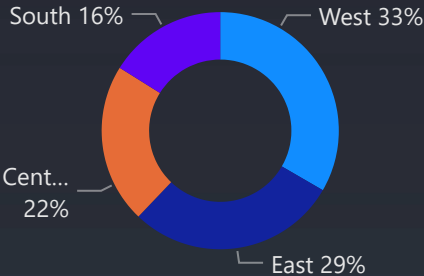
Central

East

South

West

Sum of Sales by Region



Orders

22K

Sales

1.6M

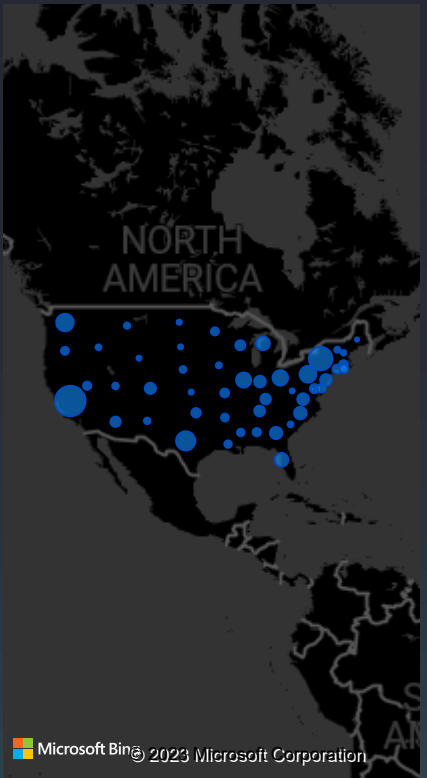
Profit

175K

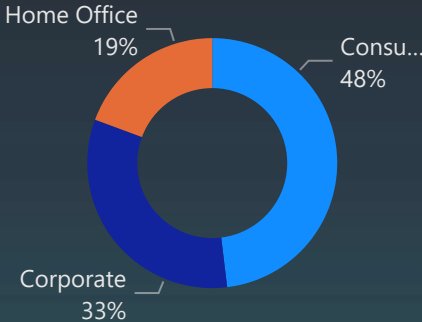
Avg Days For Delivery

4

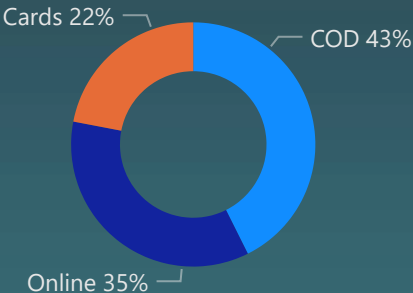
Sum of Sales and Sum of Profit by State



Sum of Sales by Segment

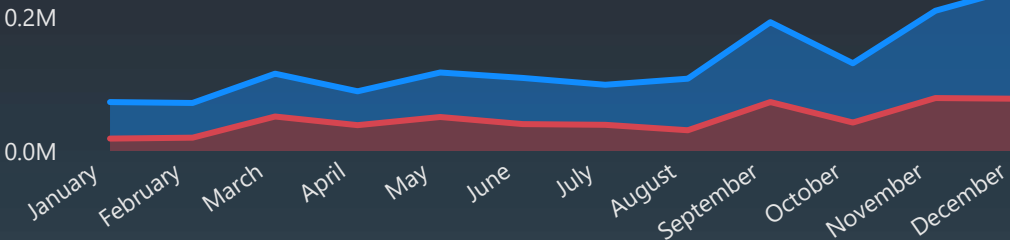


Sum of Sales by Payment Mode

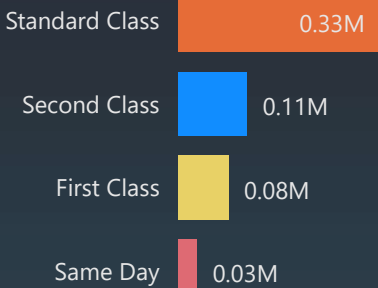


Monthly Sales

Year ● 2019 ● 2020

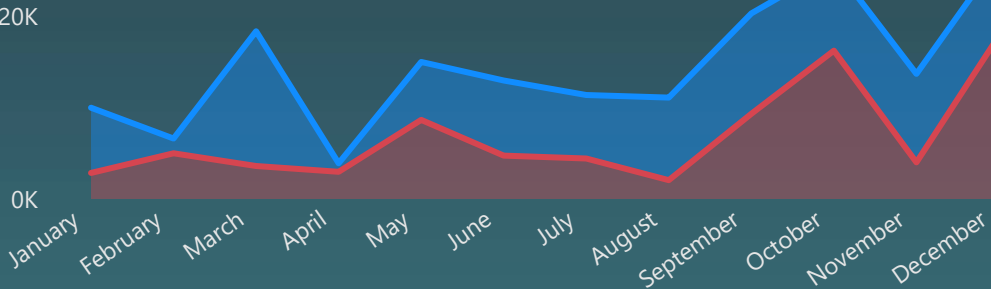


Sales by Ship Mode

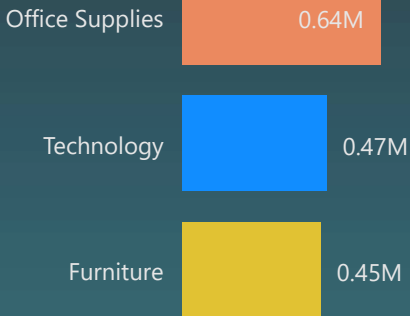


Monthly Profit

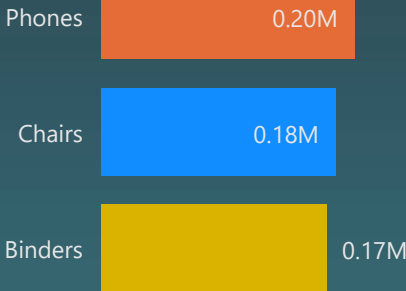
Year ● 2019 ● 2020



Sum of Sales by Category

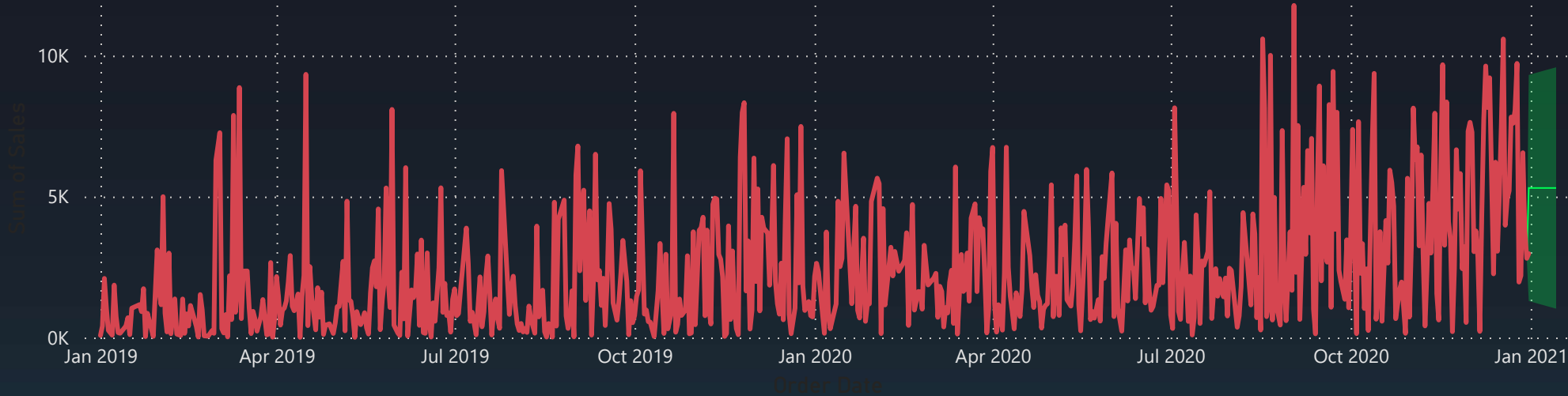


Sum of Sales by Sub-Category

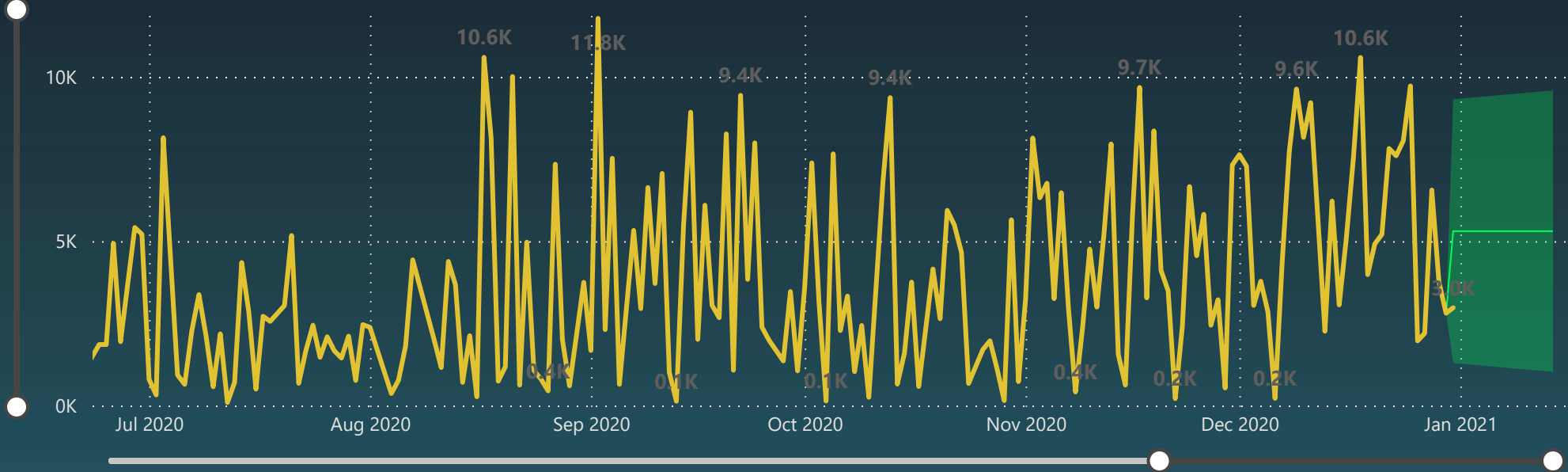


Sales Forecast -15 Days Forecast

Sales Forecast-15 Day



Sales ForeCast - 15 Days



State	
Califor...	0.34M
New Yo...	0.19M
Texas	0.12M
Washin...	0.09M
Pennsyl...	0.08M
Ohio	0.07M
Illinois	0.06M
Florida	0.05M
Michigan	0.05M
North ...	0.04M
Georgia	0.04M
Virginia	0.03M
New Je...	0.03M
Indiana	0.03M
Colorado	0.03M
Tennes...	0.03M
Kentucky	0.02M
Arizona	0.02M
Wiscon...	0.02M
Oklaho...	0.02M
Maryla...	0.02M
Connec...	0.02M
Missouri	0.01M
Massac...	0.01M
Rhode ...	0.01M
Delaware	0.01M
Alabama	0.01M
Nevada	0.01M
Minnes...	0.01M
Oregon	0.01M
Sum of Sales	