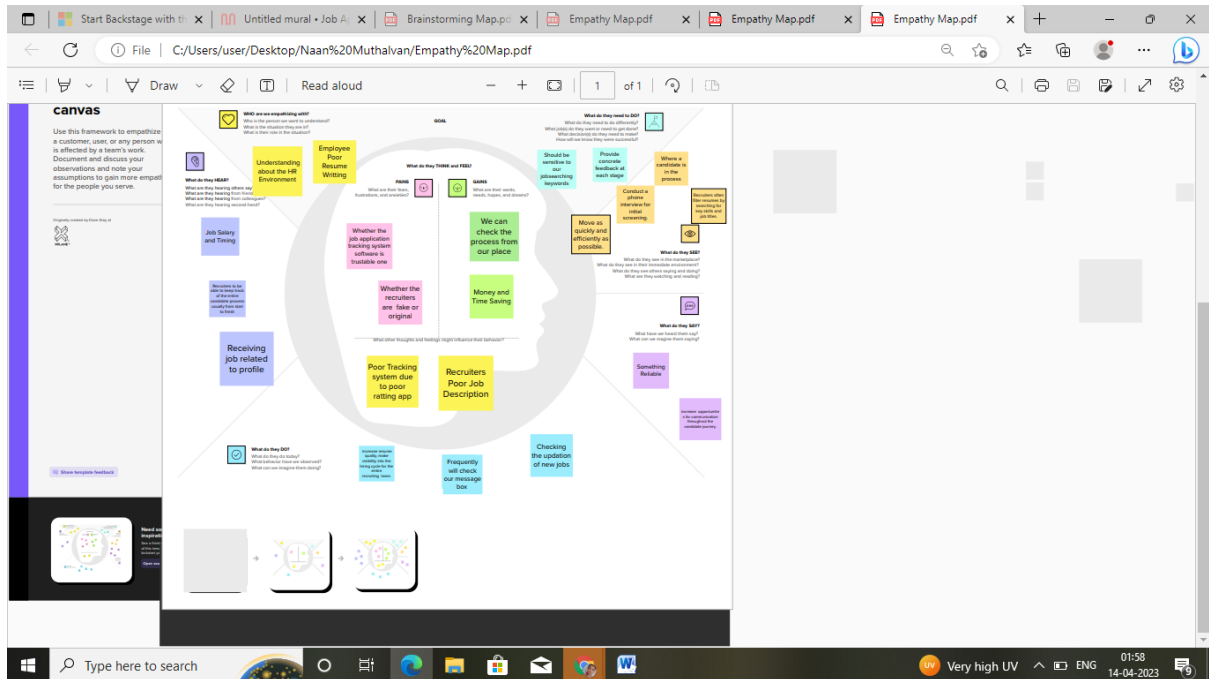
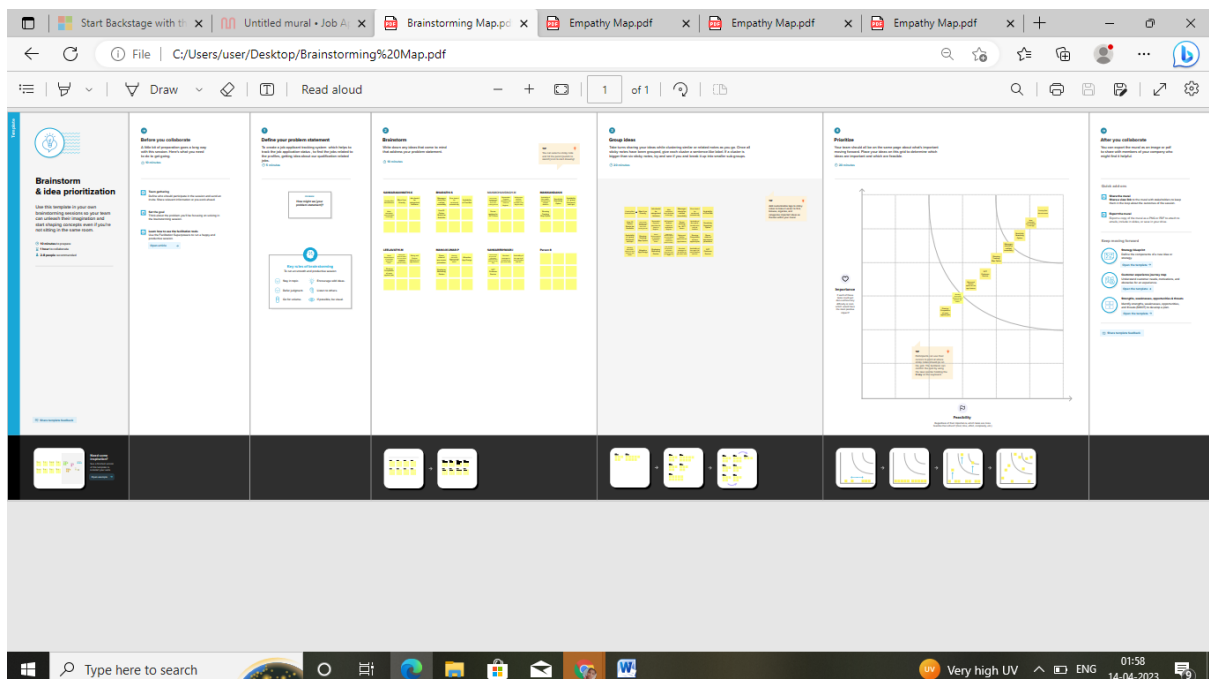


Project outputs

Empathy canvas map



Ideation & Brainstorming map



Milestone-2 objects

The screenshot displays the Salesforce Object Manager interface for a custom object named 'candidate'. The left sidebar lists various configuration options: Details, Fields & Relationships, Page Layouts, Lightning Record Pages, Buttons, Links, and Actions, Compact Layouts, Field Sets, Object Limits, Record Types, Related Lookup Filters, Search Layouts, and List View Button Layout. The main content area is titled 'Edit Custom Object candidate' and includes a 'Custom Object Definition Edit' section with 'Save', 'Save & New', and 'Cancel' buttons. Below this, the 'Custom Object Information' section provides details on singular and plural labels, object name, and description. The 'Label' field is set to 'candidate' (Example: Account), and the 'Plural Label' is 'candidates' (Example: Accounts). The 'Object Name' is 'candidate' (Example: Account). The 'Description' field is empty. A 'Context-Sensitive Help Setting' is shown with two options: 'Open the standard Salesforce.com Help & Training window' (selected) and 'Open a window using a Visualforce page'. A tooltip at the bottom right reads 'Edit Custom Object: candidate ~ Salesforce - Developer Edition'.

The screenshot displays the Salesforce Object Manager interface for a custom object named 'Tab'. The left sidebar lists various configuration options: Details, Fields & Relationships, Page Layouts, Lightning Record Pages, Buttons, Links, and Actions, Compact Layouts, Field Sets, Object Limits, Record Types, Related Lookup Filters, Search Layouts, and List View Button Layout. The main content area is titled 'Edit Custom Object Tab' and includes a 'Custom Object Definition Edit' section with 'Save', 'Save & New', and 'Cancel' buttons. Below this, the 'Custom Object Information' section provides details on singular and plural labels, object name, and description. The 'Label' field is set to 'Tab' (Example: Account), and the 'Plural Label' is 'Tabs' (Example: Accounts). The 'Object Name' is 'Tab' (Example: Account). The 'Description' field is empty. A 'Context-Sensitive Help Setting' is shown with two options: 'Open the standard Salesforce.com Help & Training window' (selected) and 'Open a window using a Visualforce page'. A tooltip at the bottom right reads 'Edit Custom Object: Tab ~ Salesforce - Developer Edition'.

Project outputs

This screenshot shows the 'Details' page for the 'Job Application' object in Salesforce's Object Manager. The left sidebar contains a navigation menu with options like 'Fields & Relationships', 'Page Layouts', and 'Lightning Record Pages'. The main content area displays the object's configuration, including its API Name ('Job_Application__c'), Singular Label ('Job Application'), Plural Label ('Job Applications'), and various settings such as 'Enable Reports' (checked), 'Track Activities' (checked), and 'Deployment Status' (Deployed). The top of the page shows the Salesforce Setup navigation bar and the current user's profile.

This screenshot shows the 'Custom Object Definition Edit' page for the 'Job Application' object. The page is divided into sections for 'Custom Object Information' and 'Enter Record Name Label and Format'. In the 'Custom Object Information' section, fields for 'Label' (Job Application), 'Plural Label' (Job Applications), and 'Object Name' (Job_Application) are visible. The 'Enter Record Name Label and Format' section at the bottom provides instructions on how the record name is used in various contexts. The top navigation bar and sidebar are consistent with the previous screenshot.

Project outputs

Milestone-3 fields

The screenshot displays the Salesforce Object Manager interface for a custom object named 'Recruiter'. The left sidebar shows the 'Details' section with various configuration options. The main area is titled 'Edit Custom Object Recruiter' and contains the 'Custom Object Definition Edit' form. The 'Custom Object Information' section includes fields for 'Label' (Recruiter), 'Plural Label' (Recruiters), and 'Object Name' (Recruiter). A warning message states: 'The singular and plural labels are used in tabs, page layouts, and reports. Be careful when changing the name or label as it may affect existing integrations and merge templates.' The 'Description' field is empty. The 'Context-Sensitive Help Setting' is set to 'Open the standard Salesforce.com Help & Training window'.

web.whatsapp.com x Recruiter | Salesforce x +

governmentartsandscienc-6a6-dev-ed.develop.lightning.force.com/lightning/setup/ObjectManager/0115i000001zNUe/edit?address=%2F0115i000001zNUe%2Fe%3...

Search Setup

Setup Home Object Manager

SETUP > OBJECT MANAGER
Recruiter

Details

- Fields & Relationships
- Page Layouts
- Lightning Record Pages
- Buttons, Links, and Actions
- Compact Layouts
- Field Sets
- Object Limits
- Record Types
- Related Lookup Filters
- Search Layouts
- List View Button Layout

Edit Custom Object
Recruiter

Custom Object Definition Edit Save Save & New Cancel

Custom Object Information Required Information

The singular and plural labels are used in tabs, page layouts, and reports. Be careful when changing the name or label as it may affect existing integrations and merge templates.

Label Recruiter Example: Account

Plural Label Recruiters Example: Accounts

Starts with vowel sound ☐

The Object Name is used when referencing the object via the API.

Object Name Recruiter Example: Account

Description

Context-Sensitive Help Setting ☒ Open the standard Salesforce.com Help & Training window ☐ Open a window using a Visualforce page

Edit Custom Object: Recruiter - Salesforce - Developer Edition

Type here to search 31°C Sunny 23:34 13-04-2023

The screenshot displays the Salesforce Object Manager interface for a custom field named 'Job title' on the 'Appointment Invitation' object. The left sidebar shows the 'Fields & Relationships' section. The main area is titled 'Edit Appointment Invitation Custom Field Job title' and contains the 'Custom Field Definition Edit' form. The 'Field Information' section includes fields for 'Field Label' (Job title), 'Field Name' (Job_title), and 'Description'. The 'Data Type' is set to 'Text'. The 'Data Owner' is set to 'User'. The 'Field Usage' is set to '--None--'. The 'Data Sensitivity Level' is set to '--None--'. The 'Compliance Categorization' is set to 'Available'.

web.whatsapp.com x Appointment Invitation | Salesforce x +

governmentartsandscienc-6a6-dev-ed.develop.lightning.force.com/lightning/setup/ObjectManager/AppointmentInvitation/FieldsAndRelationships/page?address=...

Search Setup

Setup Home Object Manager

SETUP > OBJECT MANAGER
Appointment Invitation

Details

- Fields & Relationships
- Page Layouts
- Lightning Record Pages
- Buttons, Links, and Actions
- Compact Layouts
- Field Sets
- Object Limits
- Record Types
- Related Lookup Filters
- Search Layouts
- List View Button Layout

Edit Appointment Invitation Custom Field
Job title

Custom Field Definition Edit Change Field Type Save Cancel

Field Information Required Information

Field Label Job title Data Type Text

Field Name Job_title

Description

Help Text

Data Owner User

Field Usage --None--

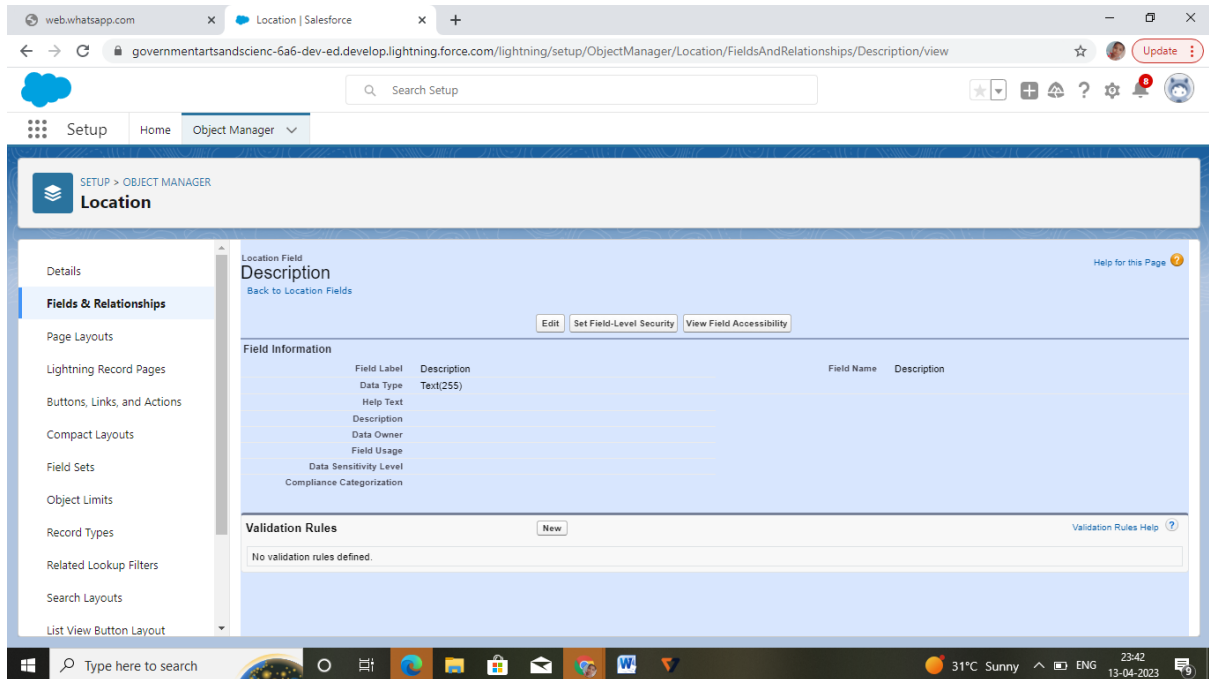
Data Sensitivity Level --None--

Compliance Categorization Available Chosen

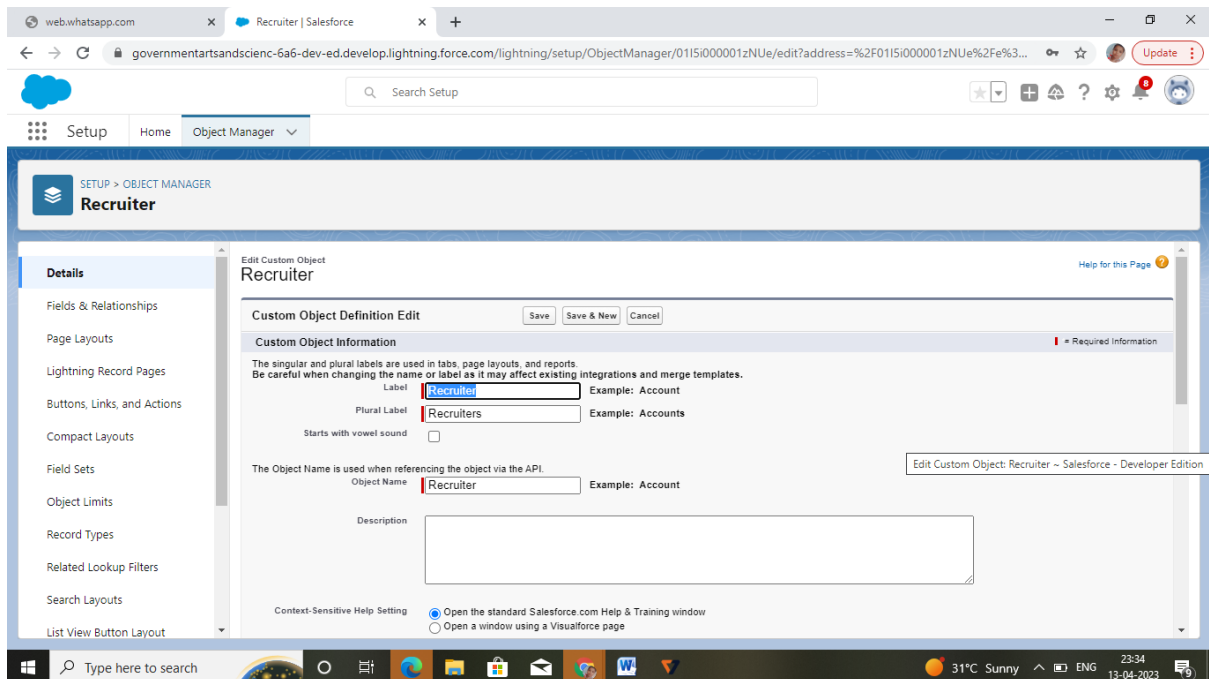
PII HIPAA GDPR PCI

Type here to search 29°C Partly sunny 23:24 13-04-2023

Project outputs



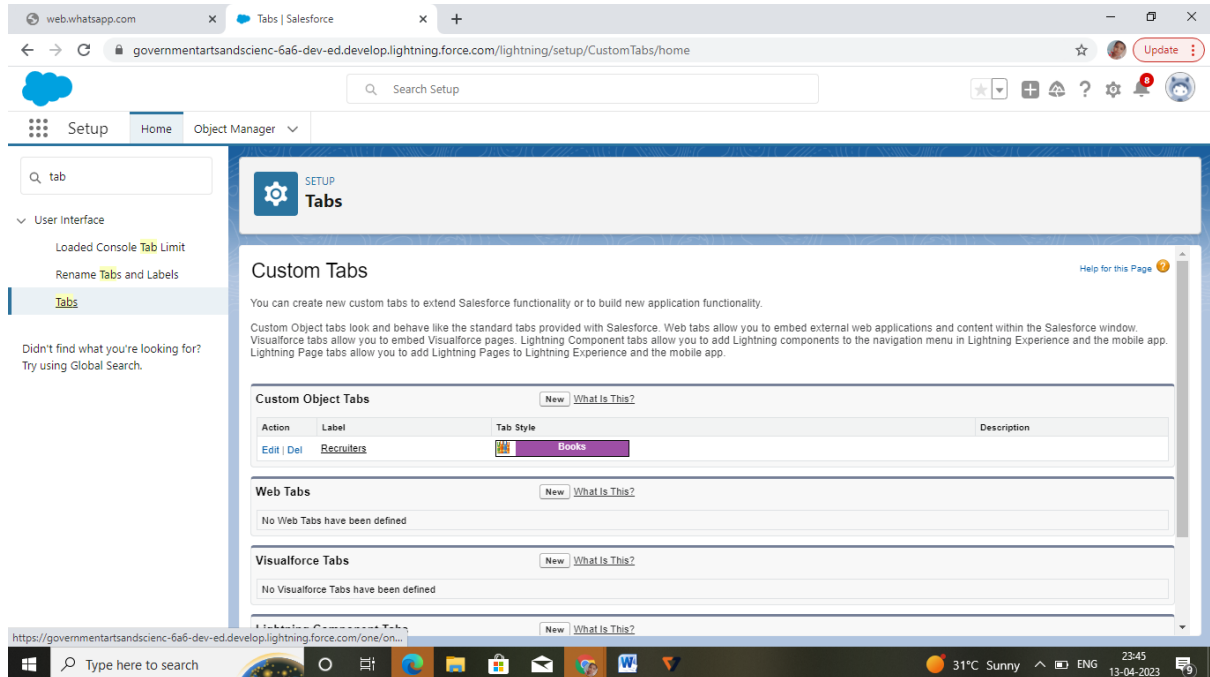
This screenshot shows the Salesforce Setup interface for the 'Location' object. The left sidebar contains a navigation menu with options like 'Details', 'Fields & Relationships', 'Page Layouts', and 'Lightning Record Pages'. The main content area is titled 'Location Field Description' and includes a 'Back to Location Fields' link. Below this, there are tabs for 'Field Information', 'Set Field-Level Security', and 'View Field Accessibility'. The 'Field Information' tab is active, displaying a table with columns for 'Field Label', 'Data Type', 'Help Text', 'Description', 'Data Owner', 'Field Usage', 'Data Sensitivity Level', and 'Compliance Categorization'. The table shows a single entry for 'Text(255)'. Below the table, there is a 'Validation Rules' section with a 'New' button and a message stating 'No validation rules defined.'.



This screenshot shows the Salesforce Setup interface for the 'Recruiter' custom object. The left sidebar contains a navigation menu with options like 'Details', 'Fields & Relationships', 'Page Layouts', and 'Lightning Record Pages'. The main content area is titled 'Edit Custom Object Recruiter' and includes a 'Help for this Page' link. Below this, there are tabs for 'Custom Object Definition Edit', 'Save', 'Save & New', and 'Cancel'. The 'Custom Object Definition Edit' tab is active, displaying a form for defining the custom object. The form includes fields for 'Label' (Recruiter), 'Plural Label' (Recruiters), 'Object Name' (Recruiter), and 'Description'. There are also checkboxes for 'Starts with vowel sound' and 'Context-Sensitive Help Setting'. A warning message states: 'The singular and plural labels are used in tabs, page layouts, and reports. Be careful when changing the name or label as it may affect existing integrations and merge templates.' A tooltip is visible over the 'Object Name' field, stating 'Edit Custom Object: Recruiter ~ Salesforce - Developer Edition'.

Project outputs

Milestone-4 tab



The screenshot shows the Salesforce Setup interface for Custom Tabs. The left sidebar has a search bar with "tab" and a list of categories including "User Interface". The main content area is titled "Custom Tabs" and includes a "Help for this Page" link. Below the title, there is a description of custom tabs and three sections: "Custom Object Tabs", "Web Tabs", and "Visualforce Tabs". Each section has a "New" button and a "What Is This?" link. The "Custom Object Tabs" section contains a table with columns "Action", "Label", "Tab Style", and "Description". The table has one row with "Recruiters" as the label and "Books" as the tab style. The "Web Tabs" and "Visualforce Tabs" sections both show "No [Type] Tabs have been defined".

web.whatsapp.com x Tabs | Salesforce x +

governmentartsandscienc-6a6-dev-ed.develop.lightning.force.com/lightning/setup/CustomTabs/home

Search Setup

Setup Home Object Manager

tab

User Interface

Loaded Console Tab Limit

Rename Tabs and Labels

Custom Tabs

Didn't find what you're looking for? Try using Global Search.

Custom Tabs

You can create new custom tabs to extend Salesforce functionality or to build new application functionality.

Custom Object tabs look and behave like the standard tabs provided with Salesforce. Web tabs allow you to embed external web applications and content within the Salesforce window. Visualforce tabs allow you to embed Visualforce pages. Lightning Component tabs allow you to add Lightning components to the navigation menu in Lightning Experience and the mobile app. Lightning Page tabs allow you to add Lightning Pages to Lightning Experience and the mobile app.

Custom Object Tabs

New What Is This?

Action	Label	Tab Style	Description
Edit Del	Recruiters	Books	

Web Tabs

New What Is This?

No Web Tabs have been defined

Visualforce Tabs

New What Is This?

No Visualforce Tabs have been defined

Lightning Component Tabs

New What Is This?

https://governmentartsandscienc-6a6-dev-ed.develop.lightning.force.com/one/one...

Type here to search

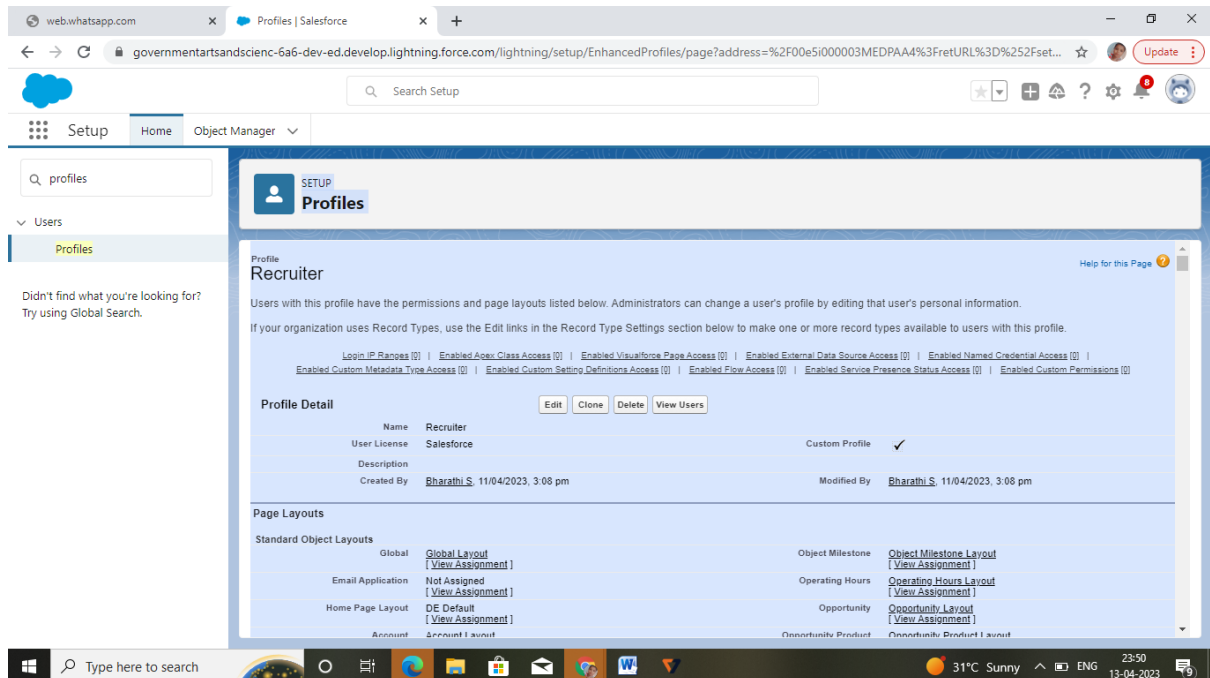
31°C Sunny

ENG

23:45

13-04-2023

Milestone-5 profile



The screenshot shows the Salesforce Setup interface for Profiles. The left sidebar has a search bar with "profiles" and a list of categories including "Users". The main content area is titled "Profiles" and includes a "Help for this Page" link. Below the title, there is a description of profiles and a list of permissions. The "Profile Detail" section shows the "Recruiter" profile with fields for Name, User License, Description, Created By, and Modified By. The "Page Layouts" section shows a table with columns "Standard Object Layouts" and "Page Layouts". The table has rows for "Global", "Email Application", "Home Page Layout", and "Account".

web.whatsapp.com x Profiles | Salesforce x +

governmentartsandscienc-6a6-dev-ed.develop.lightning.force.com/lightning/setup/EnhancedProfiles/page?address=%2F00e5i000003MEDPAA4%3FretURL%3D%252Fset...

Search Setup

Setup Home Object Manager

profiles

Users

Profiles

Didn't find what you're looking for? Try using Global Search.

Profiles

Recruiter

Users with this profile have the permissions and page layouts listed below. Administrators can change a user's profile by editing that user's personal information.

If your organization uses Record Types, use the Edit Links in the Record Type Settings section below to make one or more record types available to users with this profile.

Login IP Ranges (0) | Enabled Apex Class Access (0) | Enabled Visualforce Page Access (0) | Enabled External Data Source Access (0) | Enabled Named Credential Access (0) | Enabled Custom Metadata Type Access (0) | Enabled Custom Setting Definitions Access (0) | Enabled Flow Access (0) | Enabled Service Presence Status Access (0) | Enabled Custom Permissions (0)

Profile Detail

Edit Clone Delete View Users

Name	Recruiter
User License	Salesforce
Description	
Created By	Bharathi S. 11/04/2023, 3:08 pm
Modified By	Bharathi S. 11/04/2023, 3:08 pm

Page Layouts

Standard Object Layouts	Page Layouts
Global	Global Layout [View Assignment]
Email Application	Not Assigned [View Assignment]
Home Page Layout	DE Default [View Assignment]
Account	Account Layout [View Assignment]

Type here to search

31°C Sunny

ENG

23:50

13-04-2023

Project outputs

Milestone-6 users

The screenshot displays the Salesforce Setup interface, specifically the 'Manage Users' page. The left sidebar shows the navigation menu with 'Users' selected. The main content area displays the user profile for 'Hr Manager' and 'Gelli Ganesh'.

User: Hr Manager

User Detail		Role
Name	Hr Manager	Salesforce Platform
Alias	hmana	User License
Email	banousha8@gmail.com	Profile
Username	ananadakumar2001@gmail.com	Standard Platform User
Nickname	Bangu	Active
Title		Marketing User
Company		Offline User
Department		Knowledge User
Division		Flow User
Address		Service Cloud User
Time Zone	(GMT+05:30) India Standard Time (Asia/Kolkata)	Site.com Contributor User
Locale	English (India)	Site.com Publisher User
Language	English	WDC User
Delegated Approver		Mobile Push Registrations

User: Gelli Ganesh

User Detail		Role
Name	Gelli Ganesh	Salesforce Platform
Alias	ggane	User License
Email	bharathi115200@gmail.com	Profile
Username	ksamym246@gmail.com	Standard Platform User
Nickname	Devi	Active
Title		Marketing User
Company		Offline User
Department		Knowledge User
Division		Flow User
Address		Service Cloud User
Time Zone	(GMT+05:30) India Standard Time (Asia/Kolkata)	Site.com Contributor User
Locale	English (India)	Site.com Publisher User
Language	English	WDC User
Delegated Approver		Mobile Push Registrations

Project outputs

Milestone-7 sharing rules

web.whatsapp.com

Sharing Settings | Salesforce

Edit Users

governmentartsandscienc-6a6-dev-ed.develop.lightning.force.com/lightning/setup/SecuritySharing/home

Update

Search Setup

SetupHomeObject Manager

sharing setting

Security

Sharing Settings

Didn't find what you're looking for? Try using Global Search.

SETUP

Sharing Settings

Work Type Group Sharing Rules

NewRecalculate

Work Type Group Sharing Rules Help

No sharing rules specified.

candidate Sharing Rules

NewRecalculate

candidate Sharing Rules Help

Action	Criteria	Shared With	Access Level
Edit Del	candidate: candidate Name EQUALS true	Role: SVP_Human Resources	Read/Write

Job Application Sharing Rules

NewRecalculate

Job Application Sharing Rules Help

Action	Criteria	Shared With	Access Level
Edit Del	Job Application: Job Application Name EQUALS true	Role: SVP_Human Resources	Read/Write

Recruiter Sharing Rules

NewRecalculate

Recruiter Sharing Rules Help

No sharing rules specified.

Tab Sharing Rules

NewRecalculate

Tab Sharing Rules Help

No sharing rules specified.

Type here to search

32°C Sunny

ENG

00:04

14-04-2023

Milestone-8 reports

web.whatsapp.com

Accounts and Contacts new | Sales

Edit Users

governmentartsandscienc-6a6-dev-ed.develop.lightning.force.com/lightning/r/Report/0005i000007HbNGEA0/view?queryScope=userFolders

Update

Search...

SalesHomeOpportunitiesLeadsTasksFilesAccountsContactsCampaignsDashboardsReportsChatterGroupsMore

Report: Accounts

Accounts and Contacts new

Enable Field Editing

Search

Add Chart

Filter

Copy

Edit

Total Records

13

	Type →					Customer - Direct								Customer - Channel					
Rating	Billing City →		San Francisco	Subtotal		Austin	Burlington	Chicago	New York	Singapore	Tucson	Subtotal	Lawrence	Mountain View	Paris	Portland	Subtotal	Total	
<input type="checkbox"/> -	Record Count	1	1	2	1	0	0	0	0	0	1	0	2	1	0	1	0	2	6
<input type="checkbox"/> Hot	Record Count	0	0	0	0	1	0	0	1	0	0	2	0	0	0	0	0	2	2
<input type="checkbox"/> Warm	Record Count	0	0	0	0	0	1	1	0	0	1	3	0	0	0	0	0	3	3

Details (13 Rows)

Click an intersection in the table above to filter details.

	Last Activity	Account Owner	Billing State/Province	Last Modified Date
1	-	Automated Process	-	11/04/2023
2	-	Bharathi S	CA	11/04/2023
3	-	Bharathi S	UK	11/04/2023
4	-	Bharathi S	Singapore	11/04/2023

Row Counts

Detail Rows

Subtotals

Grand Total

Stacked Summaries

To Do List

Type here to search

32°C Sunny

ENG

00:07

14-04-2023

Project outputs

web.whatsapp.com x Jobs | Salesforce x Edit Users x +

governmentartsandscienc-6a6-dev-ed.develop.lightning.force.com/lightning/r/Report/0005i000007HcxEAC/view?queryScope=userFolders

Search...

Sales Home Opportunities Leads Tasks Files Accounts Contacts Campaigns Dashboards Reports Chatter Groups More

Report: Accounts
Jobs

Enable Field Editing Add Chart Edit

Total Records
12

Type →		Customer - Direct										Customer - Channel					Total
Rating	Billing City →	San Francisco	Subtotal	Austin	Burlington	Chicago	New York	Singapore	Tucson	Subtotal	Lawrence	Mountain View	Paris	Portland	Subtotal		
<input type="checkbox"/> -	Record Count	1	1	1	0	0	0	0	1	0	2	1	0	1	0	2	5
<input type="checkbox"/> Hot	Record Count	0	0	0	1	0	0	1	0	0	2	0	0	0	0	0	2
<input type="checkbox"/> Warm	Record Count	0	0	0	0	1	1	0	0	1	3	0	0	0	0	0	3

Details (12 Rows) Click an intersection in the table above to filter details.

	Last Activity	Account Owner	Account Name	Billing State/Province	Last Modified Date
1	-	Bharathi S	sForce	CA	11/04/2023
2	-	Bharathi S	United Oil & Gas, UK	UK	11/04/2023
3	-	Bharathi S	United Oil & Gas, Singapore	Singapore	11/04/2023
4	-	Bharathi S	Dickenson plc	KS	11/04/2023

Row Counts Detail Rows Subtotals Grand Total Stacked Summaries

web.whatsapp.com x Job Application | Salesforce x Edit Users x +

governmentartsandscienc-6a6-dev-ed.develop.lightning.force.com/lightning/r/Report/0005i000007Hd1tEAC/view?queryScope=userFolders

Search...

Sales Home Opportunities Leads Tasks Files Accounts Contacts Campaigns Dashboards Reports Chatter Groups More

Report: Accounts
Job Application

Enable Field Editing Add Chart Edit

Total Records
12

Type →		Customer - Direct										Customer - Channel					Total
Rating	Billing City →	San Francisco	Subtotal	Austin	Burlington	Chicago	New York	Singapore	Tucson	Subtotal	Lawrence	Mountain View	Paris	Portland	Subtotal		
<input type="checkbox"/> -	Record Count	1	1	1	0	0	0	0	1	0	2	1	0	1	0	2	5
<input type="checkbox"/> Hot	Record Count	0	0	0	1	0	0	1	0	0	2	0	0	0	0	0	2
<input type="checkbox"/> Warm	Record Count	0	0	0	0	1	1	0	0	1	3	0	0	0	0	0	3

Details (12 Rows) Click an intersection in the table above to filter details.

	Last Activity	Account Owner	Account Name	Billing State/Province	Last Modified Date
1	-	Bharathi S	sForce	CA	11/04/2023
2	-	Bharathi S	United Oil & Gas, UK	UK	11/04/2023
3	-	Bharathi S	United Oil & Gas, Singapore	Singapore	11/04/2023
4	-	Bharathi S	Dickenson plc	KS	11/04/2023

Row Counts Detail Rows Subtotals Grand Total Stacked Summaries