



2011	2012	2013	2014	2015	2016	2017	2018	2019	2020	2021	2022
------	------	------	------	------	------	------	------	------	------	------	------

Total\_Patients

27.9K

Admitted

974

readmitted

820

readmission%

84.19%

Avg\_stay(hrs)

7.27

Avg\_cost\_per\_visit

\$3.6K

Procedures\_insured

22K

CITY

All

RACE

All

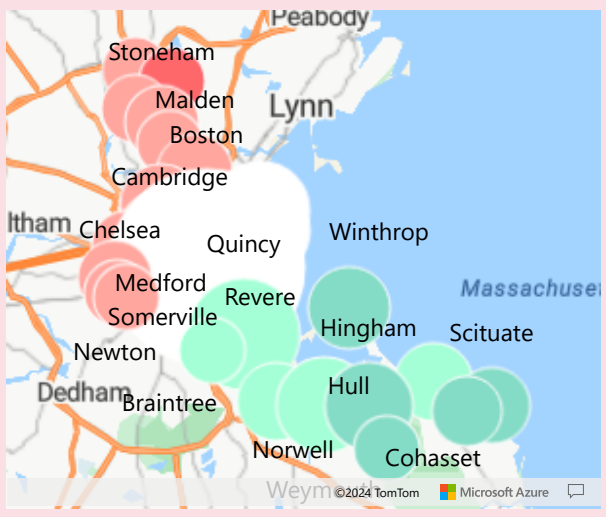
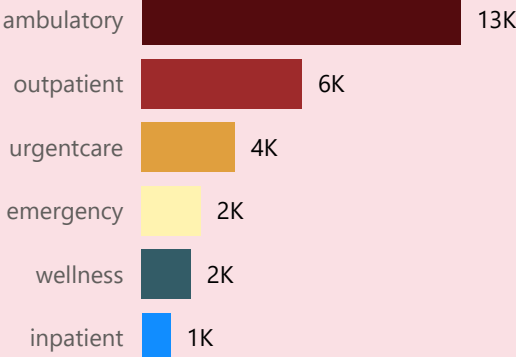
Year

All

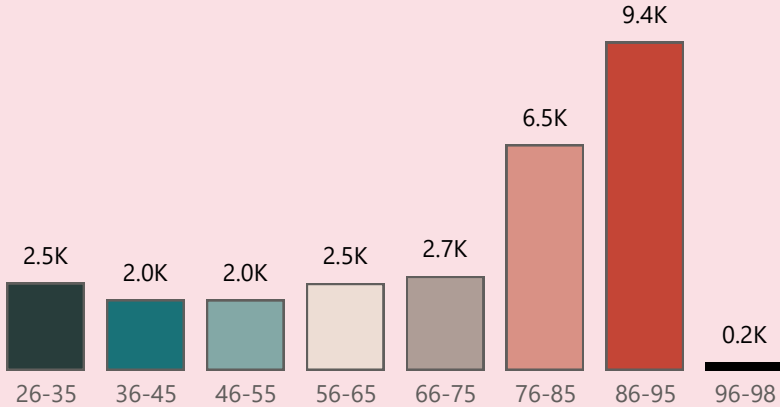
payer

All

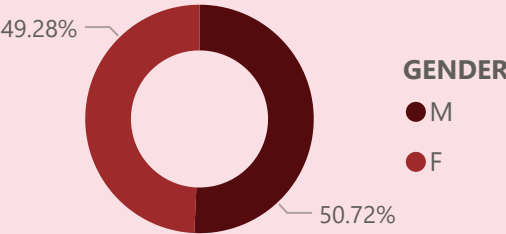
Patients by Encounter class



PATIENT by age category



Patients by GENDER



Patients by Year

