

Date

1/1/2019

4/17/2019

Product ID

All

Product Name

All

EMP Name

All

Supervisor

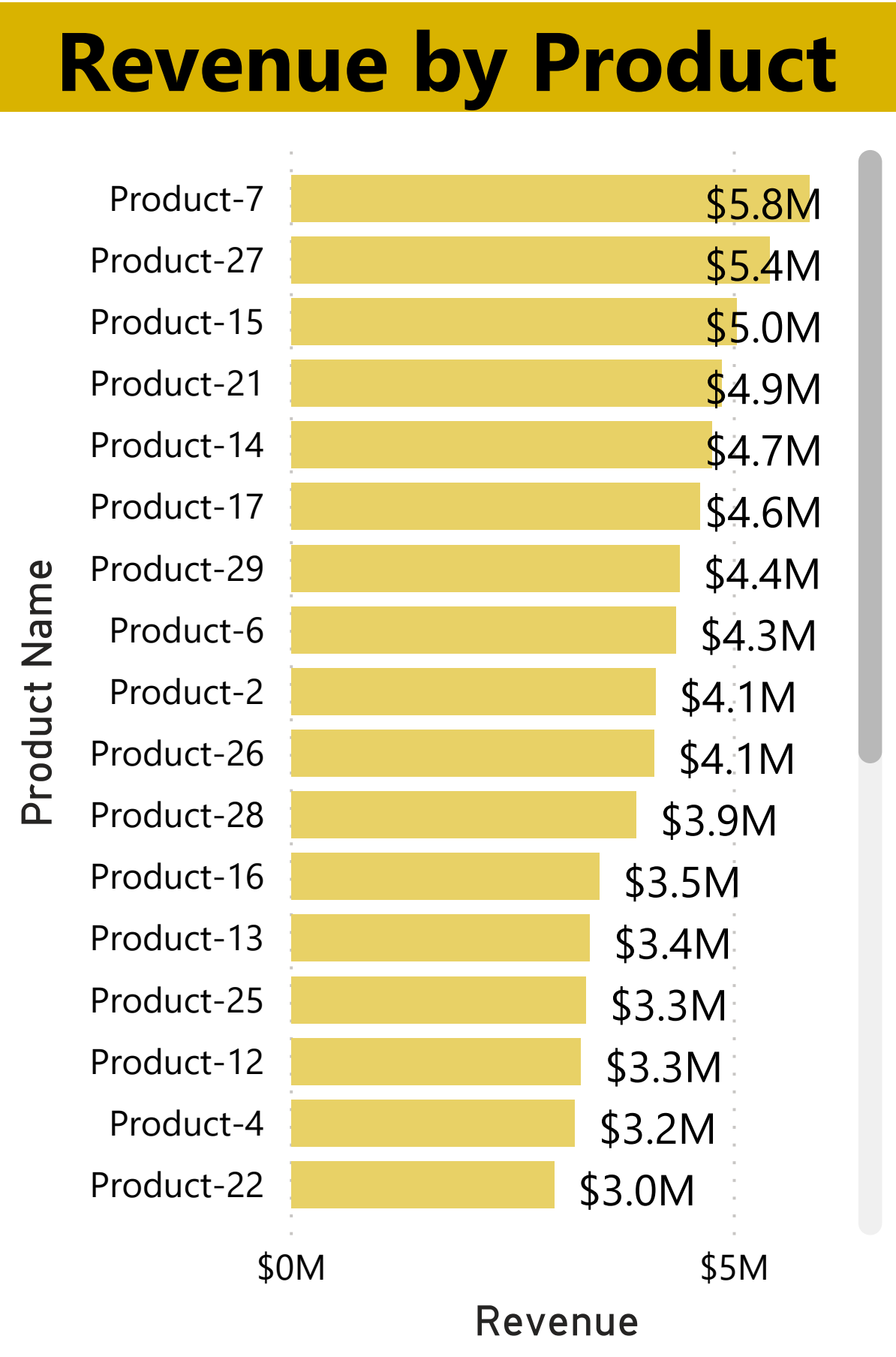
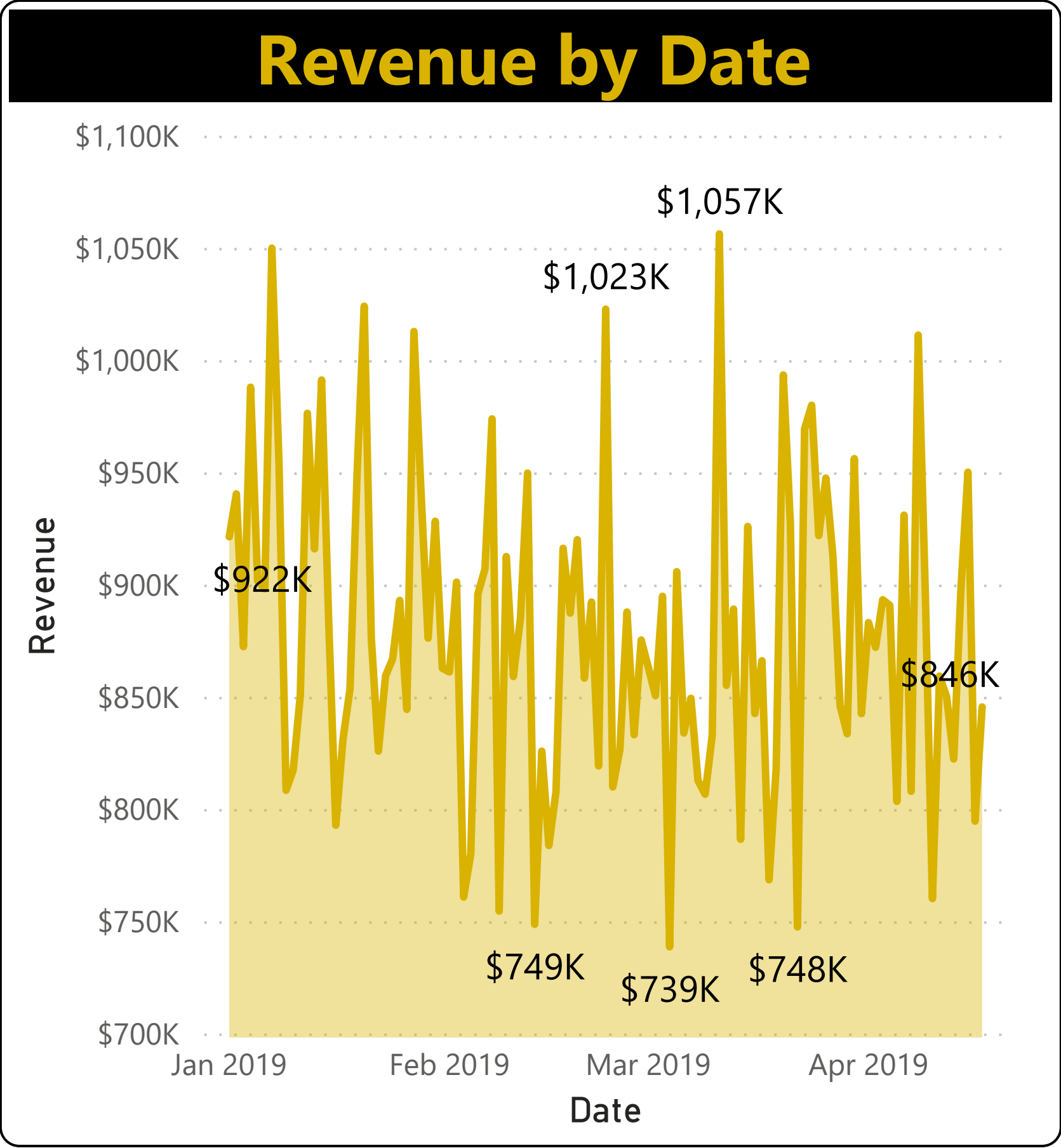
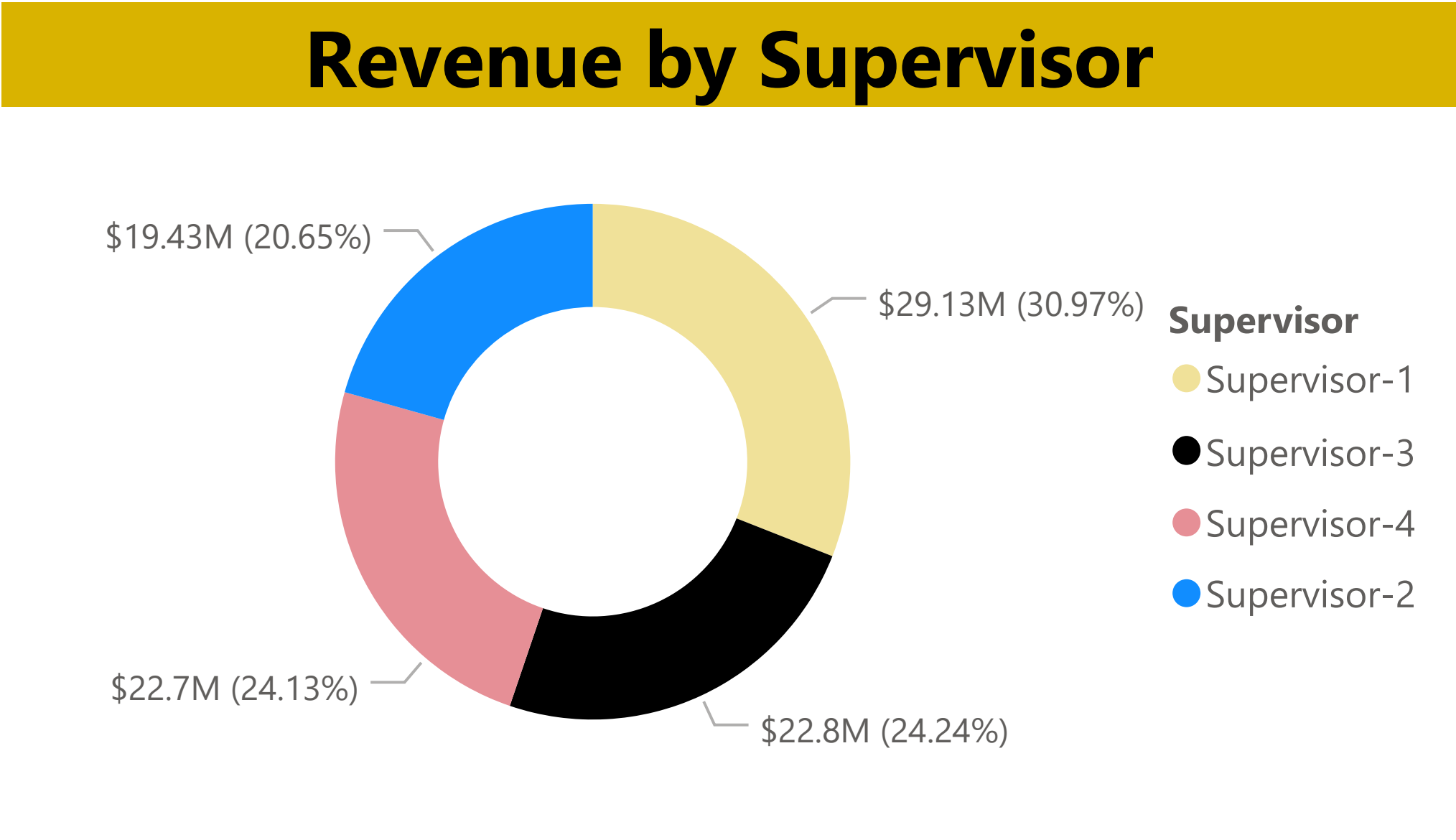
All

\$94.06M

Revenue

1.09M

Unit Sold





Retail Sales Dashboard

Date

1/1/2019

4/20/2019

Product ID

All

Product Name

All

EMP Name

All

Supervisor

All

<div>▲</div> Date	EMP ID	EMP Name	Supervisor	Product ID	Unit Sold	Revenue
01/01/2019	10001	EMP-1	Supervisor-1	P10015	250	<div><div></div></div> \$30,500
01/01/2019	10001	EMP-1	Supervisor-1	P10019	243	<div><div></div></div> \$19,197
01/01/2019	10001	EMP-1	Supervisor-1	P10023	289	<div><div></div></div> \$6,647
01/01/2019	10001	EMP-1	Supervisor-1	P10027	168	<div><div></div></div> \$23,352
01/01/2019	10001	EMP-1	Supervisor-1	P10029	167	<div><div></div></div> \$21,543
01/01/2019	10002	EMP-2	Supervisor-1	P10013	196	<div><div></div></div> \$19,012
01/01/2019	10002	EMP-2	Supervisor-1	P10014	62	<div><div></div></div> \$9,300
01/01/2019	10002	EMP-2	Supervisor-1	P10018	112	<div><div></div></div> \$3,248
01/01/2019	10003	EMP-3	Supervisor-1	P10006	160	<div><div></div></div> \$18,080
01/01/2019	10003	EMP-3	Supervisor-1	P10007	263	<div><div></div></div> \$38,135
01/01/2019	10003	EMP-3	Supervisor-1	P10014	300	<div><div></div></div> \$45,000
01/01/2019	10003	EMP-3	Supervisor-1	P10020	147	<div><div></div></div> \$10,290
01/01/2019	10003	EMP-3	Supervisor-1	P10022	70	<div><div></div></div> \$6,090
01/01/2019	10004	EMP-4	Supervisor-1	P10005	203	<div><div></div></div> \$8,932
01/01/2019	10004	EMP-4	Supervisor-1	P10009	198	<div><div></div></div> \$14,454
01/01/2019	10004	EMP-4	Supervisor-1	P10012	158	<div><div></div></div> \$13,904
01/01/2019	10004	EMP-4	Supervisor-1	P10019	201	<div><div></div></div> \$15,879
01/01/2019	10005	EMP-5	Supervisor-1	P10001	71	<div><div></div></div> \$4,260
Total					1122881	\$96,621,081

