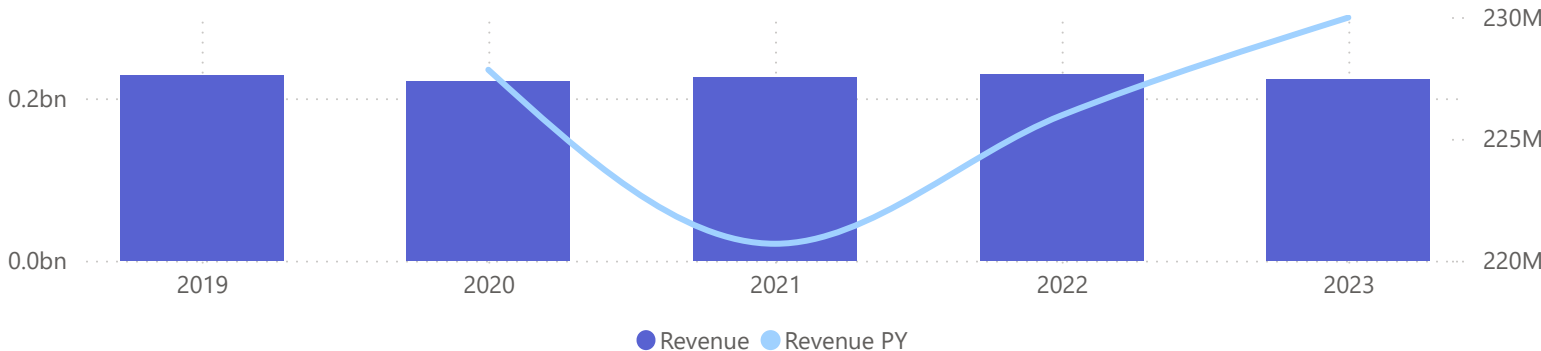





Year    Month    Weekday

Revenue and Revenue PY by Year



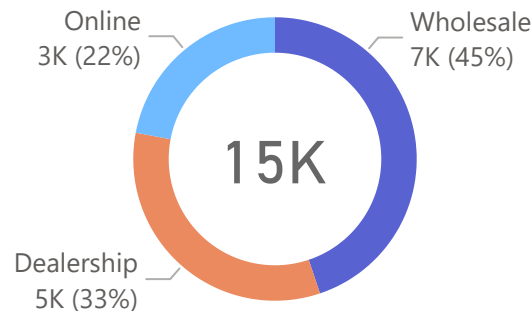
Top Selling Models



Qty Sold by Country

Country	Qty Sold	Δ	Revenue
Colombia	632	+23.9% ↑	47M
Spain	615	+15% ↑	46M
Argentina	621	+25.7% ↑	47M
Chile	636	+20% ↑	47M
United States	1019	+26.6% ↑	75M
<b>Total</b>	<b>15002</b>	<b>+24.1% ↑</b>	<b>1128M</b>


Qty Sold by Channel



Period Jan 1, 2019 - Dec 31, 2023

1.13bn  
PY 0.90bn  
+24.7% ↑

Most Expensive Models



Qty Sold by Year

