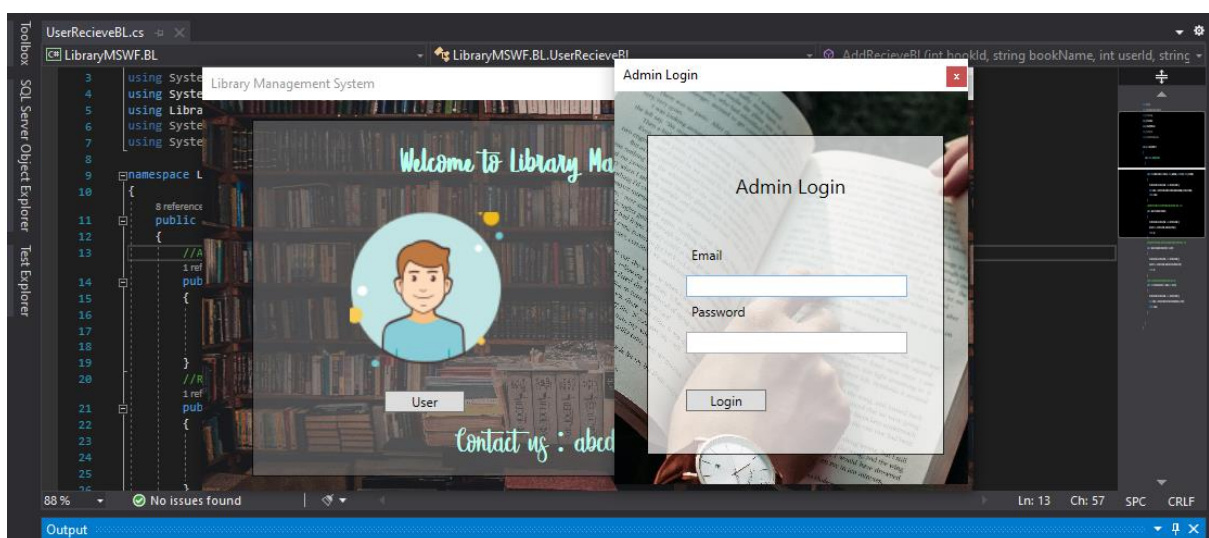
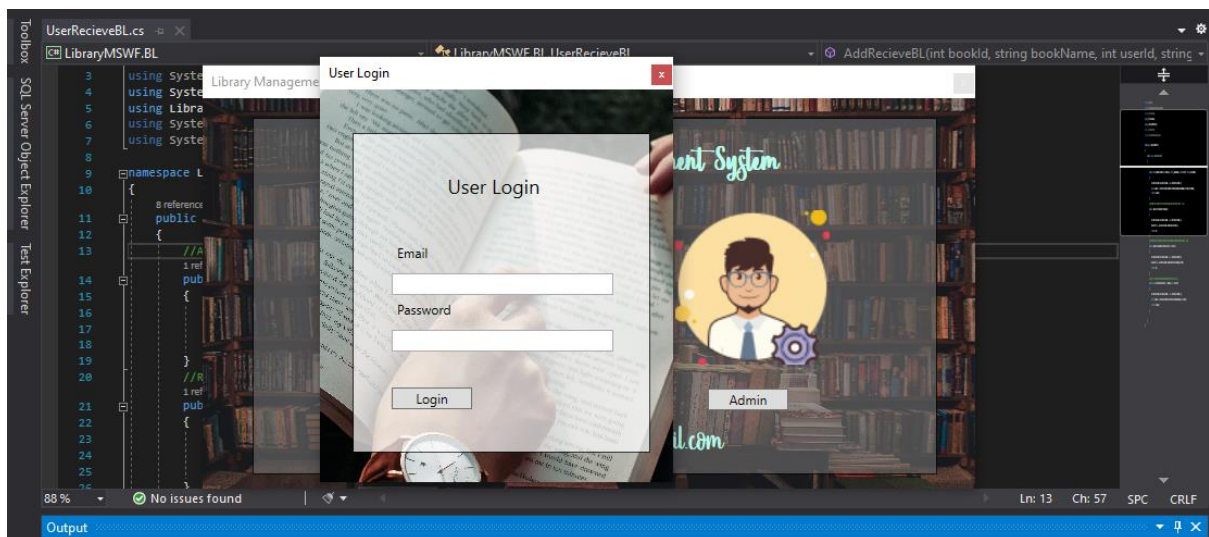
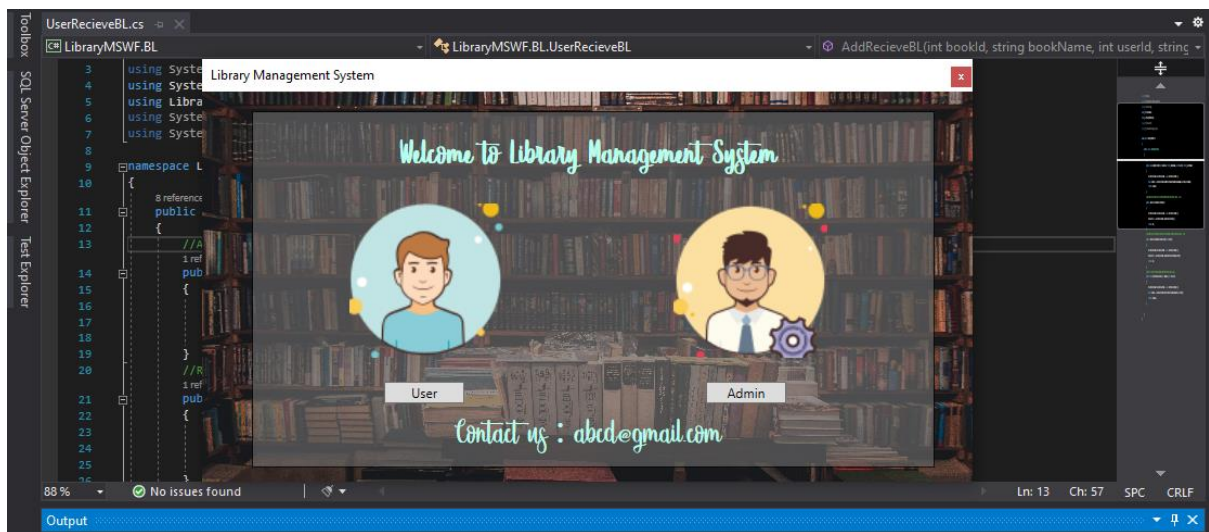


# 1. Home page of Library Management System.



## 2. Admin section of Library Management System.

The screenshot displays the 'Admin Home' interface of a Library Management System. On the left, a sidebar contains a menu with options: Books, Users, Requests, Accepted, and Return. The 'Books' option is selected. The main content area is titled 'BOOK SECTION' and features an 'Add Book' button. Below this is a table listing books with columns: Book Id, Book Name, Book Author, Book ISBN, Book Price, Book Copies, and Actions. The table contains 8 rows of data. At the bottom of the sidebar, there is a 'Logout' button. The background of the interface is a bookshelf.

Book Id	Book Name	Book Author	Book ISBN	Book Price	Book Copies	Actions
100	Wow Beautifull	Jim Jan	KS454WE	200	9	Edit Delete
103	Bun	Beena Ant	UFS45AS3	160	8	Edit Delete
104	Fault in Stars	Me Only	LDS45ED2	200	8	Edit Delete
2124	Are you sure	Nancy	KSD14523	20	3	Edit Delete
2128	Some Where	Jim Ja	IDHBCAK4	44	54	Edit Delete
2130	My Book	Meenasdca2	KDS46656	20	5	Edit Delete
2132	You cant put	Khalid	KJSD4656	20	3	Edit Delete
2134	Rainberry Plz	Zayn	KSGD456	23	5	Edit Delete

This screenshot shows the 'Update Book' dialog box overlaid on the 'BOOK SECTION' table. The dialog contains input fields for 'Book Name', 'Book Author', 'Book ISBN', 'Book Price', and 'Book Copies'. The 'Update' button is at the bottom. The background table is partially visible.

Book Id	Book Name	Book Author	Book ISBN	Book Price	Book Copies	Actions
100	Wow Bea	Jim Jan	KS454WE	200	9	Edit Delete
103	Bun					Edit Delete
104	Fault in St					Edit Delete
2124	Are you s					Edit Delete
2128	Some Wh					Edit Delete
2130	My Book					Edit Delete
2132	You cant					Edit Delete
2134	Rainberry					Edit Delete

The screenshot displays the 'Admin Home' interface with the 'Users' section selected in the sidebar. The main content area is titled 'USER SECTION' and features an 'Add User' button. Below this is a table listing users with columns: User Id, User Name, Admission No, Email Address, Password, and Actions. The table contains 10 rows of data. At the bottom of the sidebar, there is a 'Logout' button. The background of the interface is a bookshelf.

User Id	User Name	Admission No	Email Address	Password	Actions
20004	Selena Gomez	2503600	selena@gmail.com	123123123	Edit Delete
20006	Justin Beiber	2015360	justin@gmail.com	123123123	Edit Delete
20008	The Weekend	2013601	weekend@gmail.com	213123123	Edit Delete
20010	Charlie Puth	2015820	charlie@gmail.com	123123312	Edit Delete
20012	Ariana Grande	2013520	ariana@gmail.com	123696123	Edit Delete
24018	Zayn	2036153	zayn@gmail.com	123693147	Edit Delete
24020	Liam Penny	123323	liam@gmail.com	SanoyCR8985	Edit Delete
24026	Khalid	2035652	khali@gmail.com	123456789	Edit Delete
24028	Luise Fonzy	2065322	luis@gmail.com	Luis1234	Edit Delete
24036	asscasc	32323	zayn2@gmail.com	123123123	Edit Delete



UserRecieveBL.cs LibraryMSWF.BL Admin Home

using S  
using S  
using L  
using S

Books  
Users  
Requests  
Accepted  
Return  
Logout

REQUESTS SECTION

Book Id	Book Name	Date Requested	User Id	User Name	Actions
103	Bunny Born	6/12/2020	20004	Selena Gomez	Accept Reject
2124	I am sorry	6/14/2020	20004	Selena Gomez	Accept Reject
2124	I am sorry	6/14/2020	20004	Selena Gomez	Accept Reject
2124	I am sorry	6/13/2020	24026	Khalid	Accept Reject

88 % No i: Logout

Output

UserRecieveBL.cs LibraryMSWF.BL Admin Home

using S  
using S  
using L  
using S

Books  
Users  
Requests  
Accepted  
Return  
Logout

ACCEPTED SECTION

Book Id	Book Name	Date Recieved	User Id	User Name
2134	Rainberry Plz	6/14/2020	24028	Luise Fonzy
100	Wow Beautifull	6/17/2020	24018	Zayn
100	Wow Beautifull	6/13/2020	24024	Prithvi
2128	Some Where	6/14/2020	24024	Prithvi

88 % No i: Logout

Output

UserRecieveBL.cs LibraryMSWF.BL Admin Home

using S  
using S  
using L  
using S

Books  
Users  
Requests  
Accepted  
Return  
Logout

RETURN SECTION

Book Id	Book Name	Date Returned	User Id	User Name	Actions
104	Fault in Stars	6/12/2020	20004	Selena Gomez	Accept
2132	You cant put	6/14/2020	24028	Luise Fonzy	Accept

88 % No i: Logout

Output

### 3. User section of Library Management System.

The screenshot displays the 'User Home' interface of a Library Management System. The background features a bookshelf. On the left, there is a sidebar with a 'Borrow' button and a 'Transaction' button. The main content area is titled 'BORROW SECTION' and contains a table with the following data:

Book Id	Book Name	Book Author	Book ISBN	Book Price	Book Copies	Actions
100	Wow Beautifull	Jim Jan	KS454WE	200	9	Request
103	Bun	Beena Ant	UFS45AS3	160	8	Request
104	Fault in Stars	Me Only	LDS45ED2	200	8	Request
2124	Are you sure	Nancy	KSD14523	20	3	Request
2128	Some Where	Jim Ja	IDHBCAk4	44	54	Request
2130	My Book	Meenasdca2	KDS46656	20	5	Request
2132	You cant put	Khalid	KJSD4656	20	3	Request
2134	Rainberry Plz	Zayn	KSGD456	23	5	Request

Below the table, there is a 'Logout' button. The interface also shows a code editor on the left and an output window at the bottom.

The screenshot displays the 'User Home' interface of a Library Management System, showing two sections: 'REQUESTED BOOKS' and 'RECIEVED BOOKS'. The background features a bookshelf. On the left, there is a sidebar with a 'Borrow' button and a 'Transaction' button. The main content area is divided into two columns. The left column, titled 'REQUESTED BOOKS', contains a table with the following data:

Book Id	Book Name	Requested Date
104	Fault in Stars	7/22/2020
2124	I am sorry	6/14/2020

The right column, titled 'RECIEVED BOOKS', contains a table with the following data:

Book Id	Book Name	Recieved Date	Actions
2124	I am sorry	7/22/2020	Return
103	Bunny Bom	7/22/2020	Return

Below the tables, there is a 'Logout' button. The interface also shows a code editor on the left and an output window at the bottom.