

Credit Card Transaction Report

F

M

Week_Start_Date

All

Revenue
55M

Total Interest
7.84M

Amount
45M

Count
656K

Q2

Q3

Q1

Q4

Gold

Silver

Plat...

Blue

Food

Fuel

Gro...

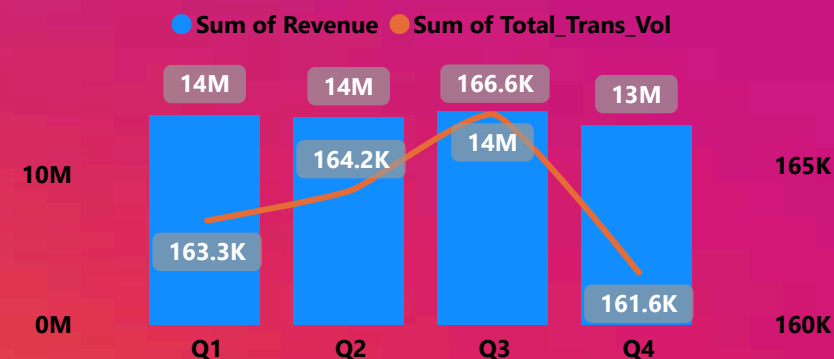
Bills

Ent...

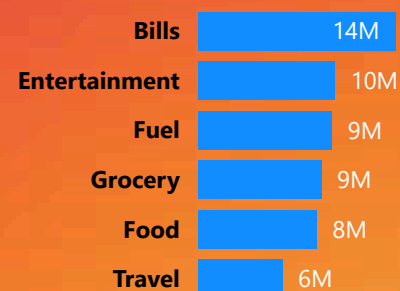
Travel

Card_Category	Sum of Revenue	Sum of Total_Trans_Amt	Sum of Interest_Earned
Platinum	1135608	953314	1,61,629.05
Gold	2454072	2024078	3,73,784.16
Silver	5586332	4586746	8,12,081.28
Blue	46139398	36957875	64,95,887.74
Total	55315410	44522013	78,43,382.23

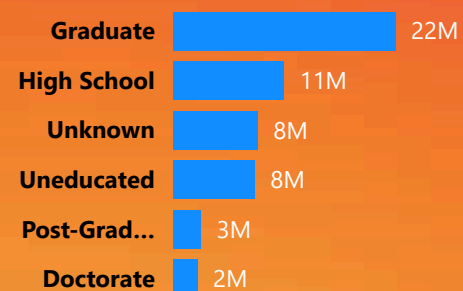
QTR Revenue and total trans count



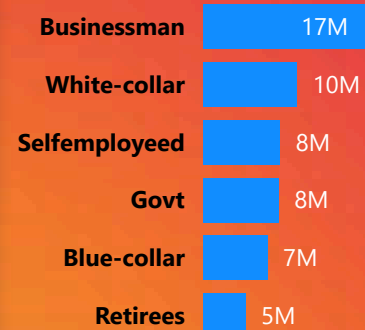
Revenue by Expenditure Type



Revenue by Education



Revenue by jobs



Revenue by Card Type



Revenue by Chip Type

