

1.0 Purpose of this document

The purpose of this document is to define the user interface specification for truYum project.

1.1 Definitions & Acronyms

Definition / Acronym	Description
HTML	Hyper Text Markup Language
CSS	Cascading Style Sheet

1.2 Project Overview

Refer truYum-use-case-specification.docx for understanding the functionality and features.

1.3 Scope

Develop static HTML web pages for truYum application.

1.4 Intended Audience

- Product Owner
- Scrum Master
- Application Architect
- Project Manager
- Test Manager
- Development Team
- Testing Team

1.5 Hardware and Software Requirement

- a. Notepad ++ for editing HTML and CSS
- b. Chrome Browser

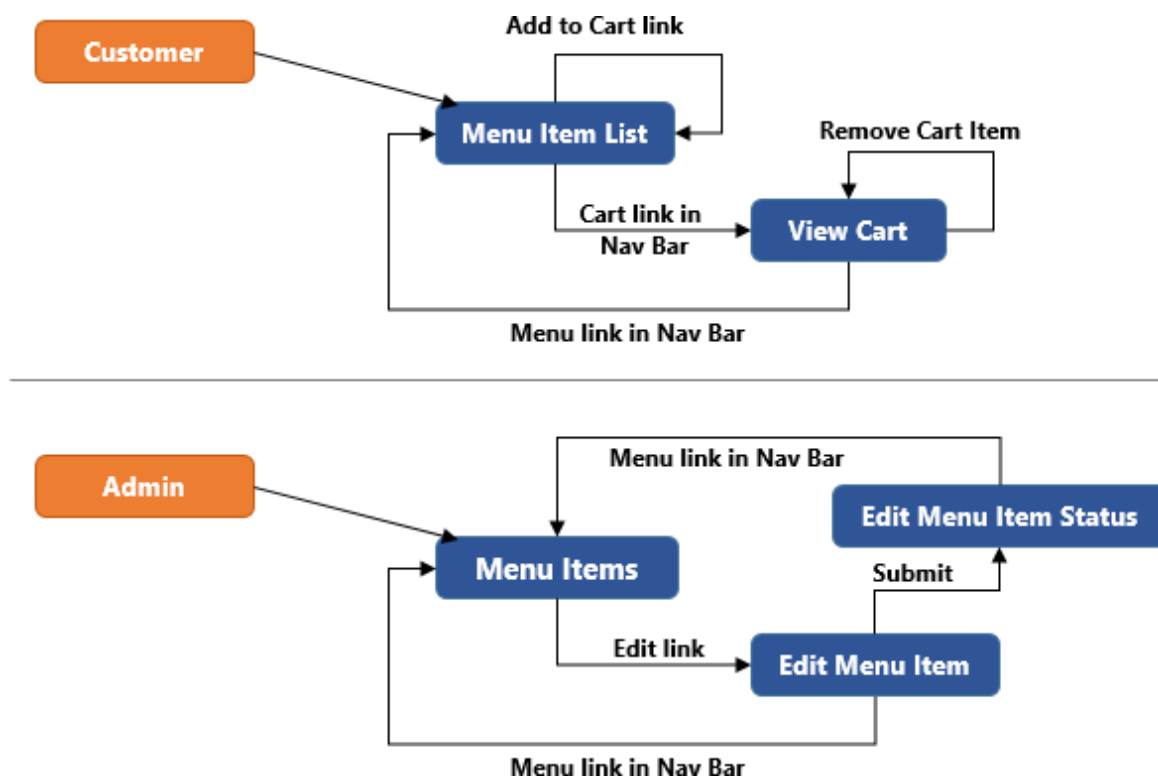
2.0 Preparing the folder structure

Create the below folder structure for placement of files appropriately:

```
truyum-ui
|_ images
|_ js
|_ style
```

3.0 Screen Flow

Flow of screens for Customer and Admin provided below. Blue boxes represent pages. Orange boxes represent the user role. The label in the lines denote the link in the page used to arrive from the specific page.




4.0 View Menu Item List (TYUC001 & TYUC002)

4.1 Menu Item List Admin

Displays the list of menu items. Each menu item will have option to edit a particular menu item

File: truYum/menu-item-list-admin.html

truYum 

Menu

Menu Items

Name	Price	Active	Date of Launch	Category	Free Delivery	Action
Sandwich	Rs. 99.00	Yes	15/03/2017	Main Course	Yes	Edit
Burger	Rs. 129.00	Yes	23/12/2017	Main Course	No	Edit
Pizza	Rs. 149.00	Yes	21/08/2017	Main Course	No	Edit
French Fries	Rs. 57.00	No	02/07/2017	Starters	Yes	Edit
Chocolate Brownie	Rs. 32.00	Yes	02/11/2022	Dessert	Yes	Edit

Copyright © 2019

Field Specification

The menu items are listed in table kind of structure. Find below the specification for each column in the Menu Item List table.

Field Name	Field Type	Description
Name	Label	Displays the title of the menu item
Price	Label	Display the price of the menu item in currency format with two decimal places. Should include the currency symbol as well.
Active	Label	Display 'Yes' or 'No' based on whether the item is in stock or not
Date of Launch	Label	Display date of expiry in DD/MM/YYYY format
Category	Label	Displays the category of the menu item
Free Delivery	Label	Display 'Yes' or 'No' based the respective menu item delivery status
Action	Link	Display 'Edit' as a link that points to <code>edit-</code>

		menu-item.html
Menu	Link	Displays menu-item-list-admin.html

4.2 Menu Item List Customer

Displays the list of menu items. Each menu item will have option to add the specific menu item to cart

File: truyum-ui/menu-item-list-customer.html

truYum 

[Menu](#)

[Cart](#)

Menu Items

Name	Free Delivery	Price	Category	Action
Sandwich	Yes	Rs. 99.00	Main Course	Add to Cart
Burger	No	Rs. 129.00	Main Course	Add to Cart
Pizza	No	Rs. 149.00	Main Course	Add to Cart

Copyright © 2019

Field Specification


Field Name	Field Type	Description
Name	Label	Displays the title of the menu item
Price	Label	Display the price of the menu item in currency format with two decimal places. Should include the currency symbol as well.
Category	Label	Displays the category of the menu item
Free Delivery	Label	Display 'Yes' or 'No' based the respective menu item delivery status
Action	Link	Display 'Add to Cart' link, it displays the same page with notification message that the Menu Item is added into the cart or not
Menu	Link	Displays menu-item-list-customer.html
Cart	Link	Displays cart.html

5.0 Edit Menu Item (TYUC003)

5.1 Edit Menu Item

Screen with form fields to edit the menu item details. This page is arrived by clicking the Edit link in menu-item-list-admin.html.

File: truyum-ui/edit-menu-item.html

truYum 

Menu

Edit Menu Item

Name

Price (Rs.)

Active
☒ Yes ☐ No

Date of Launch

Category
Main Course ▼
Starters
Main Course
Dessert
Drinks

☒ Free Delivery

Save

Copyright © 2019

Field Specification

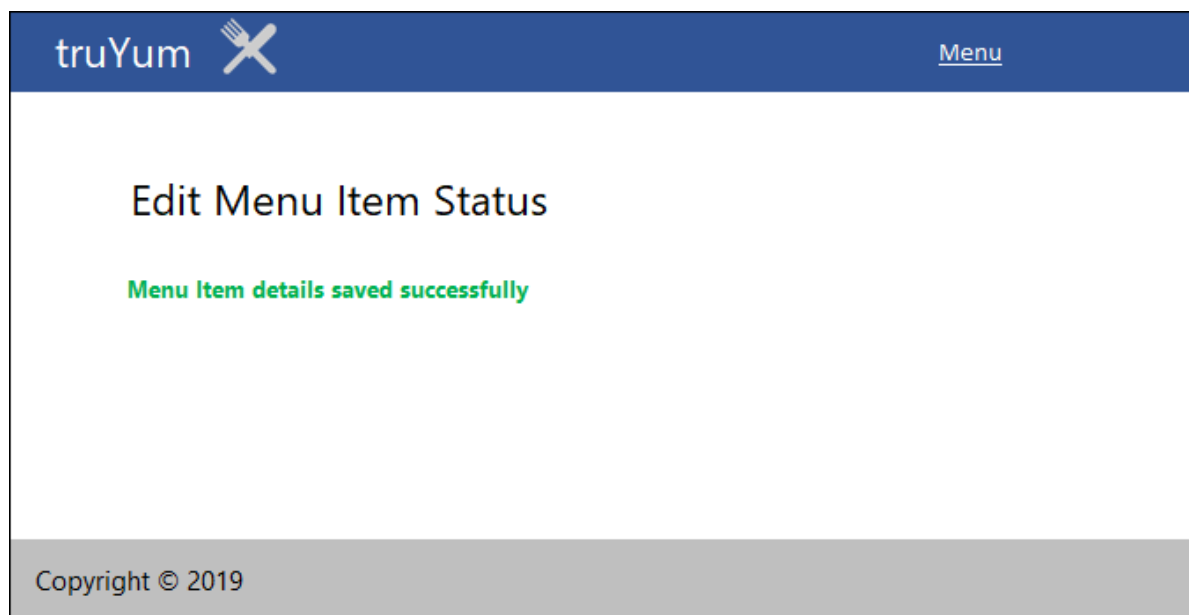
Field Name	Field Type	Name in HTML	Validation Message
Name	Text Box	title	<ul style="list-style-type: none">Title is required.Title should have 2 to 65 characters.
Price	Text Box	price	<ul style="list-style-type: none">Price is required.Price has to be a number.
Date of Launch	Text Box	dateOfLaunch	<ul style="list-style-type: none">Date of Launch is required
Active	Radio Buttons	inStock	
Category	Drop Down List	category	<ul style="list-style-type: none">Select one category

Free Delivery	Checkbox	freeDelivery	
Save	Submit	submit	Button used by user to submit the form for saving a Menu Item. Above mentioned validations needs to be done on click of this button. The message needs to be displayed using JavaScript alert.
Menu	Link		Displays menu-item-list-admin.html

5.2 Edit Menu Item Status

Display the status of submission of edit menu item form. This page is arrived after clicking save in edit-menu-item.html.

File: truyum-ui/edit-menu-item-status.html




Field Name	Field Type	Description
Menu	Link	Displays menu-item-list-admin.html

6.0 Add to Cart (TYUC004)

6.1 Menu Item List Customer (Add to Cart success)

Customer can add a menu item to Cart by clicking “Add to Cart” link in `menu-item-list-customer.html`. On clicking this link a page similar to Menu Item List page is displayed with the message that the Menu Item has been added to the cart successfully.

File: `truyum-ui/menu-item-list-customer-notification.html`

truYum 

[Menu](#) [Cart](#)

Menu Items

Item added to Cart Successfully

Name	Free Delivery	Price	Category	Action
Sandwich	Yes	Rs. 99.00	Main Course	Add to Cart
Burger	No	Rs. 129.00	Main Course	Add to Cart
Pizza	No	Rs. 149.00	Main Course	Add to Cart

Copyright © 2019

Field Specification


Refer Section Menu Item List Customer

7.0 View Cart (TYUC005)

7.1 Cart

Displays the list of items added to the cart. This screen is arrived based on the navigation link in the top of the screen from `menu-item-list-customer.html`.

File: `truyum-ui/cart.html`

truYum 

[Menu](#)

[Cart](#)

Cart

Name	Free Delivery	Price	
Sandwich	Yes	Rs. 99.00	Delete
Burger	No	Rs. 129.00	Delete
Pizza	No	Rs. 149.00	Delete
Total		Rs. 377.00	

Copyright © 2019

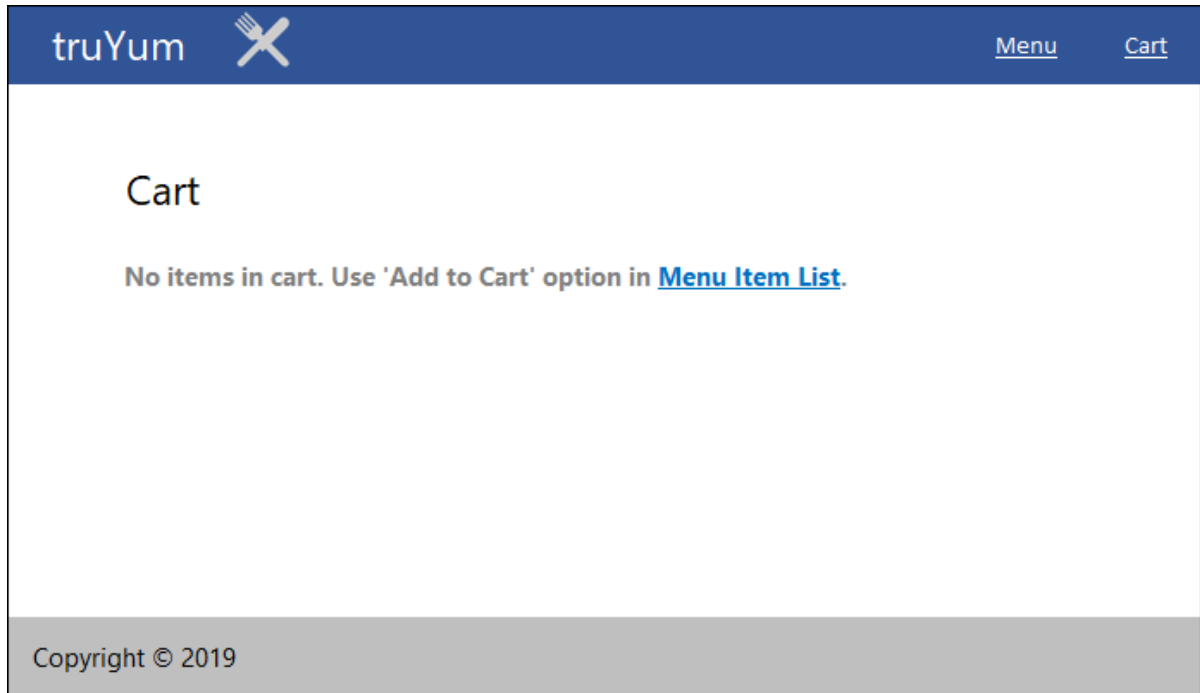
Field Specification

Field Name	Field Type	Description
Name	Label	Displays the title of the menu item
Free Delivery	Label	Display 'Yes' or 'No' based the respective menu item delivery status
Price	Label	Display the price of the menu item in currency format with two decimal places. Should include the currency symbol as well.
Delete	Link	Display 'Delete' link, which displays the same page with notification message that the item is deleted from the Cart successfully.
Menu	Link	Displays <code>menu-item-list-customer.html</code>
Cart	Link	Displays <code>cart.html</code>

7.1 Cart Empty

Displays the view when there are no items in the cart. The Menu Item List link in the message should point to `menu-item-list-customer.html`.

File: `truyum-ui/cart-empty.html`



Field Specification


Field Name	Field Type	Description
Menu	Link	Displays <code>menu-item-list-customer.html</code>
Cart	Link	Displays <code>cart.html</code>

8.0 Remove item from Cart (TYUC005)

8.1 Remove Cart

When Customer click 'Delete' link in `cart.html`, this page is displayed with the message that the item had been removed from the Cart successfully.

File: `truyum-ui/cart-notification.html`

truYum 

[Menu](#) [Cart](#)

Cart

Item removed from Cart successfully

Name	Free Delivery	Price	
Sandwich	Yes	Rs. 99.00	Delete
Burger	No	Rs. 129.00	Delete
Total		Rs. 228.00	

Copyright © 2019

Field Specification

Refer section View Cart