

ORDERS REPORT

Region




No of Orders
9994



No of Customers
793



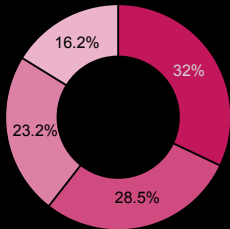
No of State
49



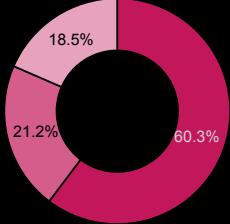
No Of Segment
3

<input checked="" type="checkbox"/> Segment	Row ID
<input checked="" type="checkbox"/> Consumer	25.6M
<input checked="" type="checkbox"/> Corporate	15.5M
<input checked="" type="checkbox"/> Home Office	8.9M

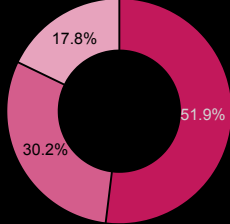
No of Order's By Region



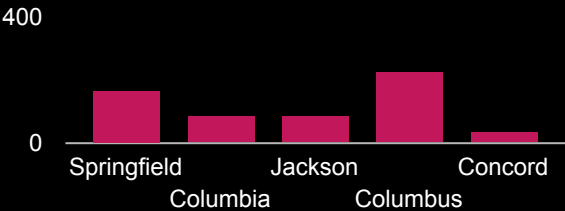
No of Order's By Category



No of Order's By Segment

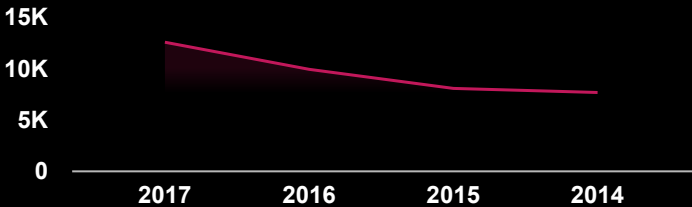


No of Order's By City

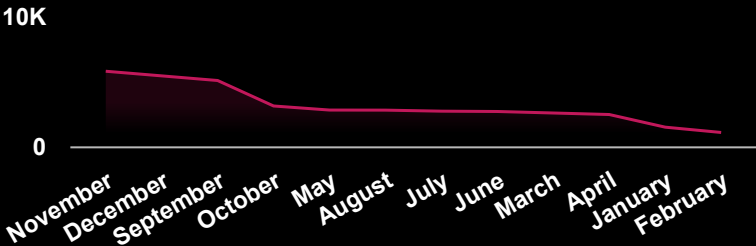


<input checked="" type="checkbox"/> Category	Row ID
<input checked="" type="checkbox"/> Office Supplies	30M
<input checked="" type="checkbox"/> Furniture	10.7M
<input checked="" type="checkbox"/> Technology	9.2M

Order's -Trends(YEAR)



Order's -Trends(Month)



Order Date	Order ID	Quantity
Jul 7, 2017	US-2017-169551	
Aug 28, 2017	US-2017-169502	
Sep 7, 2017	US-2017-169488	
Jul 23, 2017	US-2017-169320	
Nov 3, 2017	US-2017-168802	
Jan 7, 2017	US-2017-168690	
Oct 8, 2017	US-2017-168613	

State	Region	Quantity
New York	East	
California	West	
Indiana	Central	
Colorado	West	
Washin...	West	
Michigan	Central	
New York	East	

<input checked="" type="checkbox"/> Ship Mode	Row ID
<input checked="" type="checkbox"/> Standard Class	30.1M
<input checked="" type="checkbox"/> Second Class	9.6M
<input checked="" type="checkbox"/> First Class	7.5M
<input checked="" type="checkbox"/> Same Day	2.8M