

# Credit Card Transaction Report

Q1

Q2

Q3

Q4

Week Number

All



Blue

Gold

Platinum

Silver

F

M

Total Trans Count

667K

Total Interest

7.98M

Total Trans Amt

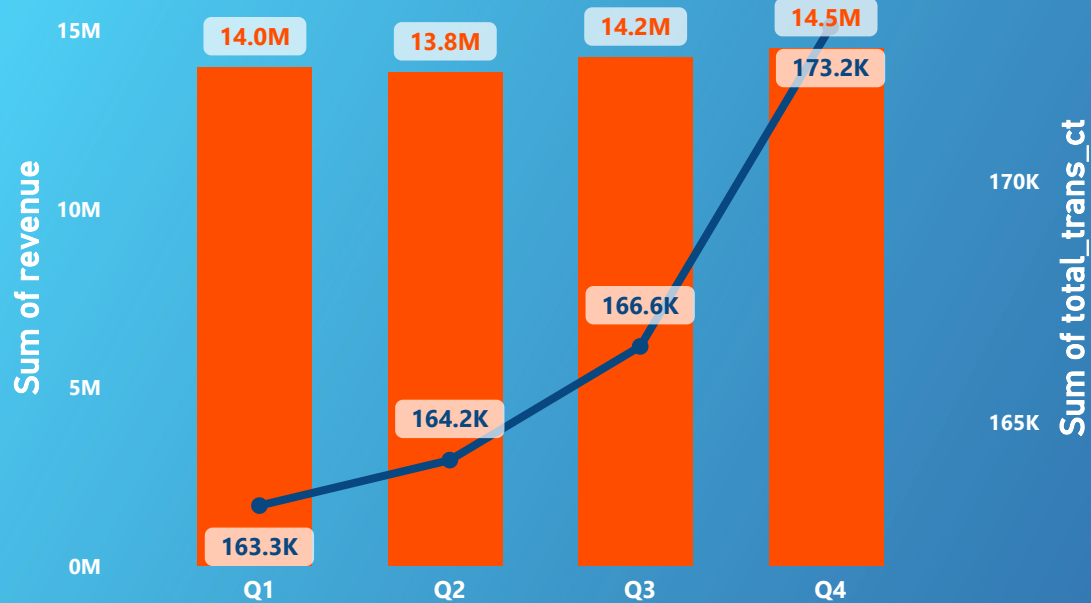
46M

Total Revenue

57M

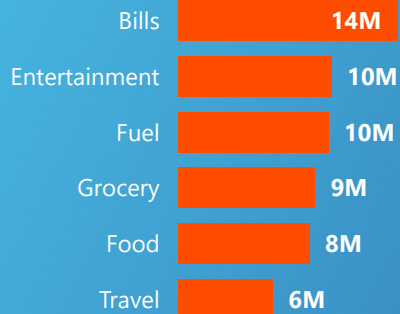
QTR Revenue And Total Trans Count

● Sum of revenue ● Sum of total\_trans\_ct

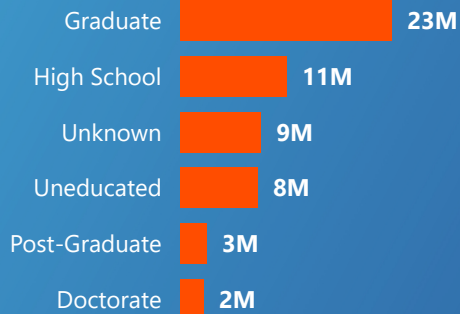


card_category	Sum of revenue	Sum of total_trans_amt	Sum of interest_earned
Blue	47188612	37840749	66,14,172.62
Gold	2533682	2091362	3,84,755.16
Platinum	1135608	953314	1,61,629.05
Silver	5659109	4647596	8,21,922.98
Total	56517011	45533021	79,82,479.81

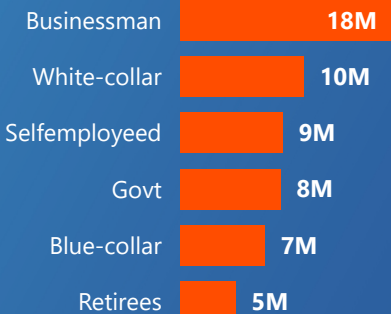
Revenue By Exp Type



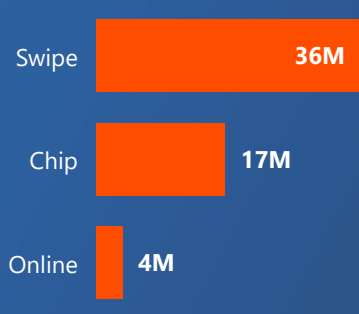
Revenue By Education Lvl



Revenue By Cust Job



Revenue By Pmt Type



Revenue By Card Catg

