

MAULI ECOMMERCE SALE DASHBOARD

month

(Blank)

Apr

Aug

Dec

Feb

Jan

Jul

state

All

438K

Sum of Amount

37K

Sum of Profit

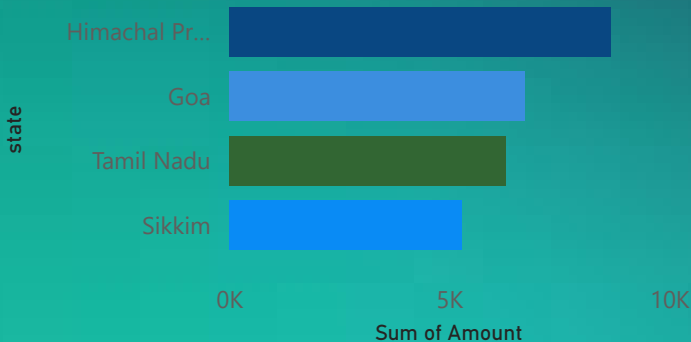
5615

Sum of Quantity

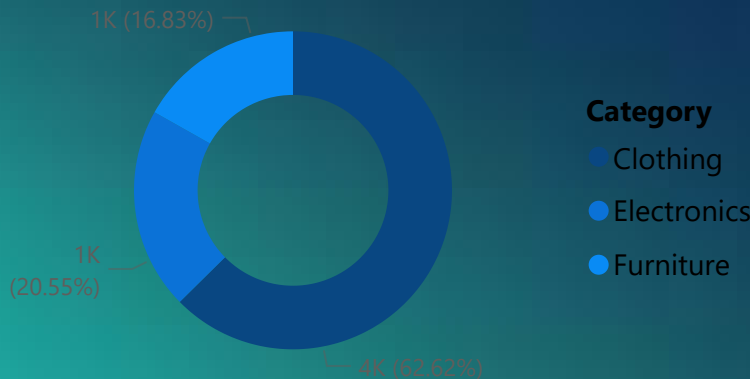
121K

Sum of AVG

Sum of Amount by state



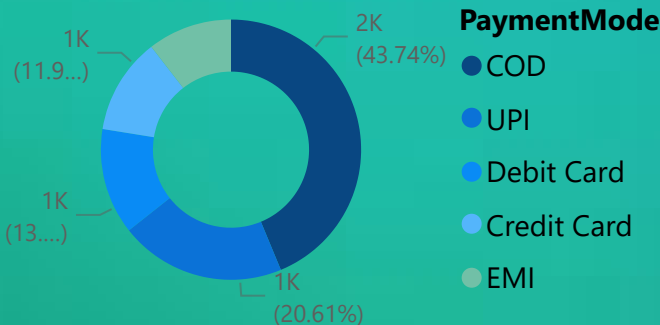
Sum of Quantity by Category



Count of Profit by month



Sum of Quantity by PaymentMode



Sum of Amount by Customer Name



Sum of Profit by Sub-Category

