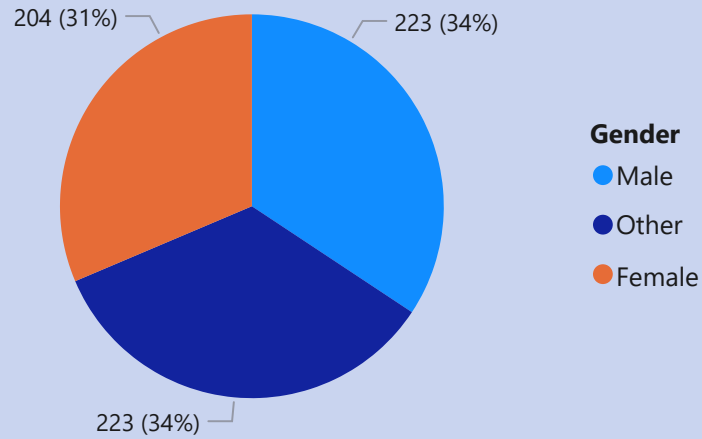


Gender



89.78K

Average of Salary

650

Count of Employee Name

11.70

Average of Experience (Ye...

650

Count of Location

Location

- ☐ Chicago
- ☐ Dallas
- ☐ Houston
- ☐ Los Angeles
- ☐ Miami

Designation

Analyst

Team Lead

Intern

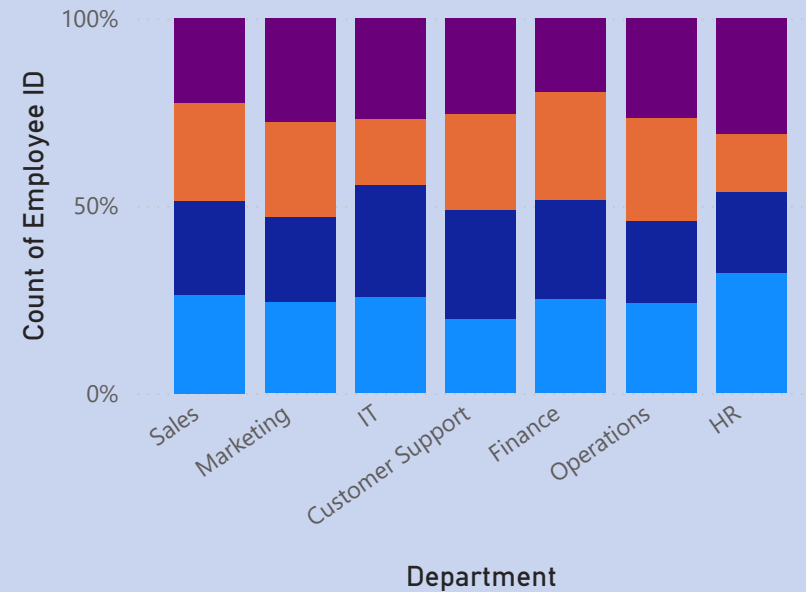
Associate

Manager

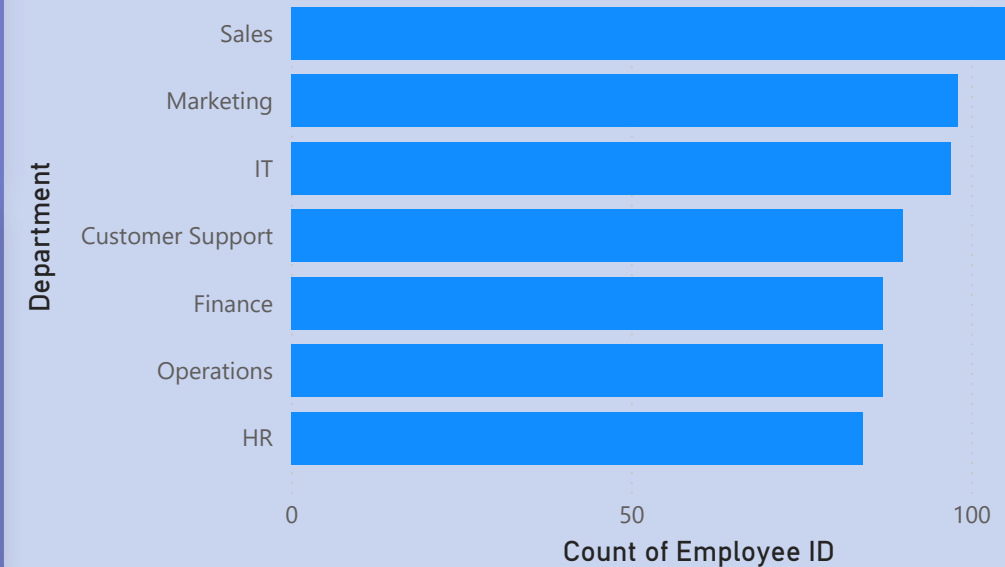
Executive

Employment Type By Department

Employment ... Contract Full-Time Internship Part-Time



Employee Per Department



58.36M

Sum of Salary

29.18K

Max of Bonus

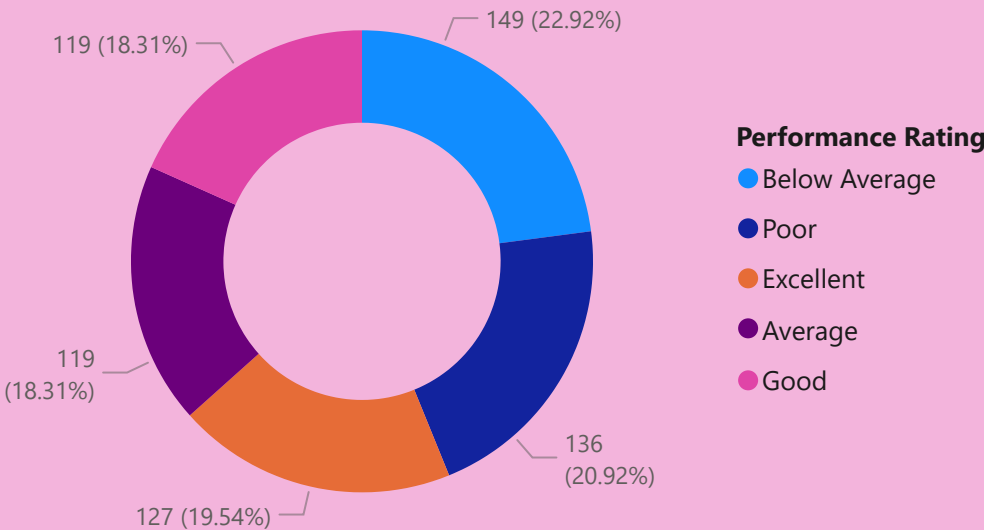
11.70

Average of Experience (Years)

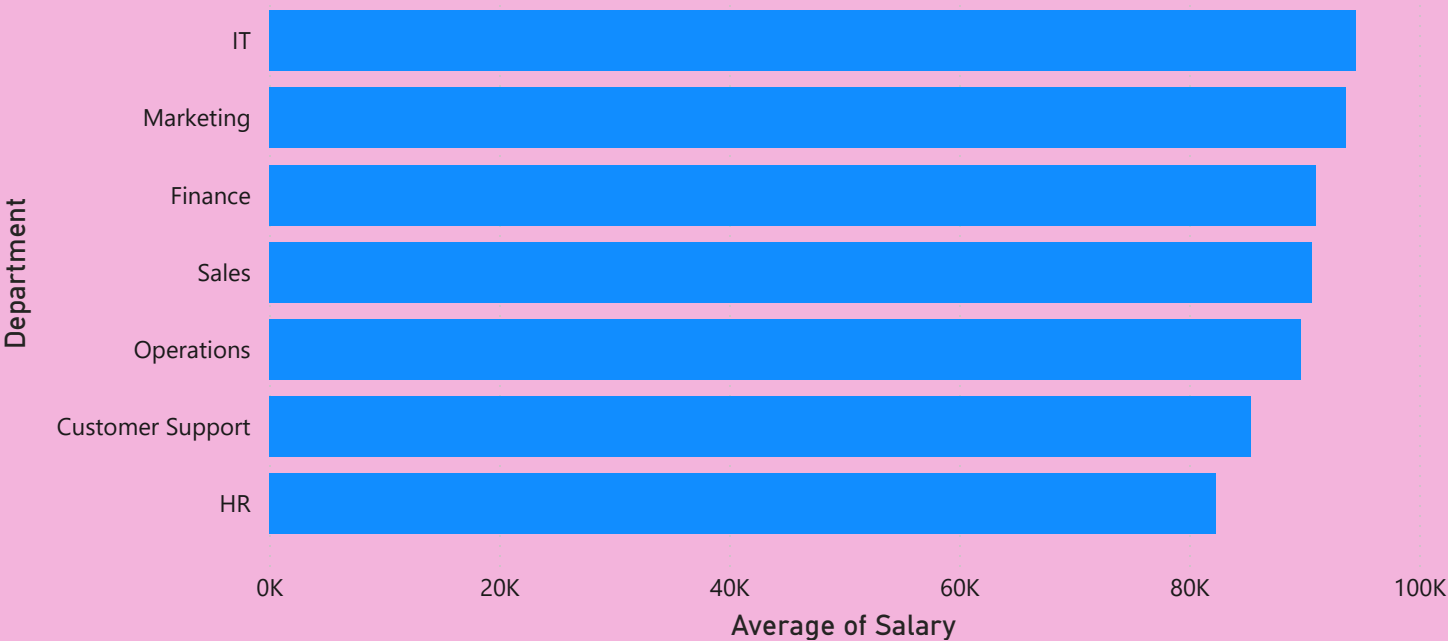
65.53M

Sum of Total Compensation

Performance Rating of Employee



Higher Average Salary



Department	Average	Below Average	Excellent	Good	Poor	Total
Customer Support	68,044.33	83,668.32	98,391.54	88,802.71	84,643.92	85,360.96
Finance	99,534.39	87,136.95	93,196.46	89,241.06	85,197.32	90,985.16
HR	81,301.32	79,991.14	80,740.44	83,539.73	85,420.40	82,329.46
IT	88,235.00	102,197.13	102,743.59	93,184.58	85,724.97	94,472.56
Marketing	98,616.92	92,479.77	99,973.64	82,274.20	90,626.83	93,624.90
Operations	94,827.84	76,995.17	84,791.23	90,328.30	98,622.55	89,730.15
Sales	83,269.98	92,892.21	89,300.11	95,667.33	92,767.27	90,654.33
Total	89,708.86	88,028.86	92,692.12	89,122.64	89,634.84	89,783.82

Location

- ☐ Chicago
- ☐ Dallas
- ☐ Houston
- ☐ Los Angeles

Department

- ☐ Customer S.
- ☐ Finance
- ☐ HR
- ☐ IT
- ☐ Marketing

Experience (Years)

0 24

