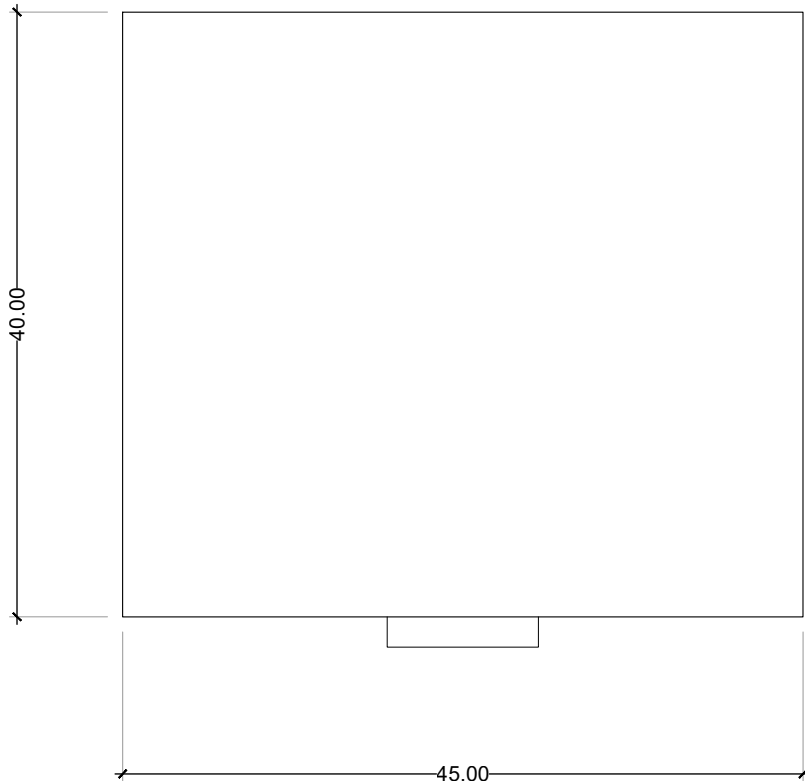
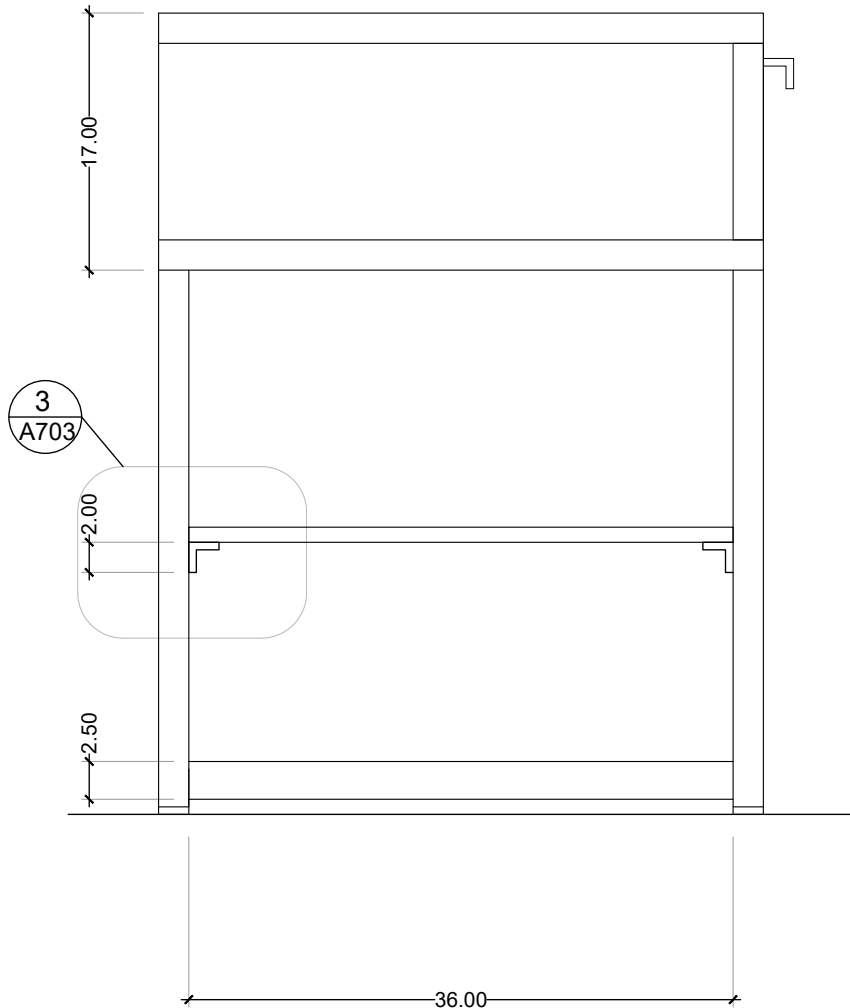
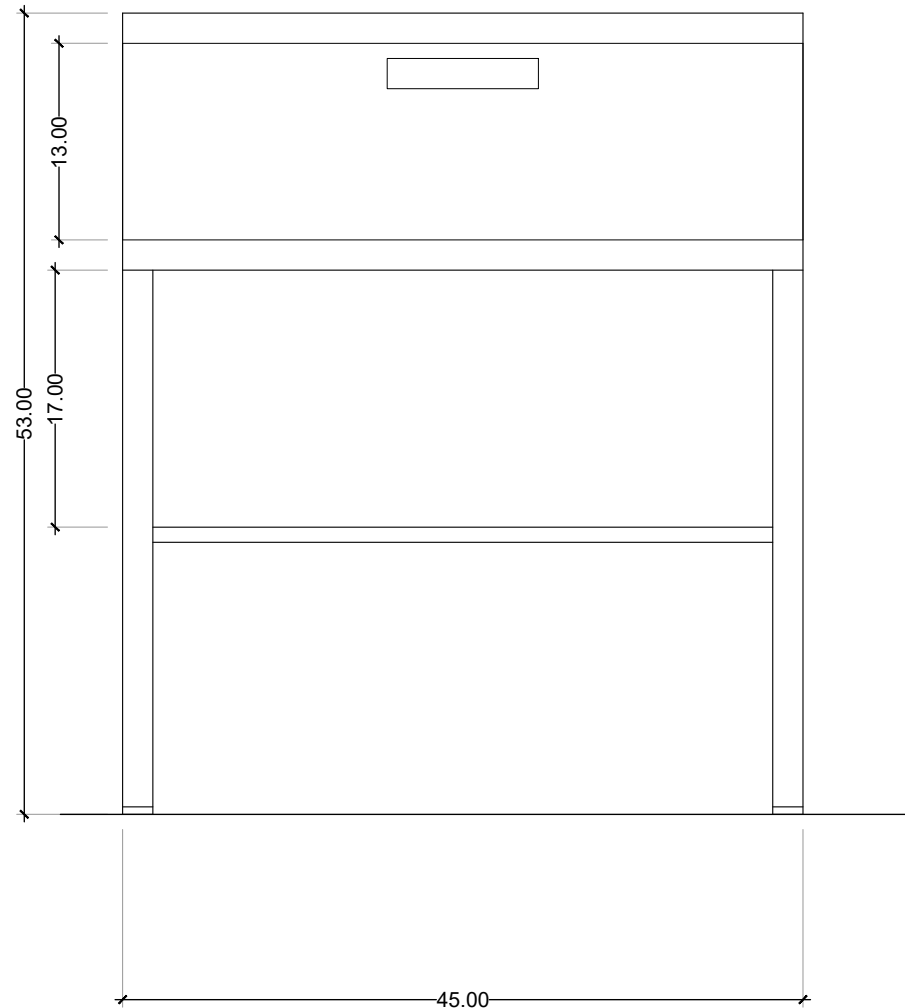


DIRECTORY: C:\USERS\SARA\DOCUMENTS\GITHUB\QIM-D\_1\_CAMERA-TRYSil\_302-360-25.dwg | PLOTTED ON: 24/06/2017 16:44:37 | BY USER: SARA

PIANTE E PROSPETTI  
COMODINO



POLITECNICO DI MILANO  
SCUOLA DEL DESIGN  
C.L. DESIGN DEGLI INTERNI  
PROGETTO:



TRYSIL 302-360-25

CORSO:	
STRUMENTI E METODI DEL PROGETTO	
DOCENTE:	
MARCO FERRARA	
STUDENTI:	
AIROLDI SARA	
OGGETTO:	
PIANTE E PROSPETTI	
NOTE:	
-	
NOME FILE:	
Trysil_302-360-25.dwg	
VERS	DATA
A	2017/05/23
TAVOLA NO.: 01 DI 04	

A701

Technical drawing of the A703 door handle, showing front, side, and top views with dimensions.

**Front View (Top Left):** Shows the handle with two circular mounting holes and textured end caps.

**Side View (Top Right):** Shows the handle's profile with a circular hole on the left and a mounting bracket on the right.

**Top View (Bottom Left):** Shows the handle's top profile with a circular hole on the left and a mounting bracket on the right.

**Front View (Bottom Left):** Shows the handle with a circular callout '1 A703' pointing to the handle body.

**Top View (Bottom Right):** Shows the handle's top profile with a circular callout '2 A703' pointing to the handle body.

**Dimensions:**

- Overall width: 45.00
- Distance from left edge to handle center: 17.50
- Handle width: 10.00
- Distance from handle center to right edge: 17.50
- Overall height: 37.50

**TRYSIL 302-360-25**

A	2017/05/23
TAVOLA NO.:	02 DI 04

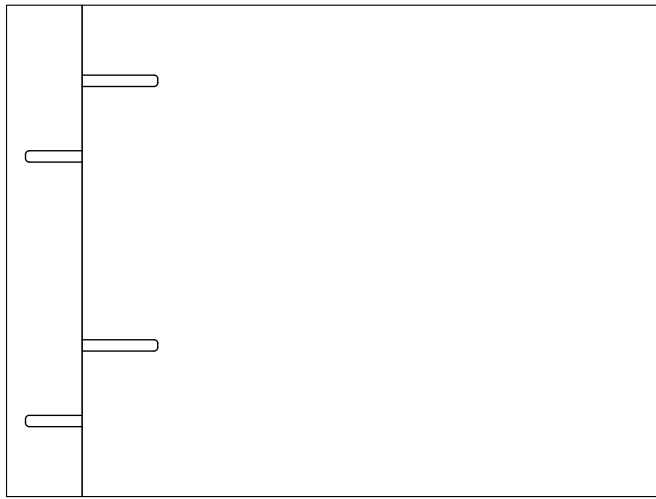
# A702

DATA: 2017/05/23 SCALA: 1:5  
REV: A FORMATO: A2

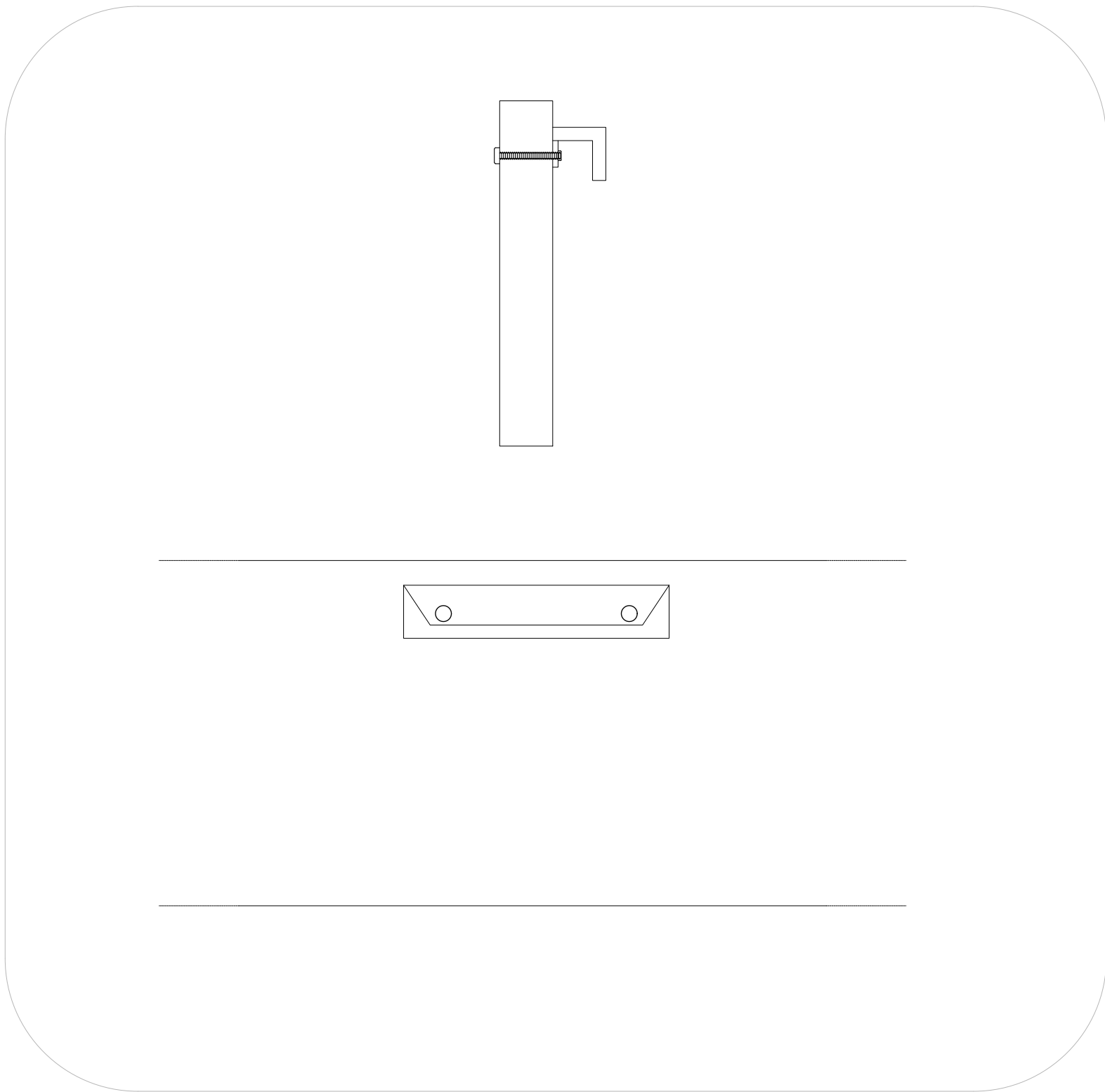
DIRECTORY: C:\USERS\SARA\DOCUMENTS\GITHUB\QIM-D\_1\_CAMERA-TRYsil\_302-360-25.DWG | PLOTTED ON: 24/06/2017 16:44:55 | BY USER: SARA

DETTAGLI

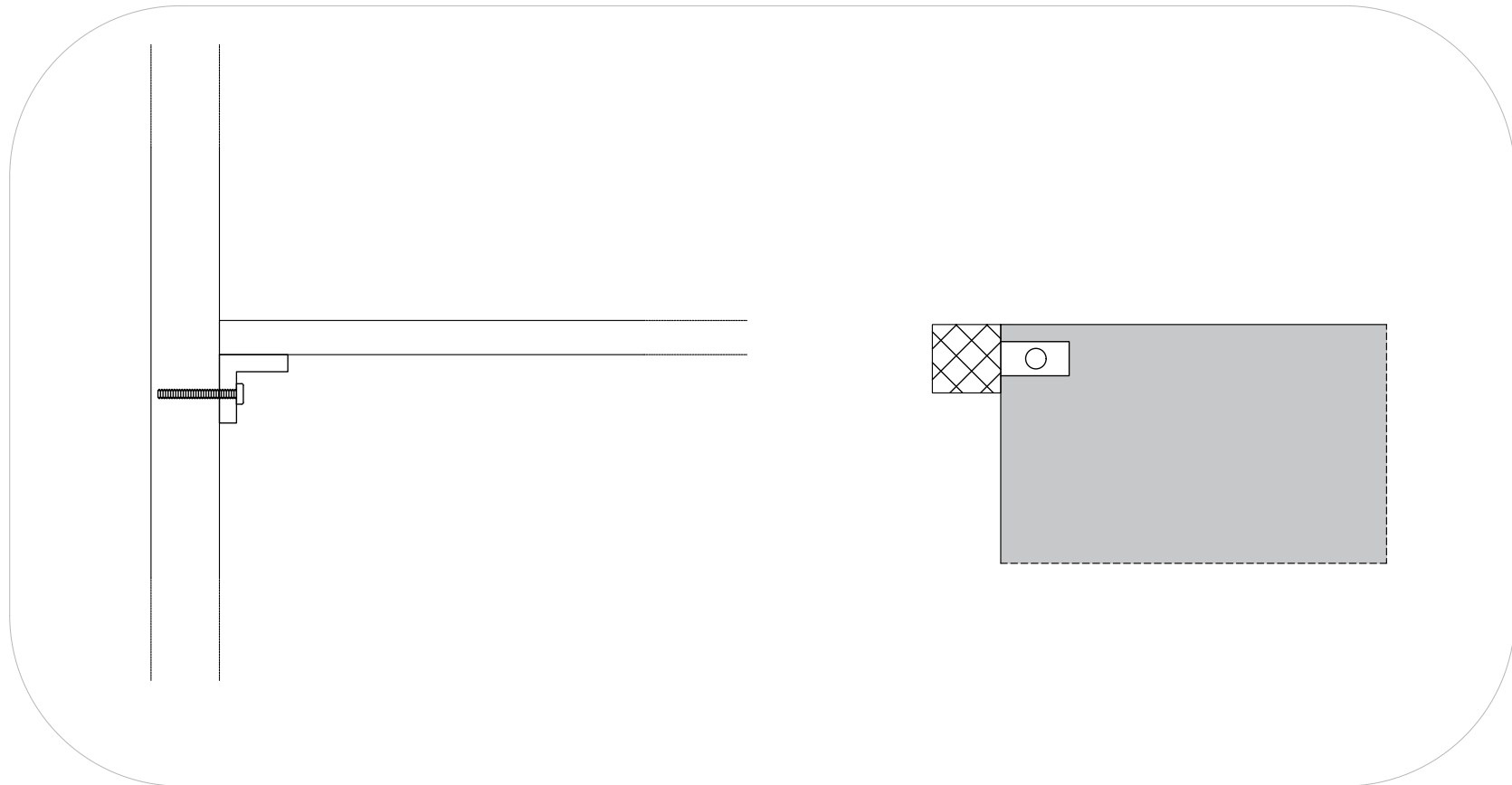
1  
A702



2  
A702



3  
A702



POLITECNICO DI MILANO  
SCUOLA DEL DESIGN  
C.L. DESIGN DEGLI INTERNI  
PROGETTO:



TRYSIL 302-360-25

CORSO:  
STRUMENTI E METODI  
DEL PROGETTO

DOCENTE:  
MARCO FERRARA

STUDENTI:  
AIROLDI SARA

OGGETTO:  
SEZIONI E DETTAGLI

NOTE:  
-

NOME FILE:  
Trysil\_302-360-25.dwg

VERS DATA


A 2017/05/23  
TAVOLA NO.: 03 DI 04

A703


DATA: 2017/05/23 SCALA: 1:2  
REV: A FORMATO: A2

DIRECTORY: C:\USERS\SARA\DOCUMENTS\GITHUB\Q.M.D. 1\_CAMERA-1\TRYSIL\_302-360-25.DWG | PLOTTED ON: 24/06/2017 16:45:04 | BY USER: SARA

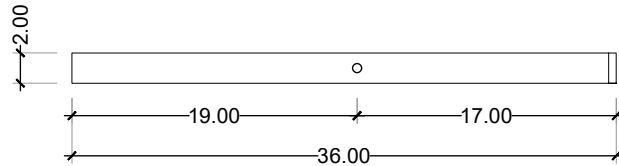
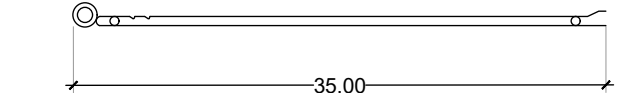
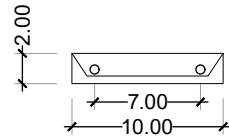
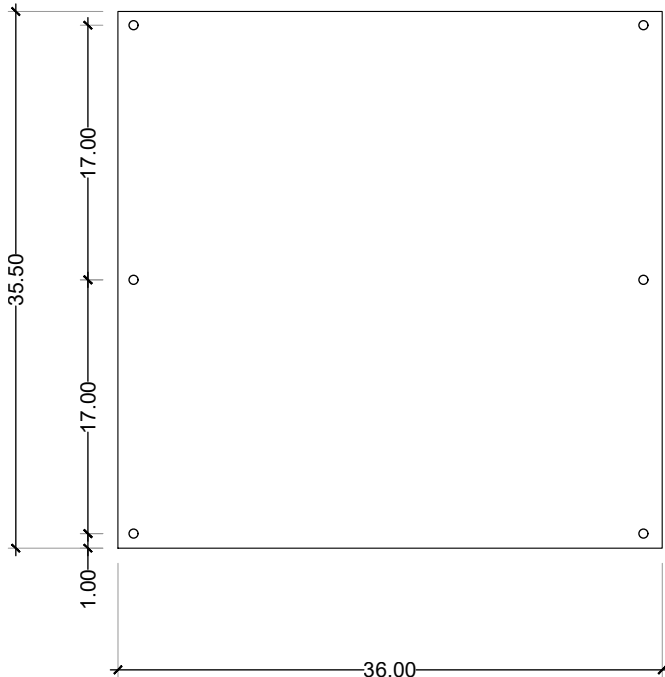
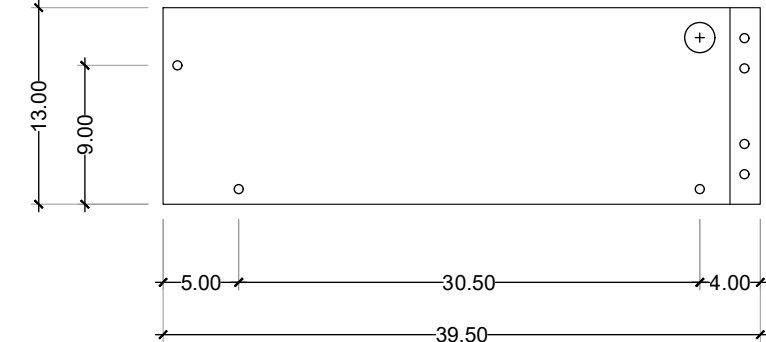
X 1



X 1



X 1



X 1

X 1

X 1

X 1

POLITECNICO DI MILANO  
 SCUOLA DEL DESIGN  
 C.L. DESIGN DEGLI INTERNI  
 PROGETTO:



TRYSIL 302-360-25

CORSO:  
 STRUMENTI E METODI  
 DEL PROGETTO

DOCENTE:  
 MARCO FERRARA

STUDENTI:  
 AIROLDI SARA

OGGETTO:  
 ABACO DEGLI ELEMENTI

NOTE:  
 -

NOME FILE:  
 Trysil\_302-360-25.dwg

VERS: DATA:

A 2017/05/23  
 TAVOLA NO.: 04 DI 04

A704

DATA: 2017/05/23 SCALA: 1:5  
 REV: A FORMATO: A2