



College of Computer Science and Engineering

Department of Software Engineering

CCSW 315 Software Process Models

Academic Year: Spring 2023

final report

-students work-

Name:	ID
Suhaila hawsawi	2111786
Lama Abdulhadi	2111750
sara Alharbi	2110992
dana al-shaikhi	2111960

prepared for: Dr. Muna Altherwi

Sprint 0

1. **about the project**

0.1 **Project description**

Muafar is a financial educational application designed specifically for children. The app aims to teach children about money management and financial literacy in a fun and engaging way. Muafar uses gamification and interactive features to encourage children to learn about money, how to save, budget, and invest wisely.

The application includes a range of features such as saving goals, budget tracking, and saving challenges. The saving goals feature allows children to set a target amount they want to save for and tracks their progress toward achieving their goals. The saving challenges are designed to teach children about financial concepts such as budgeting, and saving, in a fun and interactive way.

The application is designed to be easy to use, with a simple and intuitive interface suitable for children.

1.2 Problem definition

The problem that Muafar seeks to solve is the lack of financial education and literacy among children. In today's society, many children grow up without a basic understanding of financial concepts such as budgeting, saving, and investing. This lack of financial education can lead to poor money management skills, which can have negative consequences in the long run.

Additionally, many parents may not feel equipped to teach their children about financial concepts, as they may not have received adequate financial education themselves. As a result, children may not have access to the knowledge and resources necessary to develop healthy financial habits.

Furthermore, traditional financial education methods such as textbooks and lectures may not be engaging or interesting for children. They may not be able to relate to the material and may quickly lose interest, resulting in a lack of understanding.

1.3 proposed solution

Muafar provides a comprehensive solution to the lack of financial education among children. By using gamification beside an interactive and engaging platform, Muafar can make learning about financial concepts fun and accessible for children, while also providing parents with the tools they need to support their child's financial education.

1.4 scope

the scope of Muafar is to provide children with a comprehensive financial education platform that is engaging, accessible, and effective. The application aims to empower children with the

knowledge and skills they need to make informed financial decisions and set them on a path toward a successful financial future.

1.5 users

The target users of Muafar are children aged 6-16 years old who are interested in learning about financial concepts.

2. requirements

Prioritized Functional and non-functional requirements:

2.1 Functional requirements	Influencing stakeholders
The system shall enable the user to create an account.	H
The system shall allow the user to View the history of completed goals.	M
The system shall allow the user to Add members to the challenge.	H
The system shall allow the user to view the winner of the challenge when the financial goal is completed.	H
The system should allow users to set saving goals and track their progress toward those goals.	M

2.2 Non-functional requirements	Influencing stakeholders
The system shall provide a login page.	M
The system shall provide a signup page.	M
The system shall provide the main page.	M
The system shall provide the profile page.	M
The system shall provide the challenges page.	M
The system shall provide the goal page.	M
The user interface should be intuitive, user-friendly, and appealing to children.	H
The system must be executed using Java.	L

3. Diagrams

3.1 Use case diagram



3.2 Class Diagram

Sprint 1

1. Requirements

1.1. product backlog

Component Name: Registration

Story Name: Registration

Story Sequence No: 001

Story Short Description: Users shall be able to register.

Story Long Description: Users shall be able to provide their personal information such as name, email, and username. The system shall handle and store the information entered, in the file.

Component Name: Log in and Authentication

Story Name: Log in and Authentication

Story Sequence No: 002

Story Short Description: Users shall be able to authenticate by logging in with their username and password.

Story Long Description: The system shall prevent unauthorized access. The system shall match the

entered username and password with the one stored in the file.

Component Name: Goal

Story Name: Add a new Goal

Story Sequence No: 003

Story Short Description: Users shall be able to add a new Goal.

Story Long Description: The user shall be able to add a new goal by adding the goal name, goal, and goal period, the system shall validate all the user's input and store it in the file.

2. Design and Analysis

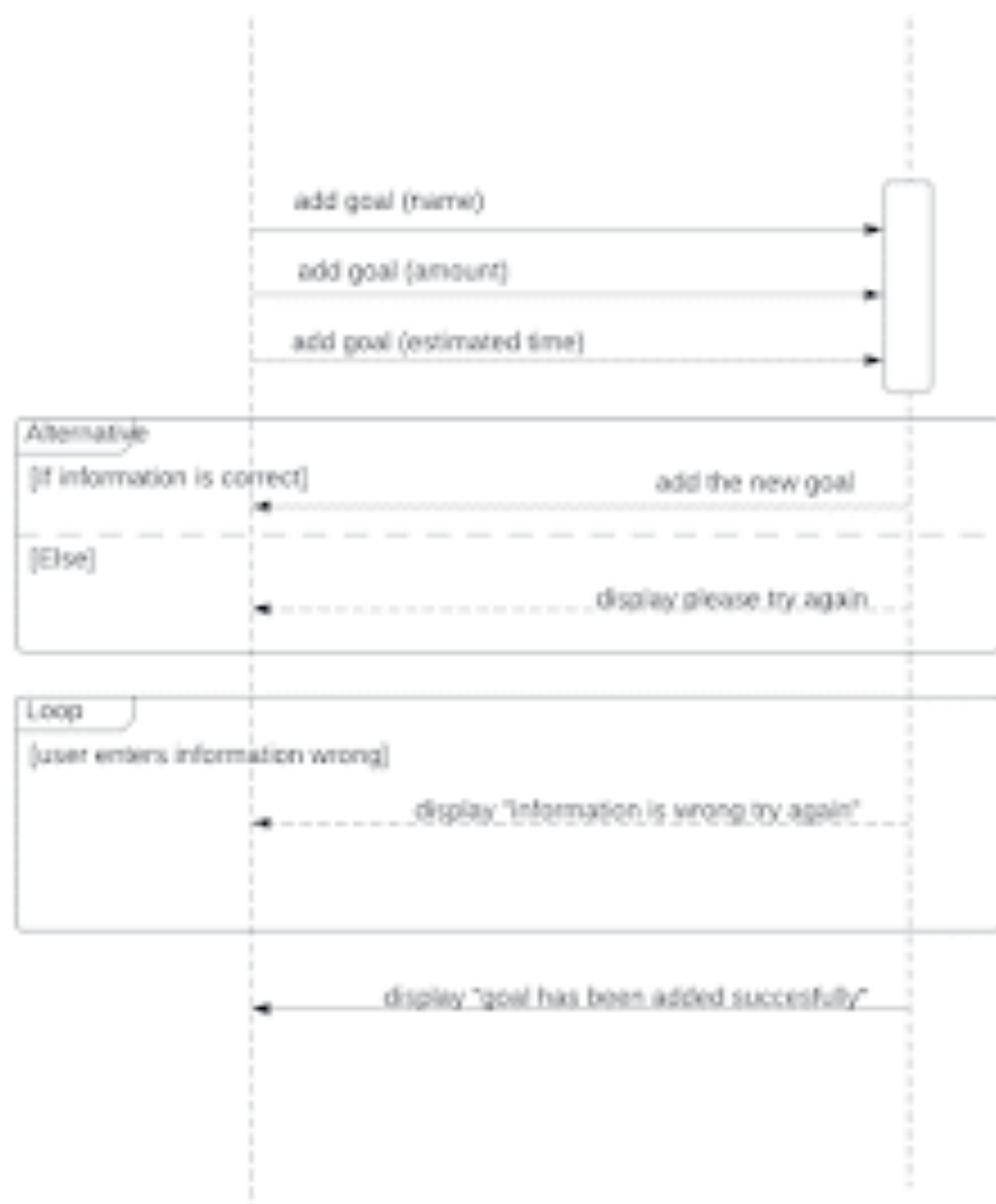
2.1 Activity Diagram for Login





2.2 Sequence for Add Goal





Sprint Meeting

ame: [Muafer Application]
Members: [Dana-Suhaila-Lama-Sara]

Sprint #1 Stand-up Meeting - [19/4/2023]

uration: 2 weeks
aster: Suhaila
: Muna
rammers: Dana-Suhaila-Lama-Sara

ient Name	Story Sequence Number	Use Cases (e.g., functionalities)
ation	001	Users shall be able to register.
nd Authentication	002	Users shall be able to authenticate by logging in with their username and password.
	003	Users shall be able to add a new Goal.

o meeting questions:

at has been completed since the last meeting?
e completed gathering information.
at are you going to be working on next?

What are you going to be working on next?

start gathering our requirements design and analysis and implement our code
you have any issues/impediments?

3. Test Cases

3.1 Sign up

Test Case Id: [Muafer – Signup]

Test Case No.	Test Case Description	Expected Results	Outcome (Pass / Fail / Other (Comments))
TC001	User taps on SIGN UP button on main screen.	User should be taken to the Registration screen.	Pass
TC002	User leaves all fields blank on Registration screen and taps SIGN UP button.	User should be displayed with a message: "fill the blank".	Pass
TC003	User enters First Name and leaves all other fields blank on the Registration screen and taps SIGN UP button.	User should be displayed with a message: "fill the blank".	Pass
TC004	User enters First Name and Last Name and leaves all other fields blank and taps SIGN UP button.	User should be displayed with a message: "fill the blank".	Pass
TC005	User enters First Name, Last Name, Email and leaves Password field blank	User should be displayed with a message "fill the blank".	Pass

	and taps SIGN UP button.		
TC008	User enters information in all required fields and taps SIGN UP button.	User should be displayed with a message "Sign up successful." And user should be taken to the Login screen.	Pass

3.2 Login

Test Case Id: [Muafer – Login]

Test Case No.	Test Case Description	Expected Results	Outcome (Pass/Fail/Other (Comments))
TC001	User leaves all fields blank on Login screen.	User should be displayed with a message "Please fill in both fields".	Pass
TC002	User enters an invalid username.	User should be displayed with a message "User not found".	Pass
TC003	User enters a valid username and leaves password blank.	User should be displayed with a message: "Please fill in both fields.".	Pass
TC004	User enters valid username and password.	Application should hide the password by masking with **** on the password field.	Pass
TC005	User enters valid username and an invalid password.	User should be displayed with a message "Incorrect username or password"	Pass

		password .	Pass
TC006	User enters a valid username and a valid password.	User should be taken to Home page.	Pass

3.3 View information

Test Case Id: [Muafer – View Information]

Test Case No.	Test Case Description	Expected Results	Outcome (Pass / Fail / Other (Comments))
TC001	User tap on “عرض المعلومات الشخصية” button on personal information screen.	User should be taken to the view information screen.	Pass
TC002	user tries to change their information	user won't be able to edit any of their information	Pass
TC003	user clicks on the arrow	user will be back to the information page	Pass

3.4 Goal

Test Case Id: [Muafer –goal]

Test Case No.	Test Case Description	Expected Results	Outcome
			(Pass / Fail / Other (Comments))
TC001	the user clicks "إضافة" without filling any feilds	the message "please fill in all required feilds" will be displayed	Pass
TC002	the user enters letters in goal or period	the message "goal and period must be integer" will be displayed	Pass
TC003	the user clicks "إضافة" after filling all requierments correctly	the message "goal saved successfully" will be displayed	Pass
TC004	the user clicks on "إلغاء" button	the user will be back in the main page	Pass

4. Github

The screenshot shows the GitHub interface for the repository 'Suhailan20/SM-Project'. The repository is currently empty, with a message stating 'No description, website, or topics provided'. The main content area displays a list of files and folders, including 'SM-project', 'src/main/java', 'src/main/resources', 'src/test/java', 'src/test/resources', 'pom.xml', and 'suhailan20'. Each item has a status indicating whether it has a commit message and the time since the last commit. A blue banner at the bottom of the file list encourages adding a README file to help people understand the project. The right sidebar contains sections for 'About', 'Releases', 'Packages', and 'Languages', all of which are currently empty or show no data.

Suhailan20/SM-Project

Code Issues Pull requests Projects Wiki Security Insights Settings

main branch

Go to file Add file Create

About

No description, website, or topics provided

0 stars

0 watchers

0 forks

Releases

No releases published
[Create a new release](#)

Packages

No packages published
[Publish your first package](#)

Languages

100% Java

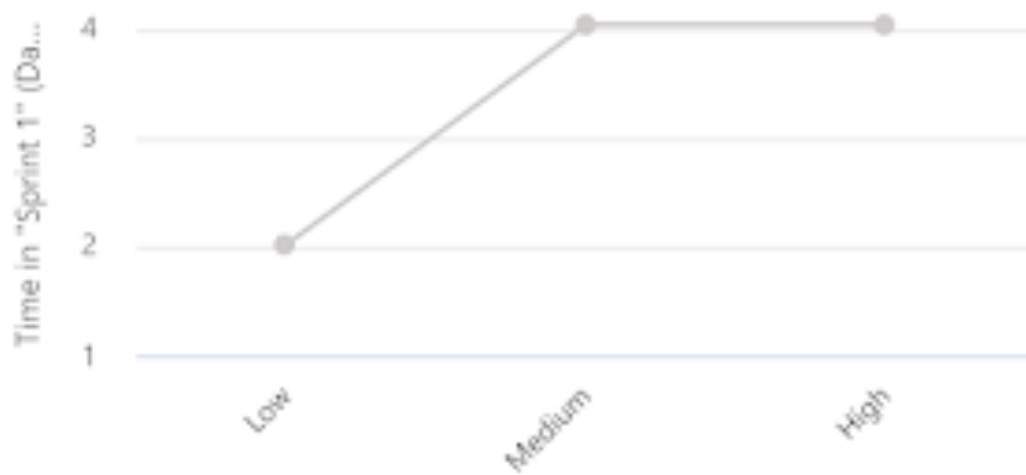
File	Commit message	Time
SM-project	No commit message	4 days ago
src/main/java	typing it down to my files	5 days ago
src/main/resources	No commit message	5 days ago
src/test/java	No commit message	5 days ago
src/test/resources	No commit message	5 days ago
pom.xml	new class	5 days ago
suhailan20	No commit message	5 days ago

Help people interested in this repository understand your project by adding a README.

[Add a README](#)

5. Burndown chart for ASANA

Total time spent in Sprint 1 by Priority



6. Sprint Backlog



7. Task allocation

Task name	Assignee	Due date	Priority	Status	End
ready to do					
in progress					

testing	James Smith	Today	Done	Backlog	
analysis	JFIDWIDW...	Yesterday	Done	Done	
documentation	James Smith	Today	Backlog	In Progress	
Add task...					
Done					
design	James Smith		Backlog	Done	
implementation	James Smith	Yesterday	Done	In Progress	
Add task...					

Sprint 2

1. Requirements

1.1. product backlog

Component Name: Goal

Story Name: Goals History

Story Sequence No: 004

Story Short Description: Users can view all their previous Goals **Story Long Description:** Users shall be able to view all their previous goals and all the details about it goal name, statute, completion percentage, remaining amount, and a button for editing.

Component Name: Goal

Story Name: Edit Goal

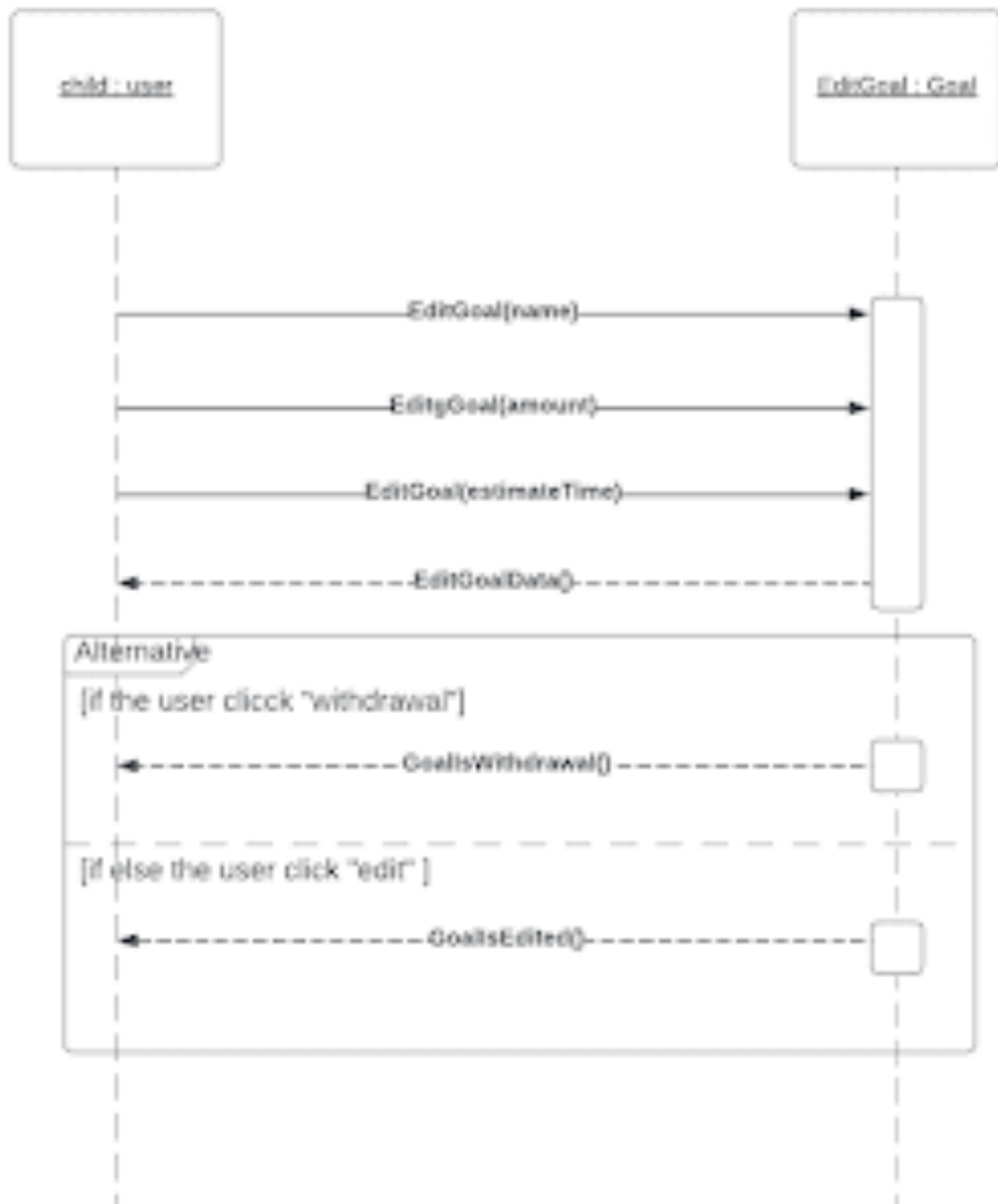
Story Sequence No: 005

Story Short Description: Users shall be able to edit an existing goal and add money

Story Long Description: The user will be able to change the goal name, period, add money, and view other information that can't be edited like percentage and the remaining amount. user will be able to withdraw a goal.

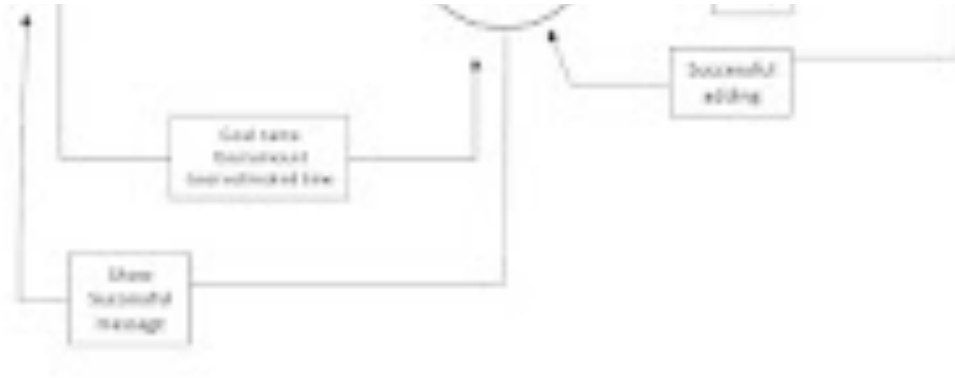
2. Design and Analysis

2.1 Sequence Diagram For Edit Goal



2.2 Data Flow Diagram For History Goal





Sprint Meeting(s)

Name: [Muafer Application]

Members: [Dana-Suhaila-Lama-Sara]

Sprint #2 Stand up Meeting - [15/5/2023]

Duration: 2 weeks

Master: suhaila

Dr.Muna

grammers: Dana, Suhaila, Lama, sara

onent Name	Story Sequence Number	Use Cases (e.g., functionalities)
history	004	the system shall display the goals history
goal	005	the user shall be able to edit the goal

up meeting questions: [SCRUM MASTER NAME or CLIENT NAME should ask the following questions to the pair programmers]:

1. What has been completed since the last meeting?

registration function

1. What are you going to be working on next?

challenge feature

1. Do you have any issues/impediments?

no

3. Test Cases

3.1 Edit goal

Test Case Id: [Muafer – Edit goal]

Test Case No.	Test Case Description	Expected Results	Outcome (Pass / Fail / Other (Comments))
TC001	the user changes "اسم الهدف"	"اسم الهدف" will be updated	Pass
TC002	the user changes "الهدف"	"الهدف" will be updated	Pass
TC003	the user changes "المدة الزمنية"	"المدة الزمنية" will be updated.	Pass
TC004	the user adds an amount in "اضافة المبلغ" but the amount doesn't meet the goal	the amount will be subtracted from "المبلغ المتبقي" and "نسبة الاكمال" will be updated	pass
TC005	the user adds an amount in "اضافة المبلغ" and the amount meets the goal	"الحالة" will change to complete	Pass
TC006	the user tries to change "نسبة الاكمال"	the user won't be able to change it	Pass
TC007	. the user tries to change "المبلغ المتبقي"	the user won't be able to change it	Pass
TC007	the user tries to "تعديل" an ongoing goal	the user will be able to edit	pass
TC008	the user tries to "تعديل" a with a drawled goal	the user won't be able to change it	pass
TC009	the user tries to "تعديل" a complete goal	the user won't be able to change it	pass

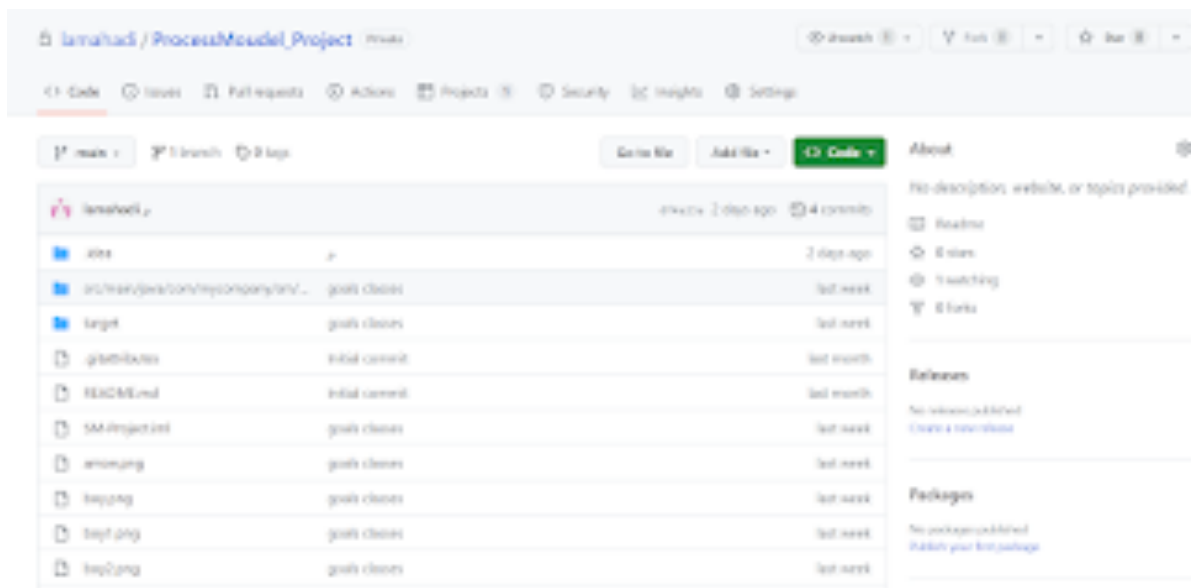
TC0010	the user clicks on “العودة”	the user will be back in “الاهداف” page	pass
--------	-----------------------------	---	------

3.2 History goal

Test Case Id: [Muafer –History goal]

Test Case No.	Test Case Description	Expected Results	Outcome (Pass/Fail/Other (Comments))
TC001	user clicks on “تعديل” while the goal is ongoing	the user will be sent to edit goal	Pass
TC002	user clicks on “تعديل” while the goal is complete	the user won't be able to edit	Pass
TC003	user clicks on “تعديل” while the goal is withdrawal	the user won't be able to edit	Pass
TC004	user clicks on “العودة”	the user will be sent to the main page	Pass

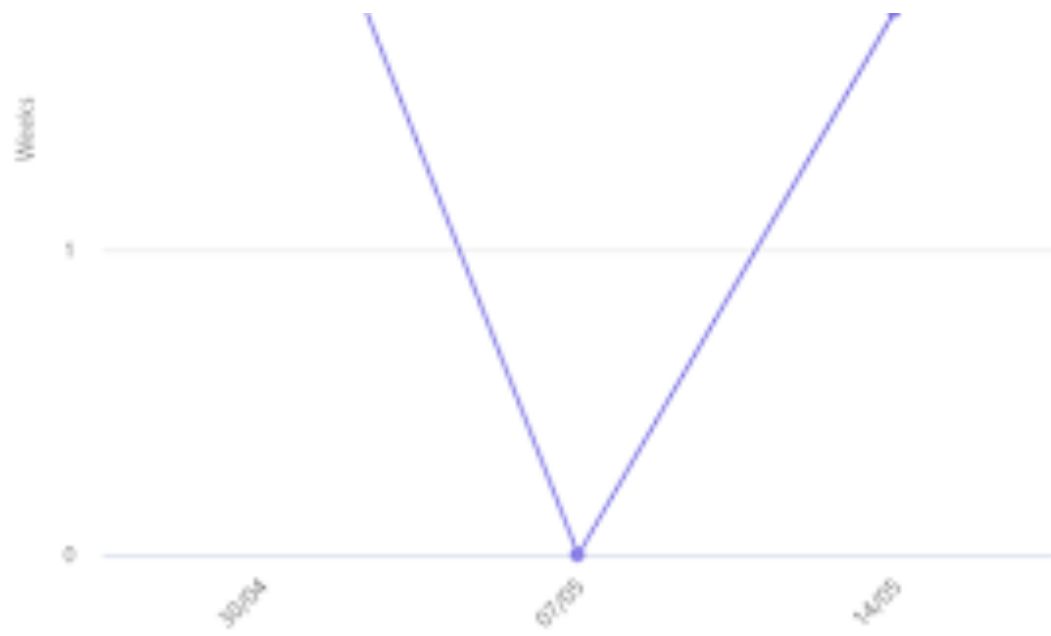
1. Github



2. Burndown chart

Total time to complete by creation date





3. Sprint Backlog

▼ Sprint 2

● requirement	● Subrata Das...	18 May	Medium	Done	
● Design and Analysis	● Lena Zinn	Yesterday	Medium	Done	
● Assignment 2	● 2100000B...	Friday	Low	In Progress	
● testing	● Dana Sarkis ...	Yesterday	High	Done	
● implementation	●	19 May	High	Done	

100% 100%



17:00h 14:30h 16:30h

Last task completed yesterday

Sprint 2



Sprint 1



Sprint 2



+ Add section

● project description

Medium Done

18 May

● Functional requirement & Non-Functional requirement

Medium Done

18 Apr

● use case diagram

Medium Done

18 Apr

● class diagram

Medium Done

18 Apr

● implementation

Medium In Progress

1 May

● design

Medium Done

1 May

● analysis

Low Done

1 May

● testing

Medium In Progress

1 May

● requirement

Medium Done

18 May

● Design and Analysis

Medium Done

Yesterday

● Assignment 2

Low In Progress

Friday

● testing

Medium Done

Yesterday

Sprint 3

1. Requirements

1.1. product backlog

Component Name: New Challenge

Story Name: New Challenge

Story Sequence No: 006

Story Short Description: Users shall be able to start new challenges

Story Long Description: Users shall be able to start a new challenge by entering the challenge name, amount, and 2 challengers. The system shall check if the entered amount is an integer and if the challenger usernames are existing and if they are duplicated

Component Name: Challenge page

Story Name: Challenge page

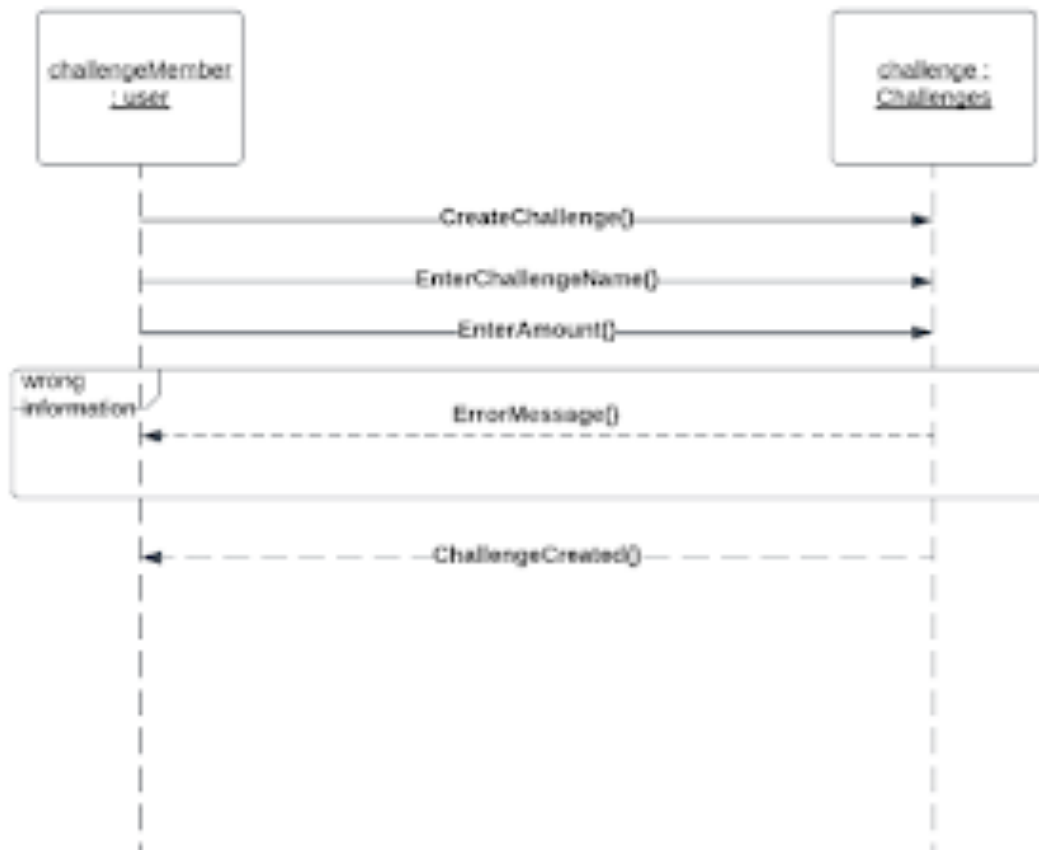
Story Sequence No: 007

Story Short Description: Users shall be able to see details about the challenge.

Story Long Description: users shall be able to see all the challenges as well as the challenge name, amount, and current Ranking. Users will be able to add an amount to the challenge as long as the challenge is still ongoing.

2. Design and Analysis

2.1. Sequence diagram for creating a challenge



2.2. Activity diagram for creating challenge



Sprint Meeting(s)

ame: [Muafer Application]

Members: [Dana-Suhaila-Lama-Sara]

Sprint #3 Stand up Meeting - [22/5/2023]

Duration: 2 weeks

Owner: suhaila

Facilitator: Muna

Participants:

Item Name	Story Sequence Number	Use Cases (e.g., functionalities)
Challenge	006	Users shall be able to start new challenges
Challenge Page	007	Users shall be able to see details about the challenge.

Open meeting questions:

What has been completed since the last meeting?

What is the goal feature?

What are you going to be working on next?

What is the challenge feature?

Do you have any issues/impediments?

Do you have any other questions?

3.Test Cases

3.1 Create challenge

Test Case Id: [Muafer – Create Challenge]

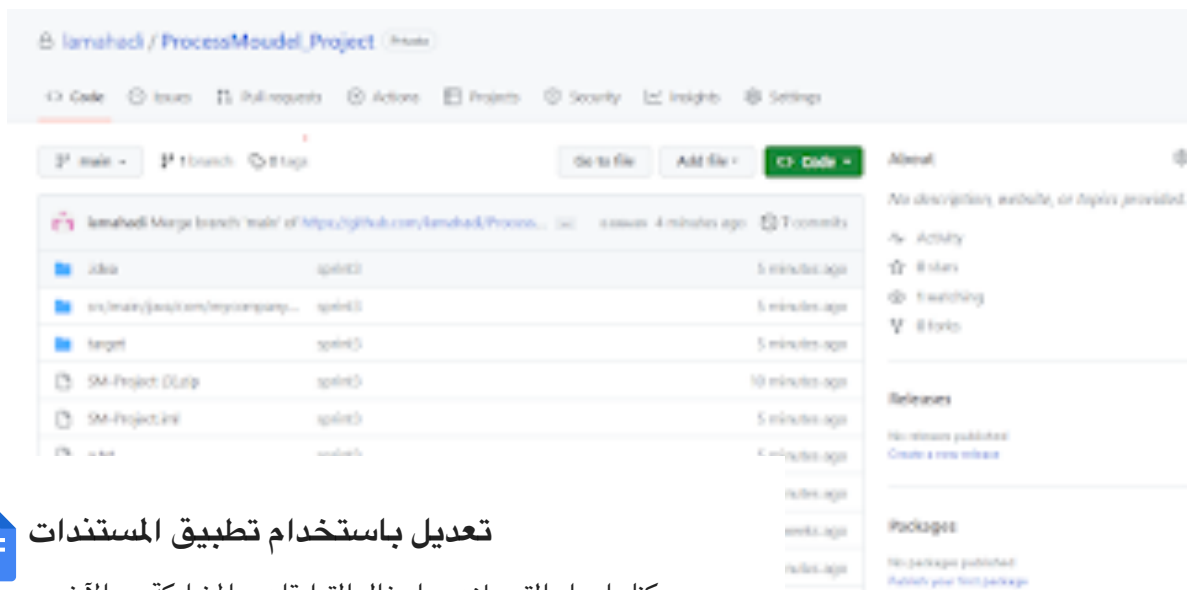
Test Case No.	Test Case Description	Expected Results	Outcome (Pass / Fail / Other (Comments))
TC001	The user tries to write in the text field after the challenge ends	The Message' The challenge is complete' will be displayed	Pass
TC002	The user tries to enter character in the "المبلغ" text field	The Message' Please Enter digits ' will be displayed	Pass
TC003	The user click the "إضافة" button while the text field is empty	The Message' Please Enter digits ' will be displayed	Pass
TC004	The user clicks "العودة" button	the user will be back in the main page	pass
TC005	The user clicks "إضافة" button	User should be taken to iNew challenge screen.	Pass S

3.2 Add challenge

Test Case Id: [Muafer – add Challenge]

Test Case No.	Test Case Description	Expected Results	Outcome
			(Pass / Fail / Other (Comments))
TC001	the user click “ابدأ” button without filling the fields	The message “Please fill in all required fields” will be display	Pass
TC002	the user enter String text in “المبلغ” field	the message “Goal must be integer” will be display	Pass
TC003	the user enters one member as both challengers	the message “Please the challengers must be different” will display	Pass
TC004	the user enters the name of the first challenge member without having an account	the message “challenger 1 not found” will be display	pass
TC005	the user enters the name of the second challenge member without having an account	the message “challenger 2 not found” will be display	Pass
TC006	the users clicks “الغاء” button	the user will be taken back to the main page	pass

1. Github



تعديل باستخدام تطبيق المستندات

يمكنك إجراء التعديلات، وإدخال التعليقات، والمشاركة مع الآخرين للتعديل في آنٍ واحد.

لا، شكرًا

الحصول على التطبيق

[oudel_Project.git](https://github.com/lamahedi/ProcessMoudel_Project.git)

2. Burndown chart

Average time to complete by section

5





3. Sprint Backlog

✖ Sprint 3

✔ Testing	Diana Saleh...	Today	High	Done	
✔ Requirements	Iuliana Rares...	10 May	Medium	Done	
✔ Implementation	2110002@ug...	Today	High	Done	
✔ Design and analysis	Iuliana Rares...	10 May	Medium	Done	