

FILTER PANEL

Outlet Location Type

All

Outlet Size

All

Item Type

All

TOTAL SALES

\$1.20M



AVG SALES

\$141



NO OF ITEAMS

8523



AVG RATING

3.9



Total Sales

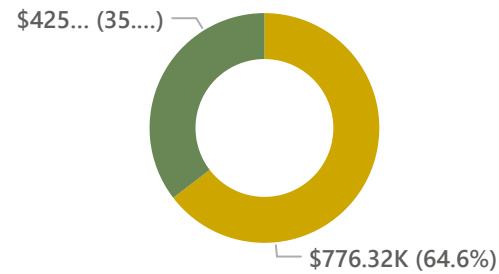
Avg Sales

No.of Iteams

Avg Rating

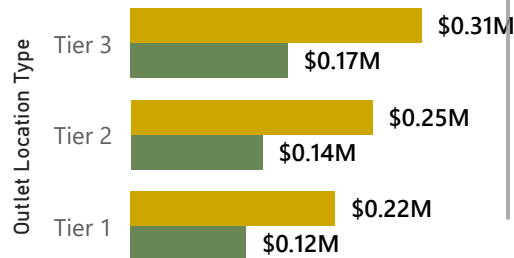
Fat Content

Low Fat Regular

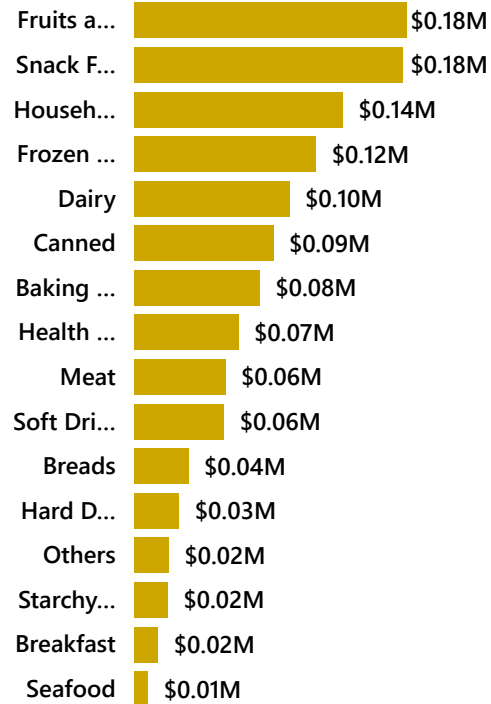


FAT BY OUTLET

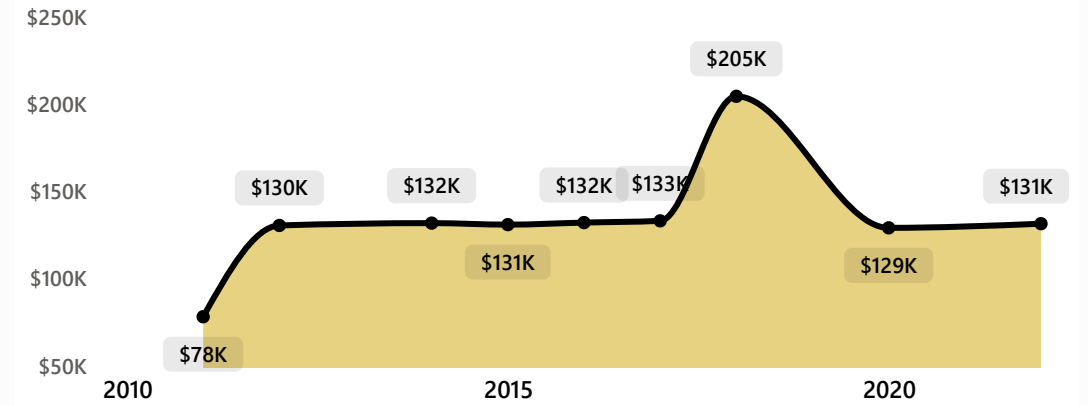
Low Fat Regular



ITEM TYPE

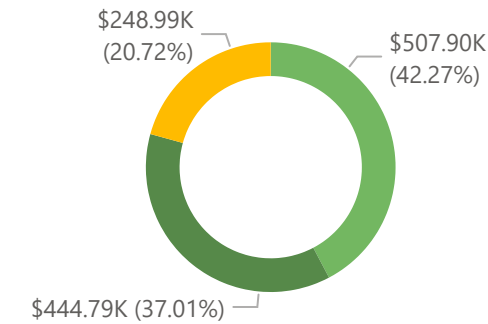


OUTLET ESTABLISHMENT

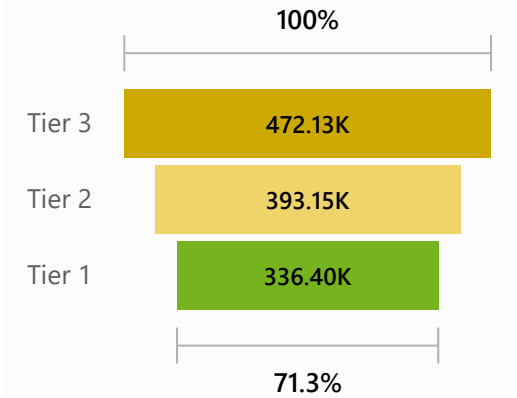


OUTLET SIZE

Medium Small High



OUTLET LOCATION



Outlet Type	Total Sales	No.of Iteams	Avg Sales	Avg Rating	item visibility
Grocery Store	\$1,51,939.15	1083	\$140	4	113.57
Supermarket Type1	\$7,87,549.89	5577	\$141	4	338.65
Supermarket Type2	\$1,31,477.78	928	\$142	4	56.62
Supermarket Type3	\$1,30,714.67	935	\$140	4	54.80