

Analyse des Accidents Corporels Impliquants des Cyclistes de 2005 à 2021

☐ Afficher les données

Choisir une année :

2005

Accidents pour l'année 2005:

	Numero_accident	date	an	mois	jour	heure	departement	cor
0	200,500,000,030	2005-01-13	2,005	janvier	jeudi	1900-01-01 19:45:00	62	62
1	200,500,000,034	2005-01-19	2,005	janvier	mercredi	1900-01-01 10:45:00	62	62
2	200,500,000,078	2005-01-26	2,005	janvier	mercredi	1900-01-01 13:15:00	02	02
3	200,500,000,093	2005-01-03	2,005	janvier	lundi	1900-01-01 13:30:00	02	02
4	200,500,000,170	2005-01-29	2,005	janvier	samedi	1900-01-01 18:30:00	76	76
5	200,500,000,246	2005-01-23	2,005	janvier	dimanche	1900-01-01 18:00:00	35	35
6	200,500,000,260	2005-01-04	2,005	janvier	mardi	1900-01-01 16:45:00	22	22
7	200,500,000,273	2005-01-05	2,005	janvier	mercredi	1900-01-01 17:30:00	29	29
8	200,500,000,282	2005-01-08	2,005	janvier	samedi	1900-01-01 10:30:00	29	29
9	200,500,000,287	2005-01-13	2,005	janvier	jeudi	1900-01-01 15:00:00	29	29

Carte interactive des accidents

Sélectionnez les niveaux de gravité à afficher :

Indemne x

Blessé léger x

Blessé hospitalisé x

Tué x

x v

☒ Afficher la carte des accidents

Etat_gravite

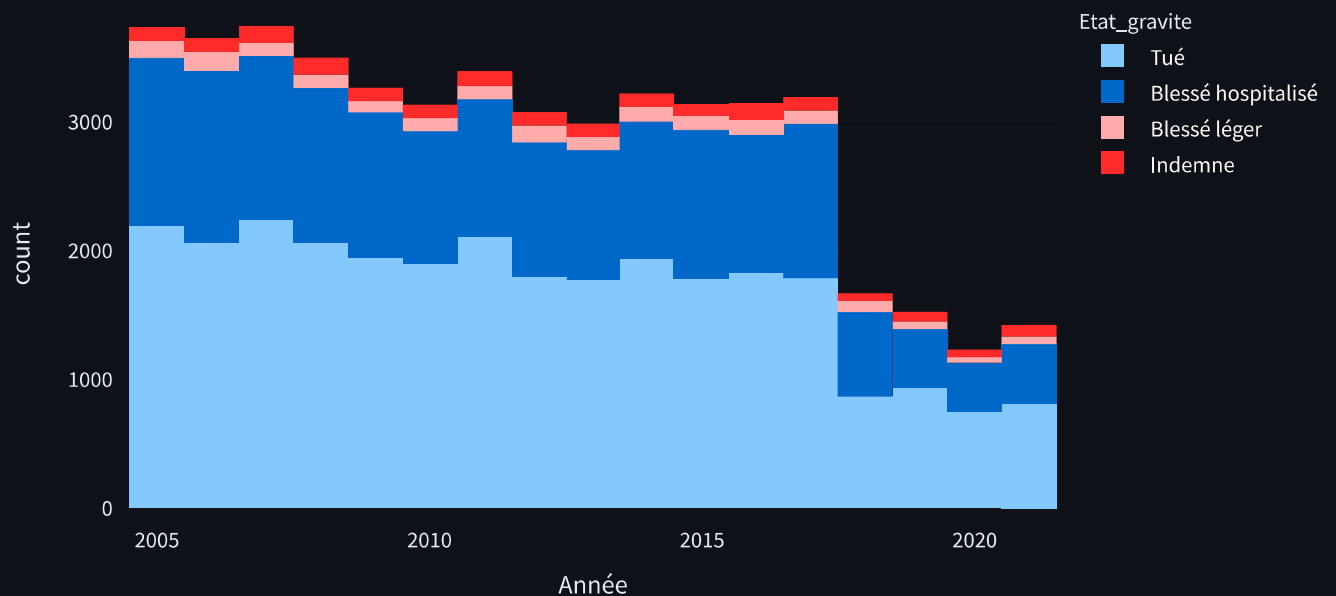
- Tué
- Blessé hospitalisé
- Blessé léger
- Indemne



Histogramme des Accidents par Année

☒ Afficher l'histogramme des accidents par année

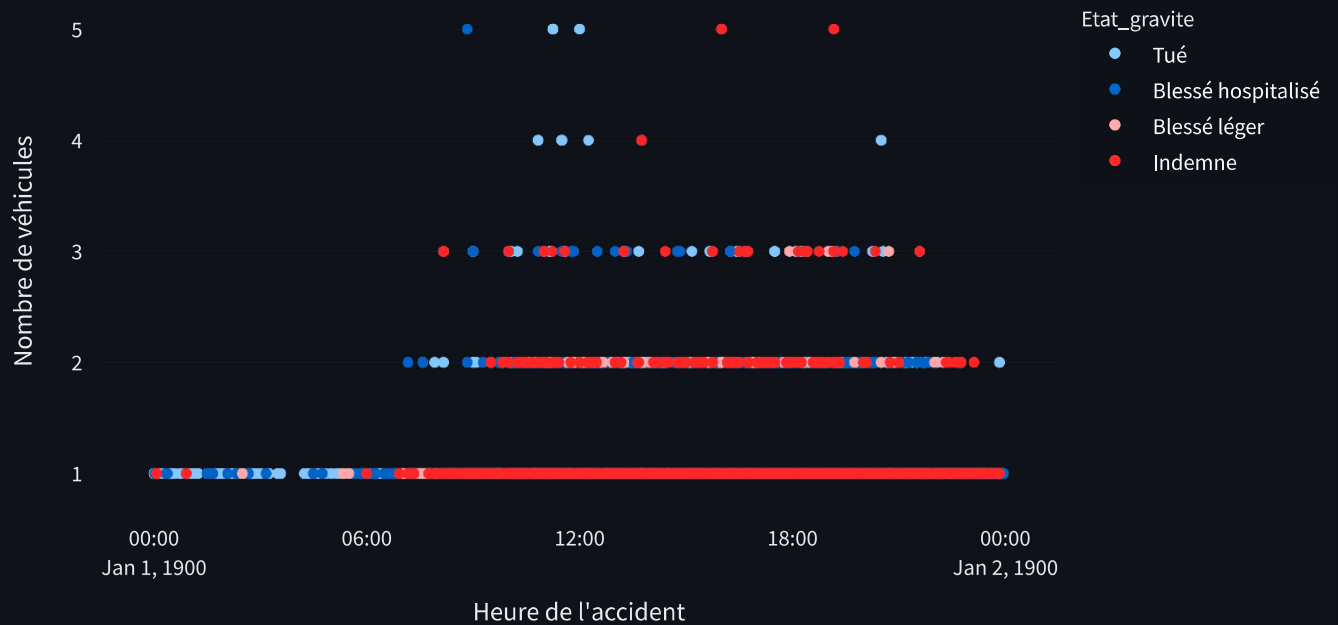
Nombre d'accidents par année selon la gravité



Nuage de Points des Accidents par Heure et Nombre de Véhicules

☒ Afficher le nuage de points des accidents par heure et nombre de véhicules

Nuage de points des accidents selon l'heure et le nombre de véhicules



Histogramme de la Répartition des Accidents par Sexe

☒ Afficher l'histogramme des accidents par sexe

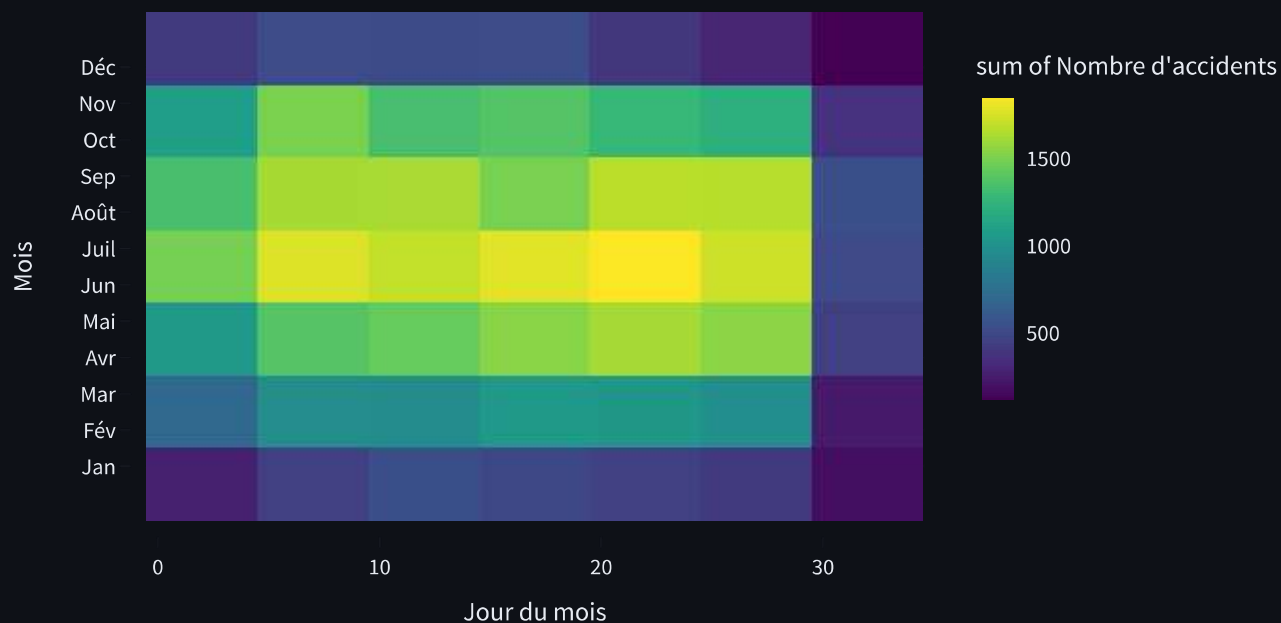
Répartition des accidents par sexe



Calendrier des Accidents par Jour et Mois

☒ Afficher le calendrier des accidents par jour et mois

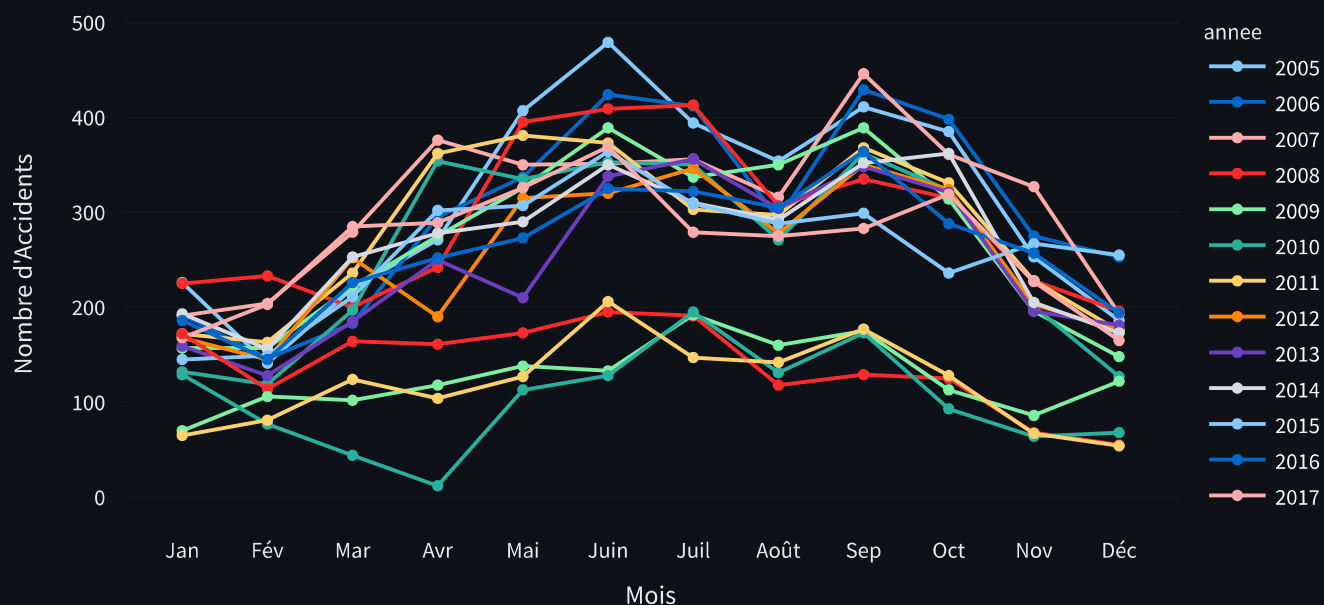
Calendrier des Accidents par Jour et Mois



les Courbes d'Évolution par Mois

☒ Afficher l'évolution du nombre d'accidents par mois

Évolution du Nombre d'Accidents par Mois (2005-2021)



the 1990s, the number of people in the UK who are employed in the public sector has increased by 1.5 million (1990–1999) (Department of Health 2000).

There is a growing emphasis on the importance of the public sector in the provision of health care services, and the need to ensure that the public sector is able to meet the needs of the population. This has led to a number of initiatives aimed at improving the efficiency and effectiveness of the public sector, including the introduction of performance targets and the establishment of public sector bodies. The aim of this paper is to review the literature on the public sector and to discuss the implications for the future of the public sector.

The paper is organized as follows. Section 2 discusses the role of the public sector in the provision of health care services. Section 3 discusses the challenges facing the public sector in the 1990s. Section 4 discusses the initiatives aimed at improving the efficiency and effectiveness of the public sector. Section 5 discusses the implications for the future of the public sector. Section 6 discusses the conclusions of the paper.

The role of the public sector in the provision of health care services is a complex one. The public sector is responsible for a wide range of services, including the provision of primary care, secondary care, and tertiary care. The public sector is also responsible for the regulation of the health care system and for the provision of health care services to the most vulnerable members of the population.

The challenges facing the public sector in the 1990s are many and varied. These include the need to improve the efficiency and effectiveness of the public sector, the need to ensure that the public sector is able to meet the needs of the population, and the need to ensure that the public sector is able to provide high quality health care services.

The initiatives aimed at improving the efficiency and effectiveness of the public sector are many and varied. These include the introduction of performance targets, the establishment of public sector bodies, and the implementation of a number of other measures aimed at improving the efficiency and effectiveness of the public sector.

The implications for the future of the public sector are many and varied. These include the need to ensure that the public sector is able to meet the needs of the population, the need to ensure that the public sector is able to provide high quality health care services, and the need to ensure that the public sector is able to improve the efficiency and effectiveness of the public sector.

The conclusions of the paper are that the public sector is a complex and challenging one. The public sector is responsible for a wide range of services, and the public sector is facing many challenges in the 1990s. The initiatives aimed at improving the efficiency and effectiveness of the public sector are many and varied, and the implications for the future of the public sector are many and varied.

The paper is organized as follows. Section 2 discusses the role of the public sector in the provision of health care services. Section 3 discusses the challenges facing the public sector in the 1990s. Section 4 discusses the initiatives aimed at improving the efficiency and effectiveness of the public sector. Section 5 discusses the implications for the future of the public sector. Section 6 discusses the conclusions of the paper.