

Welcome to (name of app)

This is the login page.

This page includes:

- login for the manager
- login for the worker



← logo (not official logo)

Employee ID#:

Manager Login

Employee Login

The managers will need to type their employee ID number, then press the "Sign in (Manager) "

The workers will need to type their employee ID#, then press the "Sign in (Worker)"

This is the manager's menu page after the manager logs into their account.

This page consist of the following:

- Create New Task
- Add Employee
- Clock In
- Click Out
- Logout

****Only the manager has access to these features.**

Manager Menu:

Task Menu

← After the manager press the Task Menu button, it takes the manager to a page that allows the manager to add new task

Employee Menu

→ Takes the manager to a page that allows the manager to add new Employees

Clock In

← The Clock in button allows the manger to clock in
After clicking this button it will display the time the manager clocked in

Clock Out

→ Let the manager Clock Out
After clicking this button, it will display the time the manager clocked out.

Logout

← Logs the manager off from the application

The back button
allows the user to go
back to the manager
menu

Back

New Task


The manager can input the name of
the task that he or she wants to
create.

Task Name:

The task are assigned by points
depending on the difficulty

Difficulty :

3



The difficulty of the task can be assign
here.

Submit

Cancel

The submit button adds
and saves the new task

Cancel the task that is being made

After clicking the "Add employee" button, it takes the manager to this page. This page displays the workers and assigned points

Employees List

1. Sarah	4 pts
2. Wesley	4 pts
3. Heath	4 pts
4.Almamy	4 pts
5. Alex	4 pts

This is a list of the workers and points that are assigned to them

This button takes you back to the manager menu

Main menu


Add Employee

This button takes the manager to a page to add a new employee

New Employee

This page allows the user to add a profile picture, the employee's name, and ID number. The user can save and create a new employee by clicking the submit button. The new employee will then be displayed in the employee list.

Profile picture for
the new employee



The manager adds the Employee's
name and ID number

Employee Name

Employee ID #


Submit

Cancel

By clicking the Submit
button, it saves and adds
new employee

Cancels and takes the
user to the manager
menu

Back button takes the manager back to the manager menu



Employee's Profile

Profile picture



The name and the student ID number is displayed



Name: Sarah

Student ID#: 12345679

The remove button removes the employee from the employee list



This is an example of an employee's profile.
The employee profile consists of the following:

- Profile picture
- Employee's name
- Employee's ID number

**** The manager has the option to remove an employee**

This page is only displayed to employees.

They have four menu options:

-View Task

-Clock In

-Clock Out

-Logout

Employee Menu

The employee can view
their task by clicking the
View Task button



View Task

Clocks out the employee.
Clock out time will be
displayed for the
employee's record



Clock Out

Logout



Clocks in the employee.
The clock in time will be displayed
for the employee's record.



Clock In

Logs the employee out of the app.

This page displays the list of task that an employees has during the shift. It displays the name and the level of difficulty by points. At the end of the shift, the employee will need the manager's signature to verify the completion of all the tasks.

Back

Back button takes the employee back to the employee menu

Task List

Displays the name of the task so the employee knows what they have to do during the shift.

Task name	Points	Completion
Sweep floors	3 pts	complete
Prep	5 pts	*not completed
Wipe down tables	2 pts	*not completed
Empty trash cans	3 pts	*not completed

This requires the employees to record the completion of the tasks.

The points represents the difficulty of the task.

The manager is required to check off the employee's duties at the end of the shift.

Manager's signature: