
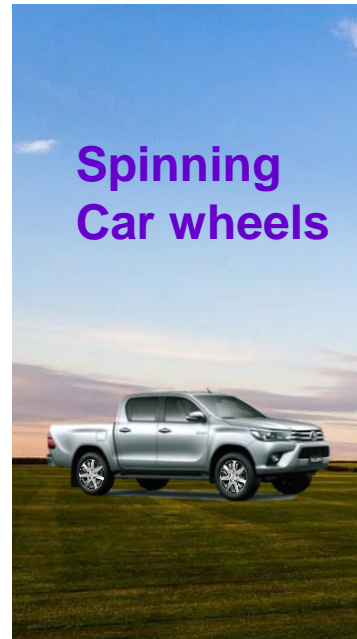


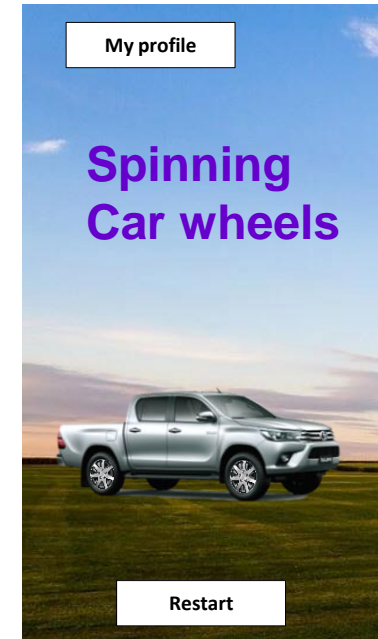
# Title: Vertical Advertise(spinning wheels)



Description	car move in from left and stop in the centre. wheels are spinning during the car moves.
Duration	Car: animation-duration: 2s;
Elements	Car= position:absolute; width: 200px; height:100px; left:13%; top: 57%; Wheel1= position:absolute; width:24px; top:64px; left:57px; transform:rotateY(50deg); Wheel2= position:absolute; width:23px; top:62px; left:152px; transform:rotateY(50deg);
Elements Animation	car {0%{left:-300px; top:55%} 100%{left:13%; top:57%}} wheels {0%{transform:rotate(0deg);} 100%{transform: rotate(-360deg);}}



Description	Spinning car wheels fade in upper side of advertisement.
Duration	1 <sup>st</sup> Text: animation-delay:1.5s; animation-duration:0.4s; 2 <sup>nd</sup> Text: animation-delay:3s; animation-duration:0.4s;
Elements	text= position:absolute; left:20%; top:20%; font-family: 'Franklin Gothic Medium', 'Arial Narrow', Arial, sans-serif; font-size: 36px; opacity:0; Animation-fill-mode:forwards;
Elements Animation	each text line {0%{opacity:0; left: 25%;} 100%{opacity:1; left: 20%;}}



Description	My profile fly on the top and Restart button appear on the bottom.
Duration	Animation-delay: 5s; My profile=animation-duration:4s; Button=animation-duration:0.5s;
Elements	My profile = position:absolute; font-size: 12px; font-family:Arial, Helvetica, sans-serif; color: yellow; text-align: center; opacity:0; animation-iteration-count: infinite; Button = position: absolute; top:92%; left: 50%; width:100px; height: 30px; margin: auto; border-radius: 10%; opacity:0; animation-iteration-count:1; animation-fill-mode: forwards;
Elements Animation	My profile{0%,100% {left:0px; top:0px; opacity:1;} 25% {left:110px; top:40px; } 50% {left:110px; top:0px;} 75% {left:0px; top:40px;}} Button{0%{opacity: 0} 100%{opacity:1}}