

Credit Card Transaction Report

REVENUE

55.3M

TOTAL INTEREST

7.8M

TXN AMOUNT

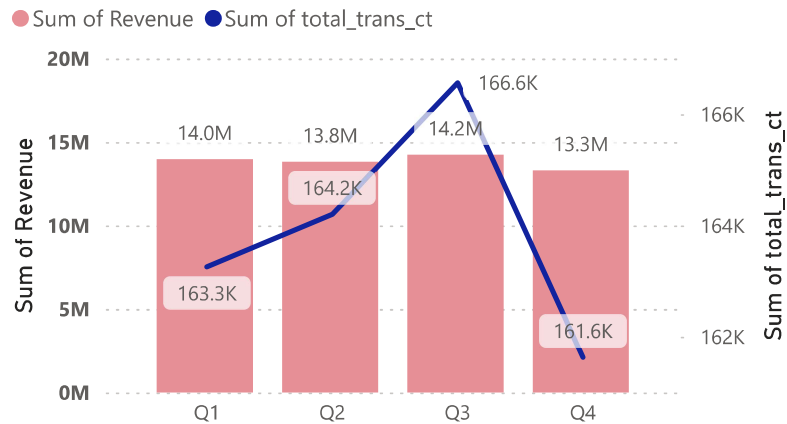
44.5M

TXN COUNT

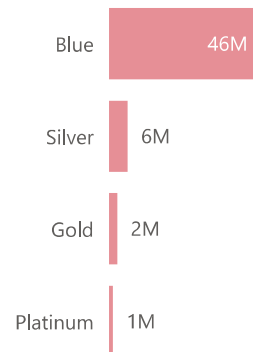
655.7K

card_category	Sum of Revenue	Sum of total_trans_amt	Sum of interest_earned
Blue	46139398	36957875	6,495,888
Silver	5586332	4586746	812,081
Gold	2454072	2024078	373,784
Platinum	1135608	953314	161,629
Total	55315410	44522013	7,843,382

Quarterly Revenue vis-a-vis Transaction Count



Revenue by Card Type



Q4

Q3

Q2

Q1

Silver

Blue

Gold

Platinum

Medium Income Group

Low Income Group

High Income Group

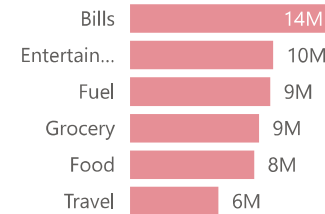
week_start_date

All

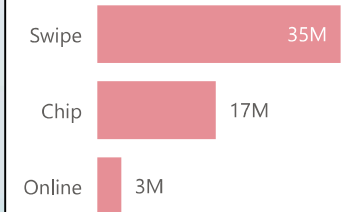
F

M

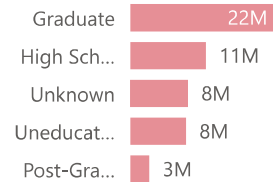
Revenue by Expenditure Type



Revenue by Payment Mode



Revenue by Customer Education



Revenue by Customer Job

