

View/Print Label

1. **Ensure there are no other shipping or tracking labels attached to your package.** Select the Print button on the print dialogue box that appears. Note: If your browser does not support this function, select Print from the File menu to print the label.
2. **Fold the printed label at the solid line below.** Place the label in a UPS Shipping Pouch. If you do not have a pouch, affix the folded label using clear plastic shipping tape over the entire label.
3. **GETTING YOUR SHIPMENT TO UPS**

Customers with a scheduled Pickup
 - Your driver will pickup your shipment(s) as usual.

Customers without a scheduled Pickup
 - Schedule a Pickup on ups.com to have a UPS driver pickup all of your packages.
 - Take your package to any location of The UPS Store®, UPS Access Point(TM) location, UPS Drop Box, UPS Customer Center, Staples® or Authorized Shipping Outlet near you. To find the location nearest you, please visit the 'Locations' Quick link at ups.com.

UPS Access Point™ DATURA HOME 10155 E 29TH DR DENVER CO 80238-3954	UPS Access Point™ IWACU AFRICAN GROCERY 1480 LIMA ST AURORA CO 80010-3568	UPS Access Point™ THE UPS STORE 18601 GREEN VALLEY RANCH BLVD DENVER CO 80249-8371
---	--	--



FOLD HERE

SYSTEM76SALES
7202269269
SYSTEM76, INC.
4240 CARSON ST
DENVER CO 80239

SHIP TO:
6824101574
IMTIYAZ AARESH SHAIK
2100 3RD AVE, APT 1705
SEATTLE WA 98121

5 LBS
DWT: 21,17.5


1 OF 1



WA 981 9-03


UPS GROUND

TRACKING #: 1Z 404 8R1 03 9727 1232



BILLING: P/P

Reference #1: 160387



XOL 23.07.01 NV45 29.0A 07/2023*